

Self-Propelled Telescopic Booms

S[™]-60 X, S[™]-60 XC & S[™]-65

Specifications

Models	S-60 X / S-60) XC	S-65	
Measurements	US	Metric	US	Metric
Working height maximum*	64 ft 4 in	19.79 m	71 ft	21.80 m
Platform height maximum	58 ft 4 in	17.79 m	65 ft	19.80 m
Horizontal reach maximum	50 ft 10 in	15.48 m	56 ft 2 in	17.10 m
Below ground reach	5 ft 7 in	1.70 m	8 ft 11 in	2.72 m
▲ Platform length	3 ft	0.91 m	3 ft	0.91 m
A Platform width	8 ft	2.44 m	8 ft	2.44 m
▲ Height - stowed	8 ft 11 in	2.72 m	8 ft 11 in	2.72 m
Height - stowed Trax	9 ft 1 in	2.77 m	9 ft 1 in	2.77 m
▲ Length - stowed	27 ft 9 in	8.46 m	30 ft 11 in	9.42 m
Length - transport (jib tucked under)			25 ft	7.60 m
▲ Width (with standard tires)	8 ft 2 in	2.49 m	8 ft 2 in	2.49 m
Width - Trax	8 ft 6 in	2.59 m	8 ft 6 in	2.59 m
<u>▲</u> Wheelbase	8 ft 3 in	2.50 m	8 ft 3 in	2.50 m
Ground clearance - center	1 ft 2.5 in	0.37 m	1 ft 2.5 in	0.37 m
- Trax center	1 ft 5 in	0.43 m	1 ft 5 in	0.43 m

Productivity

-					
Lift capacity - X	500 lbs/1000	lbs 227 kg/454 kg	500 lbs	227 kg	
- XC	750 lbs/1250	750 lbs/1250 lbs 340 kg/567 kg			
Platform rotation	160°	160°		160°	
Vertical jib rotation				135°	
Turntable rotation	360° continu	360° continuous		360° continuous	
Turntable tailswing	4 ft	1.22 m	4 ft	1.22 m	
Drive speed - 4WD stowed	3.0 mph	4.8 km/h	3.0 mph	4.8 km/h	
- Trax stowed	2.3 mph	3.7 km/h	2.3 mph	3.7 km/h	
 raised or extended 	0.68 mph	1.1 km/h	0.68 mph	1.1 km/h	
Gradeability - 2WD - stowed**	30%		30%		
- 4WD - stowed**	45%		45%		
Turning radius - inside	7 ft 9 in	2.36 m	7 ft 9 in	2.36 m	
- outside	18 ft 2 in	5.5 m	18 ft 2 in	5.5 m	
- Trax option inside	12 ft	3.66 m	12 ft	3.66 m	
 Trax option outside 	22 ft 3 in	6.8 m	22 ft 3 in	6.8 m	
Controls	12 V DC prop	12 V DC proportional		12 V DC proportional	
Tires - RT Lug	355/55D 625	355/55D 625			

POWER

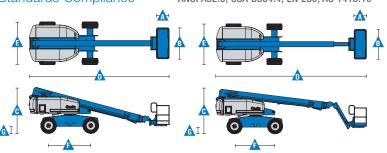
Power source	49 hp (35.79 kW) Deutz diesel T4f D2.9L4				
	48 hp (35.79	48 hp (35.79 kW) Perkins diesel T4f 404F-22			
	74 hp (55 k)	74 hp (55 kW) Deutz turbo diesel T4i D2011L04i			
	60 hp (44.74 kW)Ford gas/LPG MSG425				
Auxiliary power unit	12 V DC	12 V DC		12 V DC	
Hydraulic tank capacity	45 gal	170 L	45 gal	170 L	
Fuel tank capacity - diesel	35 gal	132 L	35 gal	132 L	
- gas	30 gal	113.6 L	30 gal	113.6 L	

Weight***

2WD	20,572 lbs	9,331 kg	22,100 lbs	10,024 kg
4WD	20,740 lbs	9,408 kg	22,270 lbs	10,102 kg
Trax	25,420 lbs	11,530 kg	26,960 lbs	12,229 kg
XC****	21,967 lbs	9,964 kg		

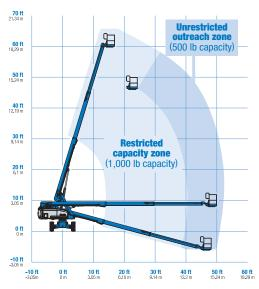
Standards Compliance



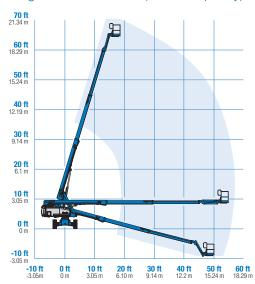


www.genielift.com

Range Of Motion S-60 X



Range Of Motion S-65 (500 lb capacity)



^{*} The metric equivalent of working height adds 2 m to platform height. U.S. adds 6 ft to platform height.

Gradeability applies to driving on slopes, see operator's manual for details regarding slope ratings.
*** Weight will vary depending on slope, see operator's manual for

details regarding slope ratings.
**** S-60 XC not available with track system



Self-Propelled Telescopic Booms

S[™]-60 X, S[™]-60 XC & S[™]-65

Features

Standard Features

Measurements

S-60 X

- 64 ft 4 in (19.79 m) working height
- 50 ft 10 in (15.48 m) horizontal reach
- 500 lbs (227 kg) unrestricted and 1000 lbs (454 kg) restricted lift capacity

- 64 ft 4 in (19.79 m) working height
- 50 ft 10 in (15.48 m) horizontal reach
- 750 lbs (340 kg) unrestricted and 1250 lbs (680 kg) restricted lifting capacity

- 71 ft (21.80 m) working height
- 56 ft 2 in (17.10 m) horizontal reach
- 500 lbs (227 kg) lift capacity

Productivity

- Self-leveling platform
- 160° hydraulic platform rotation
- Proportional joystick controls
- Fuel select switch on platform and ground Axle Options control panels (Gas/LPG models)
- Drive enable
- AC power cord to platform
- Hour meter
- Tilt alarm
- Descent alarm
- 360° continuous turntable rotation
- Positive traction drive
- Two speed wheel motors
- · Telematics ready connector

Power

- 12 V DC auxiliary power
- Anti-restart engine protection
- Auto engine fault shutdown
- Swing out engine tray
- Intake air heater (Deutz engine)

Easily Configured To Meet Your Needs

Platform Options

- Steel 8 ft (2.44 m) (standard)
- Steel 6 ft (1.83 m)
- Steel 8 ft (2.44 m) tri-entry
- Steel 4 ft (1.22 m)

Jib Options

- Non-iib (S-60 only)
- 5 ft (1.52 m) jib boom (S-65 only)

Engine Options

- 48 hp (35.79 kW) Deutz diesel T4f*
- 48 hp (35.79 kW) Perkins diesel T4f*
- 74 hp (55 kW) Deutz turbo diesel T4f*
- 60hp (44.74 kW) Ford gas/LPG

Drive Options

- 2WD
- 4WD (standard)

- Active oscillation (4WD)
- Non-oscillating (2WD)

Tire Options

- Rough terrain air-filled (standard)
- Rough terrain foam-filled
- Rough terrain non-marking (air or foam-filled)
- · High flotation air-filled
- · Sealant treated air-filled
- Trax (track system)

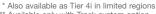
Options & Accessories

Productivity Options

- · Platform swing gate
- Half-mesh platform inserts with swing gate
- Platform top auxiliary rail
- Welder Ready package
- Air line to platform
- Hydraulic oil cooler
- Biodegradable hydraulic oil
- Hostile environment kit
- · Deluxe hostile environment kit
- Aircraft protection package (6 ft platform)
- Thumb rocker steer
- Alarm package
- Panel cradle package
- Lockable platform control box covers
- Second battery
- Tow package
- Work light package
- Operator Protective Structure*****
- Operator Protective Alarm
- Fall Arrest Bar

Power Options

- Engine gauge package***
- AC generator packages (110V/-220V/50Hz, 3000W)
- Cold Weather Packages
- Diesel scrubber/muffler (catalytic muffler)***
- LPG tank 33.5 lbs (15.19 kg) capacity
- Intake air pre-cleaner****



^{**} Available only with Track system option

**** Available only with Ford engine

**** Available only with Tier4i diesel engines

***** Available through aftermarket parts only

Genie United States

6464 185th Ave. NE Redmond, WA 98052

Telephone +1 (425) 881-1800 Toll Free in USA/Canada +1 (800)-536-1800

Fax +1 (425) 883-3475

Distributed By:

Effective Date: January, 2016. Product specifications and prices are subject to change without notice or obligation. The photographs and/or drawings in this document are for illustrative purposes only. Refer to the appropriate Operator's Manual for instructions on the proper use of this equipment. Failure to follow the appropriate Operator's Manual when using our equipment or to otherwise act irresponsibly may result in serious injury or death. The only warranty applicable to our equipment is the standard written warranty applicable to the particular product and sale and we make no other make no other warranty, express or implied. Products and services listed may be trademarks, service marks or trade names of Terex Corporation and/or their subsidiaries in the USA and many other countries. Terex, Genie and AWP are registered trademarks of Terex Corporation or its subsidiaries. © 2016 Terex Corporation.

www.genielift.com S60 0210A. Part No. 127275