

Amarr® Residential Garage Doors

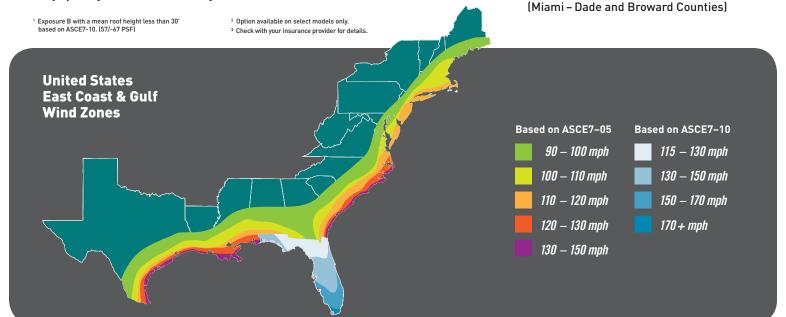
www.amarr.com



AMARR HURRICANE RATED GARAGE DOORS

When installed according to our instructions and local building codes, Amarr hurricane rated garage doors:

- Withstand rapid cyclic pressure and static load forces up to 245 mph.¹
- Resist large missile impact at 50' per second (35 mph).2
- May qualify for discounts on your homeowner's insurance.3



Wind load engineering up close.

Amarr wind load approved garage doors use a variety of reinforcement materials, including Struts and R-Trusses which are engineered to meet specific building code requirements.

Impact garage doors.

Select Amarr wind load approved garage doors are large missile impact tested using a 9.5 lb 2x4 board flying at 50' per second (35 mph).

Impact glass.

Available in short and long panel windows on select Amarr garage doors; impact glass may shatter, but remains intact despite the force.

Understanding the requirements for your neighborhood.

Local government regulations for wind load requirements can vary from one location to another due to door size, the door's location on the structure, and localized wind zones, among other factors. The homeowner is responsible to make sure their garage door meets local building codes.



Meet or exceed these building codes:

• Florida Building Code (FBC)

International Code Council (ICC)
 Texas Department of Insurance (TDI)

• High-Velocity Hurricane Zone (HVHZ)

Strut 2" or 3"

R-Truss 3-5/8", 4-1/2", 5"



Impact Door Testing



Impact Glass



CONSTRUCTION

STEEL 1000

Single-Layer: Steel

Amarr Classica, Hillcrest, Oak Summit, Heritage, Lincoln & Stratford

- Heavy-duty Exterior Steel
- Durable, Reliable, Low Maintenance



2000

Double-Layer: Steel + Insulation

Amarr Classica, Hillcrest, Oak Summit, Heritage, Lincoln & Stratford

- · Heavy-duty Exterior Steel
- Durable, Reliable, Low Maintenance
- Environmentally Safe Polystyrene Thermal Insulation with Vinyl Backing
- Energy Efficient
- Quiet Operation




3000

Triple-Layer: Steel + Insulation + Steel

Amarr Classica, Hillcrest, Oak Summit, Olympus, Designer's Choice, Heritage, Lincoln & Stratford

- · Heavy-duty Exterior and Interior Steel
- Durable, Reliable, Low Maintenance
- Environmentally Safe Polystyrene or Polyurethane Thermal Insulation
- Superior Energy Efficiency
- Extra Quiet Operation









* For True White Bead Board only.
** For all panels and colors except True White Bead Board.

† For True White Short Panel only.

† For all panels and colors except True White Short Panel.

4000

Four-Layer: Overlay + Steel + Insulation + Steel

Amarr Carriage Court

- Heavy-duty Exterior and Interior Steel
- Durable, Reliable, Low Maintenance
- Environmentally Safe Polystyrene Thermal Insulation
- Energy Efficient
- Extra Quite Operation











WOOD

Wood + Insulation + Wood

Amarr by Design

- Custom, Handcrafted Carriage House Designs
- Multiple Wood Options
- · Paint or Stain Grade Wood
- Environmentally Safe Polystyrene Thermal Insulation
- Energy Efficient



ALUMINUM

Aluminum + Glass

Amarr Vista

- 2" thick extruded commercial-grade aluminum frame for durability
- · Corrosion resistant aluminum
- ClearView Strut System strengthens door without restricting view



VINYL

Vinyl + Insulation + ABS

Amarr Coastal

- Solid Vinyl Face for Rust and Dent Resistance
- Solid Vinyl Edges to Seal Out Weather
- Machine-Carved V-Grooves for Precise Design Detail
- Environmentally Safe Polystyrene Insulation with laminated ABS thermoplastic backing
- Energy Efficient



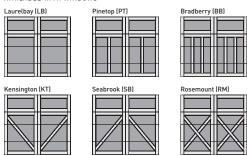


AMARR CARRIAGE COURT

Distinctly defined. The Amarr Carriage Court collection adds increased curb appeal to your home. Built with durable composite overlay trim and insulated steel-backed sections, these garage doors provide energy efficiency, noise reduction and innovative design to your home.

DESIGNS

AVAILABLE WITH WINDOWS



NOT AVAILABLE WITH WINDOWS





















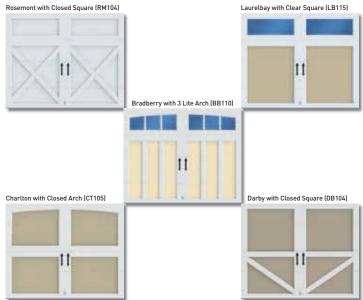
CC4000

Four-Layer: Overlay + Steel + Insulation + Steel



Decorative Windows & Hardware

Optional decorative windows & hardware add character to your door. See page 14 for all window and decorative hardware options.



COLORS

Actual paint colors may vary from samples shown.

Amarr steel doors are pre-painted; for custom colors, exterior latex paint must be used.



True White / White (W1)





Almond / White (A1)





Door, window frames, and overlay can be painted using 100% acrylic exterior latex paint with a Light Reflective Value (LRV) of 8 or higher. Contact paint manufacturer for LRV ratings.

| Exposure B with mean roof height < 30' Doors are available up to 14' tall or a max weight of 635 lbs. | Door Width Up To | Wind Load Approved for Wind Speeds Ranging MPH ¹ /MPH ² (PSF Design Pressures) | Impact Resistant | Gla Avail Standard | |
|--|------------------------|--|---------------------|--------------------------|-----|
| Amarr Carriage Court | 9' | 90 – 130 mph 116 – 168 mph (12.7/-14.9) – (26.4/-31.1) | Yes ³ | Yes ³ | No |
| CC4000 | 16' | 90 – 130 mph 116 – 168 mph (12.1/-13.8) – (25.3/-28.7) | Yes ³ | Yes ³ | No |
| Lifetime Limited Warranty | 18' | 90 – 130 mph 116 – 168 mph (12.0/-13.6) – (25.1/-28.4) | Yes ³ | Yes ³ | No |
| Miami-Dade | | N/A | N/A | N/A | N/A |

¹ Based on ASCE7-05

² Based on ASCE7-10

 $^{^{3}}$ Option available on select models.



AMARR CLASSICA

Looks can be deceiving. From a distance, you see wood. Up close, it's sturdy, durable, low-maintenance steel. Attractive and structurally strong carriage house styles that go up and down like traditional garage doors. Three-section tall designs, instead of four, help deliver a more authentic carriage house look. Deception never looked so good.

DESIGNS *Long Panel Arched Top not available.



CL3000 13.35

Decorative Windows & Hardware

Optional decorative windows & hardware add character to your door. See page 14 for all window and decorative hardware options.

| COLOR | S | A fr | ctual paint colors r om samples show | may vary n. | Amarr steel door colors, exterior la | s are pre-pain atex paint mus | ted; for custom t be used. |
|-----------------------------------|---------------|--------------|---|----------------|---|----------------------------------|-------------------------------|
| True Mhite | llmond Wicker | Tan Sandtone | Terratone | Dark Brown | Golden Oak* | Walnut* *Price up | Mahogany* |
| TWO-TONE PAINT OPTIONS* BASEDOOR | | | | | | | |
| PANEL | TRUE WHITE | ALMOND | WICKER TAN | SANDT | ONE TERRA | TONE DAR | K BROWN |
| TRUE WHITE | | | | | | | |
| ALMOND | | | | | | | |
| WICKER TAN | | | | | | | |
| SANDTONE | | | | | | | |
| TERRATONE | | | | | | | |
| DARK BROWN | | | | | | | _ |
| HUNTER GREE | N | | | | | | |

^{*}Price upcharge applies

GRAY



| Exposure B with mean roof height < 30' Doors are available up to 14' tall | Door Width | Wind Load Approved for Wind Speeds Ranging | Impact Resistant | Glass Available | |
|---|---------------|---|---------------------|--------------------|------------------|
| or a max weight of 635 lbs. | Up To | MPH ¹ /MPH ² (PSF Design Pressures) | | Standard | Impact |
| Amarr Classica | 9' | 90 – 151 ⁴ mph 116 – 195 ⁴ mph (12.8/-15.1) – (35.6/-41.9) | No | Yes | Yes ³ |
| CL3000 | 16' | 90 – 151 ⁴ mph 116 – 194 ⁴ mph (12.2/-13.8) – (33.7/-38.1) | Yes | Yes | Yes ³ |
| Lifetime Limited Warranty | 18' | 90 – 151 ⁴ mph 116 – 194 ⁴ mph (12.2/-13.8) – (33.7/-38.1) | No | Yes | Yes ³ |
| Miami-Dade | | N/A | N/A | N/A | N/A |
| Amarr Classica | 9' | 110 – 180 mph 142 – 232 mph (19.1/-22.6) – (51.1/-60.3) | No | Yes ³ | No |
| CL1000 and CL2000 | 16' | 90 – 175 mph 116 – 225 mph (12.3/-13.9) – (45.9/-52.1) | Yes ³ | Yes ³ | No |
| Lifetime Limited Warranty | 18' | 90 – 160 mph 116 – 205 mph (12.2/-13.8) – (38/-43.0) | Yes ³ | Yes ³ | Yes ³ |
| M: : B . | 9' | 185 mph 235 mph (54.4/-62.0) | Yes | No | No |
| Miami-Dade | | (34.4/-02.0) | | | |
| Miami-Dade | 16' | 169 mph 218 mph (43.4/-49.3) | Yes | No | No |

⁴ 151 mph 194/195 mph available August 2016



AMARR HILLCREST

Value is a beautiful thing. With the Amarr Hillcrest collection you get more than a custom carriage house look. You get exceptional style and durability with conventional hardware at a competitive price.

Bead Board design with Wagon Wheel DecraTrim in True White with Blue Ridge decorative handles and hinges



Long Bead Board with Stockton DecraTrim (LPBB20) Bead Board with Cascade DecraTrim (BB23) ----maria Minara Raised with Waterford DecrTrim (RS25) Recessed with Thames DecraTrim (RE30)

DESIGNS



Long Bead Board



HI1000 Single-Layer: Steel

HI2000 Double-Layer: Steel + Insulation

H13000 Triple-Layer: Steel + Insulation + Steel

H13000 9.05

Decorative Windows & Hardware

 ${\it Choose \ DecraTrim \ window \ inserts \ to \ coordinate \ with \ your \ home's \ design \ along \ with}$ optional decorative hardware.

See page 14 for all window and decorative hardware options.

COLORS

Actual paint colors may vary

Amarr steel doors are pre-painted; for custom























*Price upcharge applies

| Exposure B with mean roof height < 30' Doors are available up to 14' tall | Door Width | Wind Load Approved for Wind Speeds Ranging MPHYMPH2 (PSF Design Pressures) | Impact Resistant | Gla Avail | |
|---|---------------|--|---------------------|-----------------|-----------------|
| or a max weight of 635 lbs. Amarr Hillcrest | 9' | 90 – 155 mph 123 – 200 mph (14.3/-16.9) – (38.0/-45.0) | Yes ³ | LP ³ | LP ³ |
| Hi3000 | 16' | 90 – 155 mph 123 – 200 mph (12.3/-13.9) – (36.4/-41.4) | Yes ³ | LP ³ | LP ³ |
| Lifetime Limited Warranty | 18' | 90 – 155 mph 123 – 200 mph (12.2/-13.8) – (36.1/-40.8) | Yes ³ | LP ³ | LP ³ |
| Miami-Dade | | N/A | N/A | N/A | N/A |
| Amarr Hillcrest | 9' | 90 – 130 mph 116 – 168 mph (12.8/-15.1) – (26.7/-31.6) | No | SP, LP | No |
| HI1000 and HI2000 15-Year Limited Warranty Limited Warranty | 16' | 90 – 130 mph 116 – 168 mph (12.3/-13.9) – (25.6/-29.1) | No | SP, LP | No |
| | 18' | 90 – 130 mph 116 – 168 mph (12.2/-13.8) – (25.4/-28.0) | No | SP | No |
| Miami-Dade | | N/A | N/A | N/A | N/A |

¹ Based on ASCE7-05 ² Based on ASCE7-10 ³ Option available on select models.



AMARR OAK SUMMIT

Self-expression shouldn't cost a fortune. With the Amarr Oak Summit collection, it won't. These durable steel doors offer an attractive carriage house look. Choose from a variety of door colors, decorative hardware, and window accents. Customize your look with our most affordable carriage house door.

Bead Board design in Golden Oak with Blue Ridge decorative handles and hinges





DESIGNS

| Bead Board | | | | | | |
|------------|--|--|--|--|--|--|
| | | | | | | |
| | | | | | | |
| | | | | | | |
| | | | | | | |

Long Bead Board

Raised

051000 052000 051200 052200 Single-Layer: Single-Layer:

Steel + Insulation

053000 053200 Triple-Layer:

Steel + Insulation + Steel

053000 6.48

053200 R-VALUE 9.05

Decorative Windows & Hardware

Give your door a unique carriage house look with a variety of decorative window and hardware options.

See page 14 for all window and decorative hardware options.

COLORS

Actual paint colors may vary
from samples shown.

Amarr steel doors are pre-painted; for custom colors, exterior latex paint must be used.



Golden Oak‡





















*Not available in Amarr Oak Summit OS1200/OS2200/OS3200 [2" 24-ga] †Available in Amarr Oak Summit OS3000 only [1-3/8" 27-ga] ‡Price upcharge applies



(SP) impact windows and panel designs are slightly misaligned by no more than 1.594"; returns and replacements not accepted. To see detailed drawing, contact engineeringdept@amarr.com

WIND LOAD APPROVALS

| Exposure B with mean roof height < 30' Doors are available up to 14' tall or a max weight of 635 lbs. | Door Width Up To | Wind Load Approved for Wind Speeds Ranging MPH ¹ /MPH ² (PSF Design Pressures) | Impact Resistant | Gla Avail Standard | |
|--|------------------------|--|---------------------|--------------------------|-----------------|
| Amarr Oak Summit | 9' | 90 – 155 mph 120 – 200 mph (14.3/-16.9) – (38.0/-45.0) | Yes ³ | LP ³ | LP ³ |
| 1-3/8" 27-ga | 16' | 90 – 155 mph 117 – 200 mph (14.1/-14.1) – (36.4/-41.4) | Yes ³ | LP ³ | LP ³ |
| OS3200 2" 24-ga Lifetime Limited Warranty | 18' | 90 – 155 mph 116 – 200 mph (12.2/-13.8) – (37.0/-40.6) | Yes ³ | LP ³ | LP ³ |
| Amarr Oak Summit | 9' | 189 mph 245 mph (57.0/-67.5) | Yes | Yes | LP |
| 053200 2" 24-ga | 16' | 175 mph <mark>224 mph</mark> (48.0/-52.0) | Yes | Yes | LP ³ |
| Miami-Dade | 18' | 165 mph 212 mph (42.0/-46.0) | Yes | Yes | LP |
| Amarr Oak Summit 0S1000 and 0S2000 | 9' | 90 – 169 mph 123 – 214 mph (14.3/-16.9) – (45.3/-51.2) | Yes ³ | LP ³ | SP ³ |
| 2" 25-ga | 16' | 90 – 156 ⁴ mph 116 – 202 mph (12.3/-13.9) – (38.0/-42.0) | Yes ³ | LP ³ | SP ³ |
| OS1200 and OS2200 2" 24-ga | 18' | 90 – 155 mph 116 – 200 mph (12.2/-13.8) – (37.0/-40.6) | Yes ³ | LP ³ | SP ³ |
| Amarr Oak Summit | 9' | 169 – 189 mph 214 – 244 mph (45.3/-51.2) – (57.0/-67.0) | Yes | No | SP ³ |
| OS1200 and OS2200 2" 24-ga | 16' | 156 – 185 mph 202 – 239 mph (38.0/-42.0) – (51.9/-58.9) | Yes | No | SP ³ |
| Miami-Dade | 18' | 165 – 185 mph 212 – 232 mph (42.0/-46.0) – (48.6/-55.0) | Yes | No | SP ³ |

¹ Based on ASCE7-05 ² Based on ASCE7-10 ³ Option available on select models ⁴ 156 mph has Miami-Dade NOA





AMARR DESIGNER'S CHOICE

Energy efficiency makes the Amarr Designer's Choice a popular choice for garage doors. With a high R-value of 19.40⁺, this door gives you the ultimate in energy efficiency and quiet operation.

Bead Board design in True White with Blue Ridge handles and hinges



DESIGNS









DC3200

Triple-Layer: Steel + Insulation + Steel 19.40[†]

[†]For True White Bead Board only. 13.35 R-value for all other panels and colors.

Decorative Hardware

Choose decorative hardware to best coordinate with your home. See page 14 for hardware options.

COLORS

Actual paint colors may vary

Amarr steel doors are pre-painted; for custom

*Price upcharge applies















WIND LOAD APPROVALS

| Exposure B with mean roof height < 30' Doors are available up to 14' tall or a max weight of 635 lbs. | Door Width Up To | Wind Load Approved for Wind Speeds Ranging MPH ¹ /MPH ² (PSF Design Pressures) | Impact Resistant | | ass lable Impact |
|--|------------------------|--|---------------------|-----|------------------------|
| Amarr Designer's Choice DC3200 Lifetime | 9' | 90 – 155 mph 116 – 200 mph (12.8/-15.1) – (38.0/-44.9) | Yes ³ | No | No |
| | 16' | 90 – 155 mph 116 – 200 mph (12.3/-13.9) – (37.0/-41.0) | Yes ³ | No | No |
| | 18' | 90 – 155 mph 116 – 200 mph (12.3/-13.9) – (37.0/-40.6) | Yes ³ | No | No |
| Miami-Dade | | N/A | N/A | N/A | N/A |

Based on ASCE7-05 2 Based on ASCE7-10

AMARR OLYMPUS

Energy efficiency makes Amarr Olympus doors popular models. With a high R-value of 19.40[†], these doors give you the ultimate in energy efficiency and quiet operation.





DESIGNS

| Short Panel | Long Panel |
|-------------|------------|
| | |
| | |
| | |
| | |

OL3200

Triple-Layer: Steel + Insulation + Steel 19.40¹

[†]For True White Short Panel only. 13.35 R-value for all other panels and colors.

COLORS

Actual paint colors may vary

Amarr steel doors are pre-painted; for custom



*Price upcharge applies

| Exposure B with mean roof height < 30' Doors are available up to 14' tall or a max weight of 635 lbs. | Door Width Up To | Wind Load Approved for Wind Speeds Ranging MPH ¹ /MPH ² (PSF Design Pressures) | Impact Resistant | | |
|--|------------------------|--|---------------------|-----|-----|
| Amarr Olympus | 9' | 90 – 155 mph 116 – 200 mph (12.8/-15.1) – (38.0/-44.9) | Yes ³ | No | No |
| OL3200 Lifetime | | 90 – 155 mph 116 – 200 mph (12.3/-13.9) – (37.0/-41.0) | Yes ³ | No | No |
| Limited Warranty | 18' | 90 – 155 mph 116 – 200 mph (12.3/-13.9) – (37.0/-40.6) | Yes ³ | Yes | No |
| Miami-Dade | · | N/A | N/A | N/A | N/A |

¹ Based on ASCE7-05

Option available on select models.

² Based on ASCE7-10

Option available on select models.



AMARR HERITAGE

Tradition never goes out of style. Choose from four different panel designs to create the steel garage door you always wanted. The Amarr Heritage collection features low-maintenance, heavy gauge steel doors in your choice of traditional styles. Great looks for years to come.

Short Panel design with Prairie DecraTrim windows in True White





DESIGNS Also available in 2" 24-ga carriage house designs, see page 9. Short Panel Flush Panel* Ribbed Panel*









HR3000 Triple-Layer: Steel + Insulation + Steel

HR3000 9.05

HR1000 Single-Layer:

Steel

HR2000

Double-Layer: Steel + Insulation

Decorative Windows

Choose from DecraTrim window inserts to coordinate with your home. See page 14 for all window options.

COLORS













Actual paint colors may vary from samples shown.

Amarr steel doors are pre-painted; for custom colors, exterior latex paint must be used.

[†]Price upcharge applies

| Exposure B with mean roof height < 30' Doors are available up to 14' tall or a max weight of 635 lbs. | Door Width Up To | Wind Load Approved for Wind Speeds Ranging MPH ¹ /MPH ² (PSF Design Pressures) | Impact Resistant | Glass Available Standard Impact | |
|--|------------------------|--|---------------------|---------------------------------------|----------------------------------|
| Amarr Heritage | 9' | 90 – 155 mph 120 – 200 mph (14.3/-16.9) – (38.0/-45.0) | Yes ³ | SP, LP ³ | SP ³ ,LP ³ |
| HR3000 | 16' | 90 – 155 mph 117 – 200 mph (14.1/-14.1) – (36.4/-41.4) | Yes ³ | SP, LP ³ | SP ³ ,LP ³ |
| Lifetime Limited Warranty | 18' | 90 – 155 mph 116 – 200 mph (12.2/-13.8) – (37.0/-40.6) | Yes ³ | SP ³ ,LP ³ | SP ³ ,LP ³ |
| | 9' | 189 mph 245 mph (57.0/-67.5) | Yes | No | SP, LP |
| Miami-Dade | 16' | 175 mph <mark>224 mph</mark> (48.0/-52.0) | Yes | No | SP ³ ,LP ³ |
| | 18' | 165 mph 212 mph (42.0/-46.0) | Yes | No | SP, LP |
| Amarr Heritage | 9' | 90 – 169 mph 123 – 214 mph (14.3/-16.0) – (45.3/-51.2) | Yes ³ | SP ³ ,LP ³ | SP ³ |
| HR1000 and HR2000 | 16' | 90 – 156 mph 116 – 202 mph (12.3/-13.9) – (38.0/-42.0) | Yes ³ | SP ³ ,LP ³ | SP ³ |
| Lifetime Limited Warranty | 18' | 90 – 155 mph 116 – 200 mph (12.2/-13.8) – (37.0/-40.6) | Yes ³ | SP ³ , LP ³ | SP ³ |
| | 9' | 169 – 189 mph 214 – 244 mph (45.3/-51.2) – (57.0/-67.0) | Yes | No | SP ³ |
| Miami-Dade | 16' | 156 – 185 mph 202 – 239 mph (38.0/-42.0) – (47.5/-52.0) | Yes | No | SP ³ |
| | 18' | 165 – 180 mph 212 – 232 mph (42.0/-46.0) – (48.6/-55.0) | Yes | No | SP ³ |

¹ Based on ASCE7-05

² Based on ASCE7-10

³ Option available on select models



AMARR LINCOLN

Exceptional value: Energy efficient, 2" thick traditional style garage doors with conventional hardware at competitive prices.

Short Panel design with Cascade DecraTrim windows in Sandtone





DESIGNS









*Available in Amarr Lincoln LI3000 only

LI1000 Single-Layer: Steel

L12000 Double-Layer: Steel + Insulation

L13000 Triple-Layer: Steel + Insulation + Steel LI3000 R-VALUE 9.05

Decorative Options

 ${\tt Choose\ DecraTrim\ window\ inserts\ to\ coordinate\ with\ your\ home's\ design.}$ See page 14 for all window options.

Actual paint colors may vary from samples shown. Amarr steel doors are pre-painted; for custom colors, exterior latex paint must be used. COLORS Sandtone Terratone









†Price upcharge applies

| Exposure B with mean roof height < 30' Doors are available up to 14' tall | Door Width | Wind Load Approved for Wind Speeds Ranging | Impact Resistant | Gla Avail | |
|---|---------------|---|---------------------|----------------------------------|----------------------------------|
| or a max weight of 635 lbs. | Up To | MPH ¹ /MPH ² (PSF Design Pressures) | | Standard | Impact |
| Amarr Lincoln | 9' | 90 – 155 mph 123 – 200 mph (14.3/-16.9) – (38.0/-45.0) | Yes ³ | SP, LP ³ | SP ³ ,LP ³ |
| Lifetime | 16' | 90 – 155 mph 123 – 200 mph (12.3/-13.9) – (36.4/-41.4) | Yes ³ | SP, LP ³ | SP ³ ,LP ³ |
| Limited Warranty | 18' | 90 – 155 mph 123 – 200 mph (12.2/-13.8) – (36.1/-40.8) | Yes ³ | SP ³ ,LP ³ | SP ³ ,LP ³ |
| Miami-Dade | | N/A | N/A | N/A | N/A |
| Amarr Lincoln | 9' | 90 – 130 mph 116 – 168 mph (12.8/-15.1) – (26.7/-31.6) | No | SP, LP | No |
| Li1000 and Li2000 15-Year Limited Warranty Limited Warranty | 16' | 90 – 130 mph 116 – 168 mph (12.3/-13.9) – (25.6/-29.1) | No | SP, LP | No |
| Limited Warranty | 18' | 90 – 130 mph 116 – 168 mph (12.2/-13.8) – (25.4/-28.0) | No | SP, LP | No |
| Miami-Dade | | N/A | N/A | N/A | N/A |

¹ Based on ASCE7-05

² Based on ASCE7-10

 $^{^{3}\,}$ Option available on select models.



AMARR STRATFORD

Time-honored style. The Amarr Stratford collection offers 4 traditional designs, 11 color choices, and 21 decorative window options. This durable low-maintenance collection provides section interfaces

designed to reduce the risk of serious finger and hand injuries. The Amarr Stratford collection. A statement of style.

Long Panel design with Sunray DecraTrim windows in Santone





DESIGNS



ST1000 Single-Layer: Steel



ST2000 Double-Layer: Steel + Insulation





ST3000 Triple-Layer: Steel + Insulation + Steel

*Available in Amarr Stratford ST3000 only ST3000 6.48

Decorative Options

Choose from DecraTrim window inserts to coordinate with your home. See page 14 for all window options.

COLORS





















Actual paint colors may vary from samples shown.

Amarr steel doors are pre-painted; for custom colors, exterior latex paint must be used.







[†]Available in Amarr Stratford ST3000 only ‡Price upcharge applies

| Exposure B with mean roof height < 30' Doors are available up to 14' tall or a max weight of 635 lbs. | Door Width Up To | Wind Load Approved for Wind Speeds Ranging MPH'/MPH² (PSF Design Pressures) | Impact Resistant | Gla Avail Standard | |
|--|------------------------|---|---------------------|----------------------------------|---------------------|
| Amarr Stratford | 9' | 90 – 140 mph 120 – 177 mph (14.3/-16.9) – (31.0/-35.1) | Yes ³ | SP, LP ³ | SP, LP ³ |
| Lifetime | 16' | 90 – 143 mph 117 – 183 mph (14.1/-14.1) – (33.0/-34.6) | Yes ³ | SP, LP ³ | SP, LP ³ |
| Limited Warranty | 18' | 90 – 155 mph 116 – 200 mph (12.2/-13.8) – (37.0/-40.6) | Yes ³ | SP ³ ,LP ³ | SP, LP ³ |
| Miami-Dade | | N/A | N/A | N/A | N/A |
| Amarr Stratford | 9' | 90 – 169 mph 123 – 214 mph (14.3/-16.9) – (45.3/-51.2) | Yes ³ | SP ³ ,LP ³ | SP ³ |
| ST1000 and ST2000 15-Year Limited Warranty 25-Year Limited Warranty | 16' | 90 – 155 mph 116 – 200 mph (12.3/-13.9) – (38.0/-42.0) | Yes ³ | SP ³ ,LP ³ | SP ³ |
| | 18' | 90 – 155 mph 116 – 200 mph (12.2/-13.8) – (37.0/-40.6) | Yes ³ | SP ³ ,LP ³ | SP ³ |
| Miami-Dade | 16' | 156 mph 202 mph | Yes | No | SP ³ |

Based on ASCE7-05

² Based on ASCE7-10

³ Option available on select models.

AMARR CLASSICA TOP SECTIONS



Closed Arch . Northampton (N1)



Closed Square • Cortona (C2)



Rhine (7)*



Closed Square • Available for Tuscany (T2), Santiago (S2), Lucern (L2), Valencia (V2)



Closed Square • Northampton (N2)



Danube (4)*



Seine (8)*



Closed Double Arch . Available for Tuscany (T1D), Santiago (S1D), Lucern (L1D), Valencia (V1D), Cortona (C1D)



Closed Arch • Bordeaux (B1)









Design visibility varies due to lighting.

Nile (6)



Obscure (0)



*Designs available with Obscure glass

AMARR CARRIAGE COURT TOP SECTIONS

FOR DESIGNS AVAILABLE WITH WINDOWS

Available for Laurelbay, Pinetop, Bradberry, Kensington, Seabrook and Rosemont with Double-strength, Obscure or Insulated glass:





3 Lite Square (106)









Closed Arch (105)




3 Lite Arch (110)

Clear Arch (114)

4 Lite Arch (111)



Closed Arch (105)



FOR DESIGNS NOT AVAILABLE

WITH WINDOWS

Available for

Ashley, Charlton, Fairfield, Middleton, Greenbriar, Darby, Newberry, Tanglewood, Arcadia*, Ravenood*, Brookland*, and Magnolia*:



*Closed Square Only

DECRATRIM WINDOW INSERTS

Available with Clear or Obscure Glass.

Stockton (20)

SHORT PANEL

Short Panel DecraTrim inserts available for Heritage, Stratford, and Lincoln collections.







collections.






Waterford (25) EXT EXT EXT EXT Full Sunray (28)



Obscure (O)

8 B 8 B



Five Piece Sunray (29) for 10' in True White only


LONG PANEL

Oak Summit, and Hillcrest






Full Sunray (28)









Stockton (20)





DECORATIVE HARDWARE





STAMPED STEEL 11" Handles 16" Strap Hinges













Available for Amarr Carriage Court[†], Classica, Hillcrest, Oak Summit, Designer's Choice, and Coastal† collections.

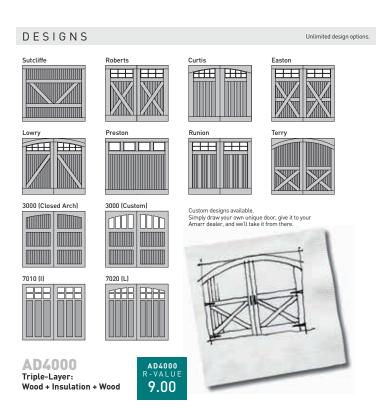




AMARR BY DESIGN AD4000

Meticulously handcrafted for reliable performance.

These all-natural wood doors add striking beauty and value to your home. Unlimited custom designs available.

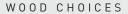




WIND LOAD APPROVALS

| Exposure B with mean roof height < 30' | Door Width | Wind Load Approved for Wind Speeds Ranging | Impact Resistant | Gla Avail | |
|--|---------------|--|---------------------|--------------|------------------|
| | Up To | MPH¹/MPH² (PSF Design Pressures) | resistant | Standard | Impact |
| Amarr by Design | 10' | 142 – 176 mph 194 – 229 mph (37.0/-37.0) – (50.0/-57.0) | Yes ³ | Yes | Yes ³ |
| AD 4000 | 16' | 158 mph 205 mph (40.0/-43.0) | Yes ³ | Yes | No |
| Limited Warranty | 18' | 111 – 159 mph 144 – 207 mph (21.0/-21.0) – (43.0/-43.0) | Yes ³ | Yes | Yes ³ |
| Miami-Dade ⁴ | 9' | 169 – 185 mph 214 – 240 mph (45.3/-51.2) – (50.0/-62.0) | Yes | No | No |
| Doors are available up to 14' tall or a | 16' | 169 mph 218 mph (45.8/-49.3) | Yes | No | No |
| max weight of 635 lbs. | 18' | 165 mph 212 mph (42.0/-46.0) | Yes | No | No |

¹ Based on ASCE7-05









Other types of wood available upon request. Doors shipped natural.



² Based on ASCE7-10

³ Option available on select models.

 $^{^{\}rm 4}$ Miami-Dade wood doors require wood-on-steel base construction.



AMARR VISTA VI1000

It's the perfect reflection of your style. The modern industrial look goes residential with the introduction of the Amarr Vista collection. From the outside, these sleek doors perfectly mirror the clean lines and glass expanses of your home's contemporary design. Inside, they transform your garage into a bright and inviting room.

DESIGNS 8' & 9' WIDE 2 Panels 10' WIDE 3 Panels

COLORS

 $\label{eq:Actual paint colors may vary from samples shown.}$

ANODIZE FINISHES





BONE WHITE



DOVE GRAY

MILITARY BLUE





SANDSTONE

SLATE GRAY





SIERRA TAN

PATINA GREEN

BOYSENBERRY

*Special order; longer lead time and price upcharge apply.

BURNT SUN

CHARCOAL GRAY

PAINT FINISHES (PVDF AND POWDER COAT)



WHITE (Stock Color)

















HARTFORD



INTERSTATE BLUE



COLONIAL RED





 ${\bf RAL\ and\ custom\ powder\ coat\ colors\ available.}$ †PVDF only; longer lead time and price upcharge apply.

GLASS

Glass is tempered and available as single pane or insulated.

TRANSPARENT





OPAQUE











*Laminated, not tempered.

†Insulated glass not available.

OPTIONAL PANELS





Shown in Clear Anodized.

Perforated Aluminum

0.312" square perforations on 1/2" centers Also available in Mill finish.

Louvered Aluminum

6 columns of (12) 3"x 3/4" vents on a 4'x 24" panel Shown in White Powder Coat

| Exposure B with mean roof height < 30' Doors are available up to 14' tall or a max weight of 635 lbs. | Door Width Up To | Wind Load Approved for Wind Speeds Ranging MPH ¹ /MPH ² (PSF Design Pressures) | Impact Resistant | | ass lable _{Impact} |
|--|------------------------|--|---------------------|-----|-------------------------------------|
| Amarr Vista VI1000 | 9' | 140 mph 180 mph (28.0/-33.1) | No | Yes | No |
| 5-Year Limited Warranty | 12' | 90 – 135 mph 116 – 175 mph (11.4/-13.1) – (26.8/-33.1) | No | Yes | No |
| | 16' | 110 – 130 mph 116 – 168 mph (16.7/-18.9) – (23.5/-26.7) | No | Yes | No |
| Miami-Dade | | N/A | N/A | N/A | N/A |

¹ Based on ASCE7-05

² Based on ASCE7-10



AMARR COASTAL

Timeless beauty in its element. No matter where you live, the Amarr Coastal collection made with resilient vinyl, seals out the elements and resists dents and rust. No warping, rotting, splitting or cracking. Classic carriage house and traditional designs for years of maintenance-free performance. It's a beautiful thing.

DESIGNS

TRADITIONAL













Actual color may vary from sample shown.



CO3000









Triple-Layer: Vinyl + Insulation + ABS



COLORS

Hatteras design in White with Blue Ridge handles



| Exposure B with mean roof height < 30' Doors are available up to 14' tall or a max weight of 635 lbs. | Door Width Up To | Wind Load Approved for Wind Speeds Ranging MPH¹/MPH² (PSF Design Pressures) | Impact Resistant | Gla Avail Standard | ass lable Impact |
|--|------------------------|---|---------------------|--------------------------|------------------------|
| Amarr Coastal C03000 ³ | 10' | 150 mph 194 mph (40.0/-40.0) | No | Yes | No |
| Lifetime Limited Warranty | 16' | 109 mph 141 mph (20.0/-20.0) | No | Yes | No |
| Miami-Dade | | N/A | N/A | N/A | N/A |

¹ Based on ASCE7-05

² Based on ASCE7-10

³ Not Florida approved.

WIND LOAD DESIGN PRESSURES (PSF)

Exposure B with a mean roof height < 30'

| ASCE 7-05 Wind Speed | 90 MPH | 110 MPH | 130 MPH | 155 MPH | 180 MPH | |
|--------------------------------|------------------|------------------|------------------|------------------|------------------|------------------|
| ASCE 7-10 Wind Speed (Florida) | | 142 MPH | 168 MPH | 200 MPH | 232 MPH | DADE |
| DOOR WIDTH | | | | | | |
| UP to 9' | 12.8 / -15.1 psf | 19.1 / -22.6 psf | 26.7 / -31.6 psf | 38.0 / -44.9 psf | 51.1 / -60.3 psf | 45.3 / -51.2 psf |
| 10' to 16' | 12.3 / -13.9 psf | 18.3 / -20.8 psf | 25.6 / -29.1 psf | 36.4 / -41.4 psf | 49.1 / -55.8 psf | 45.8 / -49.3 psf |
| 18' | 12.2 / -13.8 psf | 18.2 / -20.6 psf | 25.4 / -28.7 psf | 36.1 / -40.8 psf | 48.6 / -55.0 psf | 42.0 / -46.0 psf |



STEEL SPECIFICATIONS

| | | | C | ARRI | AGE | H 0 U | SE D | ESIG | N | | | | | T I | RADI | TION | AL D | ESIG | N | | |
|-----------------------------------|--------------------------------------|-----------------------------|-----------------------------|-----------------------------|----------------------------------|----------------------------------|----------------------------------|------------------------------|------------------------------|------------------------------|---|-----------------------------|-----------------------------|-----------------------------|------------------------------|------------------------------|------------------------------|----------------------------|----------------------------|----------------------------|---|
| | AMARR CARRIAGE COURT CC4000 | AMARR CLASSICA CL1000 | AMARR CLASSICA CL2000 | AMARR CLASSICA CL3000 | AMARR OAK SUMMIT OS1000 | AMARR OAK SUMMIT OS2000 | AMARR OAK SUMMIT OS3000 | AMARR HILLCREST HI1000 | AMARR HILLCREST HI2000 | AMARR HILLCREST HI3000 | AMARR DESIGNER'S CHOICE DC3200 | AMARR HERITAGE HR1000 | AMARR HERITAGE HR2000 | AMARR HERITAGE HR3000 | AMARR STRATFORD ST1000 | AMARR STRATFORD ST2000 | AMARR STRATFORD ST3000 | AMARR LINCOLN LI1000 | AMARR LINCOLN LI2000 | AMARR LINCOLN LI3000 | AMARR OLYMPUS OL3200 |
| PANEL DESIGNS (Safe Guard) | | 1 | 1 | 1 | 1 | 1 | 1 | | | | | 1 | 1 | 1 | / | 1 | 1 | | | | |
| Short | | | | | | | | | | | | • | • | • | • | • | • | • | • | • | • |
| Long | | | | | | | | | | | | • | • | • | • | • | • | • | • | • | • |
| Flush | | | | | | | | | | | | | | • | | | • | | | • | |
| Ribbed | | | | | | | | | | | | | | • | | | • | | | • | |
| Carriage House | 18 Designs | 7 Designs | 7 Designs | 7 Designs | 4 Designs | 4 Designs | 4 Designs | 4 Designs | 4 Designs | 4 Designs | 4 Designs | | | | | | | | | | |
| CONSTRUCTION LAYERS | 4 | 1 | 2 | 3 | 1 | 2 | 3 | 1 | 2 | 3 | 3 | 1 | 2 | 3 | 1 | 2 | 3 | 1 | 2 | 3 | 3 |
| Steel | | • | | | • | | | • | | | | • | | | • | | | • | | | |
| Steel + Insulation | | | • | | | • | | | • | | | | • | | | • | | | • | | |
| Steel + Insulation + Steel | | | | • | | | • | | | • | • | | | • | | | • | | | • | • |
| Overlay + Steel + Insul. + Steel | • | | | | | | | | | | | | | | | | | | | | |
| DOOR THICKNESS | 2" (5.1cm) | 2" (5.1cm) | 2" (5.1cm) | 2" (5.1cm) | 2" (5.1cm) | 2" (5.1cm) | 1 3/8"(3.5cm) | 2" (5.1cm) | 2" (5.1cm) | 2" (5.1cm) | 2" (5.1cm) | 2" (5.1cm) | 2" (5.1cm) | 2" (5.1cm) | 2" (5.1cm) | 2" (5.1cm) | 1 3/8"(3.5cm) | 2" (5.1cm) | 2" (5.1cm) | 2" (5.1cm) | 2" (5.1cm) |
| INSULATION | Polystyrene ¹ | | Polystyrene ¹ | Polyurethane ¹ | | Polystyrene ¹ | Polystyrene ¹ | | Polystyrene ¹ | Polystyrene ¹ | Polyurethane | | Polystyrene ¹ | Polystyrene ¹ | | Polystyrene ¹ | Polystyrene ¹ | | Polystyrene ¹ | Polystyrene ¹ | Polyurethane |
| R-VALUE ² | 6.48 | | 6.64 | 13.35 | | 6.64 | 6.48 | | 6.64 | 9.05 | 19.40 ^A 7/13.35** | | 6.64 | 9.05 | | 6.64 | 6.48 | | 6.64 | 9.05 | 19.40 ^{A†} /13.35 [‡] |
| STEEL THICKNESS | | | | | | | | | | | | | | | | | | | | | |
| Gauge (ga) | 27/27 ga | 24 ga | 24 ga | 25/27 ga | 25 ga | 25 ga | 27/27 ga | 25 ga | 25 ga | 27/27 ga | 27/27 ga | 24 ga | 24 ga | 24/27 ga | 25 ga | 25 ga | 27/27 ga | 25 ga | 25 ga | 27/27 ga | 27/27 ga |
| Gauge (mm) | 0.42/0.42mm | 0.61mm | 0.61mm | 0.53/0.42mm | 0.53mm | 0.53mm | 0.42/0.42mm | 0.53mm | 0.53mm | 0.42/0.42mm | 0.42/0.42mm | 0.61mm | 0.61mm | 0.61/0.42mm | 0.53mm | 0.53mm | 0.42/0.42mm | 0.53mm | 0.53mm | 0.42/0.42mm | 0.42/0.42mm |
| THERMAL SEAL | • | | | | | | • | | | | •* | | | • | | | • | | | | •† |
| EXTERIOR COLOR OPTIONS | | | | | | | | | | | | | | | | | | | | | |
| True White | •3 | • | • | • | • | • | • | • | • | • | • | • | • | • | • | • | • | • | • | • | • |
| Almond | •3 | • | • | • | • | • | • | • | • | • | • | • | • | • | • | • | • | • | • | • | • |
| Wicker Tan | •3 | • | • | • | • | • | • | • | • | • | • | | | | • | • | • | • | • | • | • |
| Sandtone | •3 | • | • | • | • | • | • | • | • | • | • | • | • | • | • | • | • | • | • | • | • |
| Terratone | | • | • | • | • | • | • | • | • | • | | | | | • | • | • | • | • | • | |
| Dark Brown | | • | • | • | • | • | • | • | • | • | • | • | • | • | • | • | • | • | • | • | • |
| Hunter Green | | | | | | | • | | | | | | | | | | • | | | | |
| Gray | | | | | | | • | | | | | | | | | | • | | | | |
| Black | | | | | | | | | | | • | | | | | | | | | | • |
| Golden Oak | | • | • | • | • | • | • | • | • | • | | • | • | • | • | • | • | • | • | • | |
| Walnut | | • | • | • | • | • | • | • | • | • | | • | • | • | • | • | • | • | • | • | |
| Mahogany | | • | • | • | • | • | • | • | • | • | | • | • | • | • | • | • | • | • | • | |
| WARRANTY | | | | | | | | | | | | | | | | | | | | | |
| Paint Finish ⁴ | Lifetime | Lifetime | Lifetime | Lifetime | 15 Years | 25 Years | Lifetime | 15 Years | 25 Years | Lifetime | Lifetime | Lifetime | Lifetime | Lifetime | 15 Years | 25 Years | Lifetime | 15 Years | 25 Years | Lifetime | Lifetime |
| Workmanship/Hardware ⁴ | 5 Years | 3 Years | 5 Years | Lifetime | 1 Year | 2 Years | 3 Years | 1 Year | 2 Years | 3 Years | Lifetime | 3 Years | 5 Years | Lifetime | 1 Year | 2 Years | 3 Years | 1 Year | 2 Years | 3 Years | Lifetime |



Insulation on Amarr brand doors has passed self-ignition, flamespread, and smoke developed index fire testing.

NOTE: Optional door locks and various heights and widths are available thru your local garage door dealer.

Calculated door section R-value is in accordance with DASMA TDS-163.

<sup>Calculated door section R-value is in accordance with DASM
Based on independent laboratory test results.
True White Bead Board only.
All other panels and colors except True White Bead Board
True White Short Panel only.
All other panels and colors except True White Short Panel only.</sup>

For complete warranty details, visit amarr.com or contact your local Amarr dealer. 3 With White Overlay

WIND LOAD AVAILABILITY

Exposure B with a mean roof height < 30'

| ASCE 7-05 Wind Speed | 90 MPH ¹ | 110 MPH ¹ | 130 MPH ¹ | 155 MPH ¹ | 180 MPH ¹ | | IMPACT | STANDARD GLASS ¹ | | IMPACT GLASS ¹ | | | |
|---|---------------------|----------------------|----------------------|----------------------|----------------------|-------|-----------|-----------------------------|------------|---------------------------|---|---|--|
| ASCE 7-10 Wind Speed (Florida) | | 142 MPH ¹ | 168 MPH ¹ | 200 MPH ¹ | 232 MPH ¹ | DADE1 | RESISTANT | SHORT PANEL | LONG PANEL | SHORT PANEL LONG PANEL | | . colors | |
| Amarr Carriage Court CC4000 | • | • | • | | | | • | • | | | | W1, A1, K1, S1 | |
| Amarr Classica CL3000 | • | • | • | | | | • | • | | • | | TW, AL, WK, ST, TT, DN, OK, NT, MY | |
| Amarr Classica CL1000 / CL2000 | • | • | • | • | • | • | • | • | | | | TW, AL, WK, ST, TT, DN, OK, NT, MY | |
| Amarr Oak Summit 0S3000 (1-3/8" / 27-ga) | • | • | • | • | | | • | | • | | • | TW, AL, WK, ST, TT, DN, HG, GY, OK, NT, M | |
| Amarr Oak Summit 0S1000 / 0S2000 (2" / 25-ga) | • | • | • | • | | | • | | • | •2 | | TW, AL, WK, ST, TT, DN, OK, NT, MY | |
| Amarr Oak Summit 0S3200 (2" / 24-ga) | • | • | • | • | | • | • | • | • | | • | TW, AL, ST, DN, OK, NT, MY | |
| Amarr Oak Summit OS1200 / OS2200 (2" / 24-ga) | • | • | • | • | | • | • | | | •2 | | TW, AL, ST, DN, OK, NT, MY | |
| Amarr Hillcrest HI3000 | • | • | • | • | | | • | | • | | • | TW, AL, WK, ST, TT, DN, OK, NT, MY | |
| Amarr Hillcrest HI1000 / HI2000 | • | • | • | | | | | • | • | | | TW, AL, WK, ST, TT, DN, OK, NT, MY | |
| Amarr Designer's Choice DC3200 | • | • | • | • | | | • | | | | | TW, AL, WK, ST, DN, BL | |
| Amarr Heritage HR3000 | • | • | • | • | | • | • | • | • | • | • | TW, AL, ST, DN, OK, NT, MY | |
| Amarr Heritage HR1000 / HR2000 | • | • | • | • | | • | • | • | • | • | | TW, AL, ST, DN, OK, NT, MY | |
| Amarr Stratford ST3000 | • | • | • | • | | | • | • | • | • | • | TW, AL, WK, ST, TT, DN, HG, GY, OK, NT, M | |
| Amarr Stratford ST1000 / ST2000 | • | • | • | • | | • | • | • | • | • | | TW, AL, WK, ST, TT, DN, OK, NT, MY | |
| Amarr Lincoln LI3000 | • | • | • | • | | | • | • | • | • | • | TW, AL, WK, ST, TT, DN, OK, NT, MY | |
| Amarr Lincoln Ll1000 / Ll2000 | • | • | • | | | | | • | • | | | TW, AL, WK, ST, TT, DN, OK, NT, MY | |
| Amarr Olympus OL3200 | • | • | • | • | | | • | | | | | TW, AL, WK, ST, DN, BL | |
| Amarr by Design AD4000 | | • | • | • | | • | • | • | • | • | • | UNFINISHED WOOD | |
| Amarr Vista VI1000 | • | • | • | | | | | • | | | | ANODIZE, PVDF & POWDER COAT FINISHE | |
| Amarr Coastal C03000 | | | • | | | | | • | | | | WHITE | |

WOOD SPECIFICATIONS

| | AMARR BY DESIGN AD4000 |
|--|------------------------|
| PANEL DESIGNS | |
| Carriage House | Unlimited Designs |
| CONSTRUCTION* | |
| Wood + Insulation + Wood | • |
| DOOR THICKNESS | 3" (7.6cm) |
| R-VALUE | 9.0 |
| WOOD BASEPLY OPTIONS | |
| 5/8" MDO Plywood (paint grade only) | • |
| 1/2" Marine Grade Plywood | • |
| 5/8" Incense Cedar | • |
| 5/8" Clear Vertical Grain Cedar | • |
| 5/8" Red Grandis | • |
| 5/8" Mahogany | • |
| Other materials available upon request | • |
| TRIM OVERLAY OPTIONS | |
| 5/8" Moisture-and Rot-resistant | • |
| Extira Exterior Panel (paint grade only) | • |
| 5/8" Incense Cedar | • |
| 5/8" Clear Vertical Grain Cedar | • |
| 5/8" Red Grandis | • |
| 5/8" Mahogany | • |
| Other materials available upon request | • |
| OPTIONAL WOOD DISTRESSING | • |
| SECTION HEIGHT OPTIONS | 18", 21", 28" or 32" |
| POLYSTYRENE INSULATION (1 3/8" thick) | • |
| DECORATIVE WINDOW OPTIONS | |
| 1/8" (0.32cm) Double Strength | • |
| Insulated | • |
| FIRE RATED DOORS AVAILABLE ¹ | • |
| SECTION WARRANTY ² | 1 Year |

*Optional: Wood-on-steel section construction is available. Some wind load pressures may require wood-on-steel construction.

1 Optional: Special-designed doors meet guidelines for CA Building Codes for use in Wildlife Urban Interface (WII). Firer-rated doors with insulated and tempered glass windows available.

Doors are shipped natural. Priming is available for paint grade doors. All doors require finishing on all six (6) sides of each section within two days of receipt of door(s) and prior to installation. Visit amarr.com for finishing recommendations.

ALUMINUM SPECIFICATIONS

| | AMARR VISTA VI1000 |
|--------------------------------|--|
| FRAME CONSTRUCTION | 2" thick aluminum |
| SECTION HEIGHTS | 21" and 24"; 18" for odd height doors |
| COLORS | |
| Anodize | Clear, Champagne, Copper, Medium Bronze, Dark Bronze, Black |
| Paint | 26 standard PVDF colors, 21 standard Powder Coat colors, RAL and custom colors in both PVDF and Powder Coat |
| Mill | Perforated panel only |
| GLASS | |
| Transparent | Clear, Obscure, ThermaPro Low-E |
| Opaque | Frost, Snow, Whiteout |
| Tint | Gray, Bronze, Green |
| OPTIONAL PANELS | Full View, Aluminum, Insulated Aluminum, Louvered, Perforated |
| FINISH WARRANTY ¹ | 5 Years |
| WORKMANSHIP WARRANTY | 5 Years |
| HARDWARE WARRANTY ¹ | 5 Years |

 $^{^{\}rm 1}\,{\rm For}$ complete warranty details contact your local Amarr dealer.

VINYL SPECIFICATIONS

| | AMARR COASTAL CO3000 |
|--------------------------------|--|
| CONSTRUCTION | Vinyl + Insulation + ABS |
| DOOR THICKNESS | 1 7/16" |
| R-VALUE | 8.16 |
| GLASS OPTIONS | 1/8" Clear DSB (Standard), Clear Tempered, Insulated Tempered, Obscure, Insulated Obscure, Insulated |
| WIDTHS AVAILABLE ¹ | 8', 9', 10', 16', 18' |
| HEIGHTS AVAILABLE ¹ | 6'6", 7', 7'6", 8' |
| SECTION WARRANTY ² | 1 Year |
| FINISH WARRANTY ² | Lifetime |
| HARDWARE WARRANTY ² | 3 Years |

¹ Custom widths and heights available. ² For complete warranty details Upcharge applies. ² For complete warranty details contact your local Amarr dealer.

Available on select models and select door widths. Check detailed Wind Load Approval chart for each product collection.

Short panel impact windows and panels are slightly misaligned by no more than 1.54; returns and replacements not accepted. To see detailed drawing, contact engineeringdept@amarr.com. Note: Check with local municipalities for specific building requirements for your tocation.



Our Philosophy. Since 1951, we have successfully raised the standards of quality, value, and dependability in the garage door industry. Today, with the same promise of individual attention and great value for all our customers, we remain committed to offering Amarr garage doors and services that raise those standards even higher.

Visit amarr.com for additional products and a full line of Amarr commercial sectional, rolling sheet, and rolling steel doors.

Your Local Amarr Dealer:

Entrematic

165 Carriage Court Winston-Salem, NC 27105 800.503.D00R

www.amarr.com

Entrematic, Amarr, Classica, Heritage, Stratford, and Oak Summit as words and logos are trademarks owned by Entrematic Group AB or companies within the Entrematic Group.

Technical data subject to change without notice.

Sectional door products from Entrematic may be the subject of one or more U.S. and/or foreign, issued and/or pending, design and/or utility patents.

©Entrematic Group AB 2016. All rights reserved. Printed in USA Form # 6680716/8M/GVS







