Amarr®Residential Garage Doors





Openings. Open up to a new way of thinking.

The garage. It's more than a way in, or a way out.

Inside it's a parking lot, a gym, a workshop.

Outside, it's an extension of your home, a

reflection of your personality, of your individuality.

Whether you prefer steel, wood, aluminum or

vinyl, rethink what a garage door is, or can be.

Amarr Openings. Open up to the possibilities.



W H Y B U Y A M A R R G A R A G E D O O R S

Style and Variety



We offer a broad range of garage door designs to meet your unique needs; whether

your home is traditional or contemporary, our Amarr garage door designs can add beauty, curb appeal and long lasting value to your home.

Energy Efficiency

Maintain the temperature in your garage with a garage door with a high R-value rating. We offer a wide range of insulations and door thicknesses to provide the level of energy efficiency you desire.



Safety



Our SafeGuard System features patented center and end hinges, exclusive safety bottom brackets and uniquely-designed pinch protection sections to enhance overall safety

for homeowners. These garage doors are designed to reduce the risk of serious hand and finger injuries.

Protection

Amarr hurricane rated garage doors with impact resistant construction help protect homes and property in hurricane and high wind prone regions.

Sustainability

Amarr products are made with up to 90% recycled content and approximately 5-10% of the steel is reused at the steel mill.



Made in USA



All Amarr residential and commercial steel and aluminum garage doors are manufactured in

the USA, affirming our commitment to high quality and durability.



AMARR CARRIAGE COURT

Distinctly defined. Amarr Carriage Court garage doors increase a home's curb appeal and the highly defined carriage house designs are easily visible from the end of the driveway.

Built with durable composite overlay trim and insulated steel-backed sections, these garage doors provide energy efficiency, noise reduction and innovative design to your home.

DESIGNS

AVAILABLE WITH WINDOWS













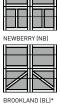


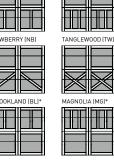













*Closed Square only.

MIDDLETON (MT)

Rosemont with Closed Square (RM104)



Bradberry with 3 Lite Arch (BB110)



Laurelbay with Clear Square (LB115)



Darby with Closed Square (DB104)





CC4000

Four-Layer: Overlay + Steel + Insulation + Steel

R-VALUE 6.48

Designs

A wide variety of unique carriage house designs available in four color options.

See page 30 for complete specifications.

Decorative Options

Choose from a variety of optional decorative windows & hardware to match your home's design.

See p. 6 for all window options. See p.11 for all decorative hardware options.

WARRANTY

- · Lifetime limited warranty on finish
- · 5-year limited warranty on materials and workmanship
- · 5-year limited warranty on hardware
- 10-year limited warranty on window and overlay discoloration
- · 5-year limited warranty on overlay delamination

TOP SECTIONS

Available for BRADBERRY, KENSINGTON, LAURELBAY, PINETOP, ROSEMONT AND SEABROOK with CLEAR, OBSCURE or INSULATED GLASS

CLOSED SQUARE (104)





CLEAR SQUARE (115)





CLEAR ARCH (114)





3 LITE SQUARE (106)





4 LITE SQUARE (107)





A LITE SOLIARE (112)





8 LITE SQUARE (113)







Available for ARCADIA*, ASHLEY, BROOKLAND*, DARBY, CHARLTON, FAIRFIELD, GREENBRIAR, MAGNOLIA*, MIDDLETON, NEWBERRY, RAVENWOOD* AND TANGLEWOOD







*Closed Square only.

COLORS

Actual paint colors may vary from samples shown.

TRUE WHITE / WHITE (W1) ALMOND / WHITE (A1)







Door, window, and overlay can be painted using 100% acrylic exterior latex paint with a Light Reflective Value (LRV) of 8 or higher. Contact paint manufacturer for LRV ratings.

Kensington design with Clear Square windows in Almond/White with Blue Ridge decorative hardware



OVERLAY TRIM



- 5/8" thick composite overlay trim of reclaimed wood fiber and thermoplastic polymer
- Coped edge design
- · Sustainable, green building material
- · Resists rot, decay, and fungal growth
- Won't flake, blister, peel, pit or corrode

WINDOWS



- Large rectangular or arched window designs in 24" top sections
- 5/8" thick decorative window grilles with coped edges
- · Available in double-strength, obscure or insulated glass

DOOR WIDTHS

Only available in widths shown: not available in odd widths

6' WIDE*





15'6", 15'8", 16' & 18' WIDE

8', 9' & 10' WIDE





^{*}Available in Ashley, Charlton, Greenbriar and Laurelbay (no window options).

DOOR HEIGHTS

Available in 6'6" – 10' heights in 3" increments†

7' and 8' TALL







[†]Rosemont not available in 8'3", 8'9', 9'3" and 9'9" door heights; Tanglewood not available in 6'3" and 7'3" door heights.



AMARR CLASSICA°

Looks can be deceiving. From a distance, you see wood. Up close, it's sturdy, durable, low-maintenance steel. The Amarr Classica collection of carriage house doors. Precision-shaped doors in fresh, clean, classic carriage house styles that go up and down like traditional garage doors.

Three-section tall designs, instead of four, help deliver a more authentic carriage house look. Deception never looked so good.

Santiago design with Madeira windows in True White/Gray with Blue Ridge handles and hinges



DESIGNS



















Bordeaux with Jardin Windows (B75)



Tuscany with Closed Arch (T1)

Cortona with Seine Windows (C8)



Santiago with Nile Windows (S6)

CL2000 Double-Layer: Steel + Insulation

CL1000

Single-Layer:

CL3000

Steel

Triple-Layer: Steel + Insulation + Steel

Designs

Unique three-section tall carriage house style doors available in seven stamped-steel panel designs.

See page 30 for complete specifications.

Decorative

Windows & Hardware

Optional decorative windows & hardware, reminiscent of authentic hardware found on original carriage houses, add character to your door.

See pp.10-11 for all window and decorative hardware options.

AMARR CLASSICA® TOP SECTIONS

CLOSED ARCH . Available for TUSCANY (T1), SANTIAGO (S1), LUCERN (L1), VALENCIA (V1), CORTONA (C1)



CLOSED SQUARE . Available for TUSCANY (T2), SANTIAGO (S2), LUCERN (L2), VALENCIA (V2)



CLOSED DOUBLE ARCH • Available for TUSCANY (T1D), SANTIAGO (S1D), LUCERN (L1D), VALENCIA (V1D), CORTONA (C1D)



CLOSED ARCH • NORTHAMPTON (N1)



CLOSED SQUARE • NORTHAMPTON (N2)



CLOSED ARCH • BORDEAUX (B1)



CLOSED SQUARE • BORDEAUX (B2)



CLOSED SQUARE • CORTONA (C2)



DANUBE (4)*



MADEIRA (5)*



NII F [6]*



RHINE (7)*



SEINE (8)*



THAMES (10)*




CLEAR (C)



OBSCURE (0)




AMERICANA (57)+



JARDIN (75)+



TRELLIS (76)+



^{*} Design also available with Obscure glass.
† Tempered obscure glass with baked-on ceramic design. Design visibility varies due to lighting.

AMARR CLASSICA® COLORS

Actual paint colors may vary from samples shown.

Amarr steel doors are pre-painted; for custom colors exterior latex paint must be used.



TRUE WHITE













*Price upcharge applies.

TWO-TONE PAINT OPTIONS

BASE DOOR

*Price upcharge applies.

PANEL	TRUE WHITE	ALMOND	WICKER TAN	SANDTONE	TERRATONE	DARK BROWN
TRUE WHITE						
ALMOND						
WICKER TAN						
SANDTONE						
TERRATONE						
DARK BROWN						
HUNTER GREEN						
GRAY						

DECORATIVE HARDWARE & LOCK

For all collections.

ALUMINUM

Available for Amarr Carriage Court, Classica, Oak Summit, Hillcrest, Designer's Choice, and Coastal collections.



17" STRAP HINGES WITH CLAVOS[†]

[†]Hinges with Clavos not recommended for arched openings.





3-1/2" RING HANDLES

†Hinges with Clavos not recommended for arched openings. ‡Not for use with high lift installations.


STAMPED STEEL

10-1/2" HANDLES#

Available for Amarr Carriage Court, Classica, Oak Summit, Hillcrest, Designer's Choice, and Coastal collections.



Available for Amarr Carriage Court**, Classica, Oak Summit, Hillcrest, Designer's Choice and Coastal** collections.



^{**2-}sided adhesive disks must be purchased separately



AMARR OAK SUMMIT®

Self-expression shouldn't cost a fortune. With the Amarr Oak Summit collection, it won't. These durable steel doors offer an attractive carriage house look. Choose from a variety of door colors, decorative hardware, and window accents. Customize your look with our most affordable carriage house door.

Long Bead Board design with Moonlite DecratTrim in True White with Blue Ridge handles and hinges



DESIGNS

BEAD BOARD (BB)



LONG BEAD BOARD (LPBB)

RECESSED (RE) RAISED (RS) Raised with Cascade DecraTrim (RS23)



Long Bead Board



with Heartland DecraGlass (RE70)

Bead Board with Prairie DecraTrim (BB21)



OS1000 Single-Layer: Steel

Recessed

0S2000 Double-Layer:

Steel + Insulation 053000

Triple-Layer: Steel + Insulation + Steel

Designs

The Amarr Oak Summit collection is available in Bead Board, Long Bead Board, Recessed, or Raised panel designs with your choice of eleven colors.

See page 30 for complete specifications.

Decorative

Windows & Hardware

Give your door a unique carriage house look with a variety of decorative window and hardware options.

See page 11 for all decorative hardware options, pp. 26-27 for windows.

COLORS

Actual paint colors may vary from samples show

Amarr steel doors are pre-painted; for custom colors, exterior latex paint must be used.













WICKER SANDTONE TERRATONE DARK TAN BROWN











GOLDEN WALNUT[†] MAHOGANY[†] HUNTER GRAY*



^{*}Color only available in Amarr Oak Summit OS3000.

[†]Price upcharge applies.



AMARR HILLCREST

Beauty that's more than skin deep. With the Amarr Hillcrest collection, you get more than a custom carriage house look with a wide range of colors, decorative hardware and window styles. You get exceptional style and durability with conventional hardware at a competitive price.

The Amarr Hillcrest. Value is a beautiful thing.

Bead Board design with Wagon Wheel DecraTrim in True White with Blue Ridge handles and hinges



DESIGNS

BEAD BOARD (BB)







Recessed with Mission DecraGlass (RE71)







HI1000 Single-Layer: Steel

HI2000 Double-Layer: Steel + Insulation

HI3000

Triple-Layer: Steel + Insulation + Steel

Designs

The Amarr Hillcrest collection is offered in Bead Board, Long Bead Board, Recessed, or Raised panel carriage house designs.

See page 30 for complete specifications.

Recessed with Stockton DecraTrim (RE20)







Decorative Windows & Hardware

Choose DecraTrim window inserts or DecraGlass windows to coordinate with your home's design along with optional decorative hardware.

See page 11 for all decorative hardware options, pp. 26-27 for windows.

COLORS

Actual paint colors may vary from samples shown

Amarr steel doors are pre-painted; for custom colors, exterior latex paint must be used.

WALNUT*



















AMARR HILLCREST



MAHOGANY*

*Price upcharge applies





AMARR DESIGNER'S CHOICE

Design and energy efficiency make the Amarr Designer's Choice doors popular models. With triple-layer construction and superior insulation R-value of 19.40*, these durable, low-maintenance doors give you the ultimate in quiet operation and energy efficiency.

Recessed design with Thames DecraTrim in Sandtone with Alpine handles



DESIGNS

BEAD BOARD (BB)



LONG BEAD BOARD (LPBB)

RECESSED (RE) RAISED (RS) Bead Board with Cascade DecraTrim (BB23)

Raised Closed (RS)

11

Long Bead Board with Stockton DecraTrim (LPBB20)



with Moonlite DecraTrim (RE24)

Read Roard with Victorian DecraGlass (BB54)





Triple-Layer: Steel + Insulation + Steel

R-VALUE 19.40

Designs

The Amarr Designer's Choice model is available in four carriage house designs and six colors. See page 30 for complete specifications.

Decorative

Recessed

Windows & Hardware

Choose from DecraTrim inserts or DecraGlass windows to best coordinate with your home.

See page 11 for all decorative hardware options, pp.26-27 for windows.

* For True White Bead Board only. 13.35 R-value for all other panels and colors.

COLORS

Actual paint colors may vary from samples shown.

Amarr steel doors are pre-painted; for custom colors, exterior latex paint must be used.















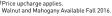






ΜΑΗΠΩΑΝΥΤ

†Price upcharge applies.






AMARR HERITAGE"

Tradition never goes out of style. Choose from four different panel designs to create the steel garage door you always wanted. The Amarr Heritage collection features low-maintenance, heavy gauge steel doors in your choice of traditional styles.

Great looks for years to come.

Short Panel design with Prairie DecraTrim in True White





Short Panel with Sunray DecraTrim (SP27)



Flush Panel (FP)*





Long Panel with Moonlite DecraTrim (LP24)





HR1000 Single-Layer: Steel

HR2000 Double-Layer: Steel + Insulation

HR3000 Triple-Layer:

Steel + Insulation + Steel

Designs

The Amarr Heritage collection is available in Short, Long, Flush, and Ribbed panel designs and seven color options.

See page 30 for complete specifications.

Decorative Windows

Choose from DecraGlass windows or DecraTrim window inserts to coordinate with your home.

See pp. 26-27 for all window options.

COLORS

Actual paint colors may vary from samples show

Amarr steel doors are pre-painted; for custom colors, exterior latex paint must be used.

















TRUE WHITE

ΔΙ ΜΩΝΙΩ SANDTONE

DARK BROWN

WAI NUIT! ΜΔΗΠΩΔΝΥ

†Price upcharge applies. Woodgrain finishes are dual directional for all panel designs.



AMARR STRATFORD°

Time-honored style. The Amarr Stratford collection offers
4 traditional designs, 11 color choices, and 21 decorative
window options. This durable low-maintenance
collection provides section interfaces designed to reduce
the risk of serious finger and hand injuries.
The Amarr Stratford. A statement of style.

Long Panel design with Trellis DecraGlass in Sandtone



DESIGNS










*Available in Amarr Stratford ST3000 only.

Short Panel with Heartland DecraGlass (SP70)



SAFE GUARD Protection

Long Panel with Arched Thames DecraTrim (LP31)



Short Panel with Stockton DecraTrim (SP20)



ST1000 Single-Layer: Steel

ST2000 Double-Layer: Steel + Insulation

ST 3000 Triple-Layer: Steel + Insulation + Steel

Designs

The Amarr Stratford collection is available in a variety of designs and colors.

See page 30 for complete specifications.

Decorative Windows

Ribbed Panel (RP)*

Choose from contemporary or craftsman DecraGlass windows or DecraTrim window inserts to coordinate with your home.

See pp. 26–27 for all window options.

COLORS



Amarr steel doors are pre-painted; for custom colors, exterior latex paint must be used.









WICKER TAN





SANDTONE TERRATONE DARK BROWN







HUNTER GREEN[†]





GOLDEN WALNUT MAHOGANY

[†]Color only available in Amarr Stratford ST3000.

‡Price upcharge applies. Woodgrain finishes are dual directional for all panel designs.



AMARR LINCOLN

Traditional style. Exceptional value. The Amarr Lincoln collection combines unique, yet timeless traditional designs and color options with the durability & strength of steel and conventional hardware. Along with 21 decorative window choices, this affordable collection delivers premium style at a competitive price.

The Amarr Lincoln. A new tradition of style and value.

Short Panel design in Wicker Tan



DESIGNS

SHORT PANEL (SP)







*Available in Amarr Lincoln LI3000 only.

Short Panel with Prairie DecraTrim (SP21)



Long Panel with Cascade DecraTrim (LP23)



Flush Panel (FP)

Ribbed Panel [RP]



LI1000 Single-Layer: Steel

L12000 Double-Layer: Steel + Insulation

L13000 Triple-Layer: Steel + Insulation + Steel Designs

The Amarr Lincoln collection is a traditional design door offered in Short, Long, Flush, or Ribbed panel designs.

See page 30 for complete specifications. **Decorative Windows**

Short Panel with Chalet DecraGlass (SP56)

Choose from DecraTrim window inserts or DecraGlass windows to coordinate with your home's design.

See pp. 26-27 for all window options.

COLORS

Actual paint colors may vary from samples shown

Amarr steel doors are pre-painted; for custom colors, exterior latex paint must be used.















TERRATIONE









[†]Price upcharge applies. Woodgrain finishes are dual directional for all panel designs.



AMARR OLYMPUS

When it comes to ultimate protection, the Amarr Olympus stands tall. With triple-layer construction and superior insulation R-value of 19.40*, these durable, low-maintenance doors give you the ultimate in quiet operation and energy efficiency.

Long Panel design with Waterford DecraTrim in Almond



DESIGNS

SHORT PANEL (SP)



LONG PANEL (LP)

Short Panel with Stockton DecraTrim (SP20)



Short Panel with Sunray DecraTrim (SP27)

Short Panel with Riviera DecraGlass (SP55)



Designs

Triple-Layer: Steel + Insulation + Steel

R-VALUE 19.40

OL3200

The Amarr Olympus model is available in Short Panel and Long Panel designs and six color options.

See page 30 for complete specifications. Long Panel with Moonlite DecraTrim (LP24)



Long Panel with Prairie DecraTrim (LP21)



Decorative Windows

Choose from DecraTrim inserts or DecraGlass windows to best coordinate with your home.

See pp.26-27 for all window options.

* For True White Short Panel only. 13.35 R-value for all other panels and colors.

COLORS

Actual paint colors may vary from samples shown.

Amarr steel doors are pre-painted; for custom colors, exterior latex paint must be used.



















†Price upcharge applies. Walnut and Mahogany Available Fall 2016.

ΔΙ ΜΩΝΩ



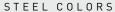
STEEL OPTIONS





- † Obscure glass with v-groove.

- ¹ Available for Amarr Heritage, Stratford, Lincoln and Olympus collections.
- ² Available for Amarr Heritage, Stratford, Lincoln, Oak Summit, Hillcrest, Olympus and Designer's Choice collections.



ALMOND

See specifications on pages 30–31 for model availability. Actual paint colors may vary from samples shown.



WICKER TAN





TERRATONE







Amarr steel doors are pre-painted; for custom colors exterior latex paint must be used. Visit amarr.com for instructions on painting.









‡Price upcharge applies



TRUE WHITE

STEEL CONSTRUCTION

Amarr steel garage doors are built with low-maintenance, heavy-duty steel. Choose from 1000 single, 2000 double, 3000 triple or 4000 four-layer construction for your desired level of energy efficiency and noise control. Experience the strength, security, and peace of mind you get with steel.

1000

Single-Layer: Steel

Amarr Classica, Oak Summit, Hillcrest, Heritage, Stratford, & Lincoln

- · Heavy-duty Exterior Steel
- · Durable, Reliable, Low Maintenance



2000

Double-Layer: Steel + Insulation

Amarr Classica, Oak Summit, Hillcrest, Heritage, Stratford, & Lincoln

- · Heavy-duty Exterior Steel
- · Durable, Reliable, Low Maintenance
- Environmentally Safe Polystyrene Thermal Insulation with Vinyl Backing
- Energy Efficient
- **Quiet Operation**



3000

Triple-Layer: Steel + Insulation + Steel

Amarr Classica, Oak Summit, Hillcrest, Designer's Choice, Heritage, Stratford Lincoln, & Olympus

- · Heavy-duty Exterior and Interior Steel
- Durable, Reliable, Low Maintenance
- · Environmentally Safe Polystyrene or Polyurethane Thermal Insulation
- Superior Energy Efficiency
- Extra Quiet Operation









- *For True White Bead Board only.
- ** For all panels and colors except True White Bead Board
- † For True White Short Panel only. ‡ For all panels and colors except True White Short Panel

4000

Four-Layer: Overlay + Steel + Insulation + Steel

Amarr Carriage Court

- · Heavy-duty Exterior and Interior Steel
- · Durable, Reliable, Low Maintenance
- · Environmentally Safe Polystyrene Thermal Insulation
- **Energy Efficient**
- Extra Quite Operation







STEEL SPECIFICATIONS

Amar <u>r</u>			C	CARR	IAGE	H O U	SE D	ESIC	9 N					T F	RADI	TION	AL D	ESIG	N		
ENTRE MATIC	AMARR CARRIAGE COURT CC4000	AMARR CLASSICA CL1000	AMARR CLASSICA CL2000	AMARR CLASSICA CL3000	AMARR OAK SUMMIT OS1000	AMARR OAK SUMMIT OS2000	AMARR OAK SUMMIT OS3000	AMARR HILLCREST HI1000	AMARR HILLCREST HI2000	AMARR HILLCREST HI3000	AMARR DESIGNER'S CHOICE DC3200	AMARR HERITAGE HR1000	AMARR HERITAGE HR2000	AMARR HERITAGE HR3000	AMARR STRATFORD ST1000	AMARR STRATFORD ST2000	AMARR STRATFORD ST3000	AMARR LINCOLN LI1000	AMARR LINCOLN LI2000	AMARR LINCOLN LI3000	AMARR OLYMPUS OL3200
PANEL DESIGNS (Safe Guard)		1	1	1	1	1	1					1	1	1	1	1	1				
Short												•		•	•			•			
Long													•	•	•			•			
Flush																					
Ribbed																					
Carriage House	18 Designs	7 Designs	7 Designs	7 Designs	4 Designs	4 Designs	4 Designs	4 Designs	4 Designs	4 Designs	4 Designs										
CONSTRUCTION LAYERS	4	1	2	3	1	2	3	1	2	3	3	1	2	3	1	2	3	1	2	3	3
Steel			_	Ů		_			-	"	Ů		-			-			-		
Steel + Insulation		-	_		-							-			-						
Steel + Insulation + Steel			-			-			-							-			-		
										1											<u> </u>
Overlay + Steel + Insulation + Steel					andre a																
DOOR THICKNESS	2"(5.1cm)	2"(5.1cm)	2" (5.1cm)	2" (5.1cm)	2" (5.1cm)	2" (5.1cm)	1-3/8"(3.5cm)	2" (5.1cm)	2"(5.1cm)	2"(5.1cm)	2"(5.1cm)	2"(5.1cm)	2"(5.1cm)	2" (5.1cm)	2" (5.1cm)	2"(5.1cm)	1-3/8"(3.5cm)	2"(5.1cm)	2"(5.1cm)	2" (5.1cm)	2" (5.1cm)
INSULATION	Polystyrene ¹		Polystyrene ¹	Polyurethane		Polystyrene ¹	Polystyrene ¹		Polystyrene ¹	Polystyrene ¹	Polyurethane		Polystyrene ¹	Polystyrene ¹		Polystyrene ¹	Polystyrene ¹		Polystyrene ¹	Polystyrene ¹	Polyurethan
R-VALUE ²	6.48		6.64	13.35		6.64	6.48		6.64	9.05	19.40**/13.35**		6.64	9.05		6.64	6.48		6.64	9.05	19.40 ⁴⁷ /13.35
STEEL THICKNESS																					
Gauge (ga)	27/27 ga	24 ga	24 ga	25/27 ga	25 ga	25 ga	27/27 ga	25 ga	25 ga	27/27 ga	27/27 ga	24 ga	24 ga	24/27 ga	25 ga	25 ga	27/27 ga	25 ga	25 ga	27/27 ga	27/27 ga
Gauge (mm)	0.42/0.42mm	0.61mm	0.61mm	0.53/0.42mm	0.53mm	0.53mm	0.42/0.42mm	0.53mm	0.53mm	0.42/0.42mm	0.42/0.42mm	0.61mm	0.61mm	0.61/0.42mm	0.53mm	0.53mm	0.42/0.42mm	0.53mm	0.53mm	0.42/0.42mm	0.42/0.42mr
WOODGRAIN EXTERIOR TEXTURE	•	•	•	•	•	•	•	•	•	•	•	•	•	•	•	•	•	•	•	•	•
END STILES																					
Galvanized		•			•	•			•						•			•			
Painted	•			•			•			•	•	•		•							•
THERMAL SEAL	•						•				•*			•			•				•†
BOTTOM WEATHER SEAL																					
Steel Retainer					•			•			•**										•‡
Aluminum Retainer																					
Extruded Vinyl											•*										•†
DECORATIVE WINDOW OPTIONS				•	•				•		•				•			•	•		
WINDOW GLASS OPTIONS																					
3/32"(0.24cm) Single Strength																					
1/8" (0.32cm) Tempered 2X Strength																					
Insulated Glass		-	-																		
Obscure																					
		•	•				•	•	•	•	•	-	_	_	_	_	_	_	_	_	_
EXTERIOR COLOR OPTIONS	-			-	-			-	-	-	-										
True White	•3		_																		
	•3				•																
Almond Wisker Tap	3	•	•				•						·	•			•				
Wicker Tan	•3		•	•		•					•				•	•	•				
Sandtone		٠	•	•	•	٠	•	·			•	٠	٠	•	•	•	•	•	•	•	
Terratone		•	•	•	•	•	•	•	•	•					•	•	•	•	•	•	
Dark Brown		٠	•	•	٠	•	•	•	•	•	٠	٠	•	•	•	•	•	•	•	•	•
Hunter Green							•										•				
Gray							•										•				
Black											•										•
Golden Oak		٠	•	•	٠	•	•	•	•			٠	•	•	٠	•	•	•	•	•	
Walnut		•	•	•	•	•	•	•	•	•	•6	•	•	•	•	•	•	•	•	•	•6
Mahogany		•	•	•	•	•	•	•	•	•	•6	•	•	•	٠	•	•	٠	•	•	•6
WIND LOAD ⁴ AVAILABLE	•	•	•	•	•	•	•	•	•	•	•*	•	•	•	•	•	•	•	•	•	•†
WARRANTY																					
Paint Finish ⁵	Lifetime	Lifetime	Lifetime	Lifetime	15 Years	25 Years	Lifetime	15 Years	25 Years	Lifetime	Lifetime	Lifetime	Lifetime	Lifetime	15 Years	25 Years	Lifetime	15 Years	25 Years	Lifetime	Lifetime
Workmanship/Hardware ⁵	5 Years	3 Years	5 Years	Lifetime	1 Year	2 Years	3 Years	1 Year	2 Years	3 Years	Lifetime	3 Years	5 Years	Lifetime	1 Year	2 Years	3 Years	1 Year	2 Years	3 Years	Lifetime



¹ Insulation on Amarr brand doors has passed self-ignition, flamespread, and smoke developed index fire testing.

 $NOTE: Optional\ door\ locks\ and\ various\ heights\ and\ widths\ are\ available\ thru\ your\ local\ garage\ door\ dealer.$

² Calculated door section R-value is in accordance with DASMA TDS-163.

A Based on independent laboratory test results. * True White Bead Board only.

^{**} All panels and colors except True White Bead Board

[†] True White Short Panel only.

[‡] All panels and colors except True White Short Panel

³ With White Overlay.

⁴ It is your responsibility to make sure your garage door meets local building codes.

⁵ For complete warranty details, ⁶ Available Fall 2016. visit amarr.com or contact your local Amarr dealer.



AMARR BY DESIGN AD4000

Get the neighbors talking. Start with the exquisite Amarr by Design collection. Submit your own unique design and let our craftsmen build it. Or choose from one of our many custom wood carriage house styles and an array of materials, windows, and custom hardware to create a truly unique, one-of-a-kind door. Amarr By Design.

Get a gorgeous door, and a great conversation piece.

CONSTRUCTION



WOOD

Wood + Insulation + Wood

- Custom, Handcrafted
 Carriage House Designs
- Multiple Wood Options
- Paint or Stain Grade Wood
- Environmentally Safe
 Polystyrene Thermal Insulation

MAHOGANY

Energy Efficient

RED GRANDIS



INCENSE CEDAR

DESIGNS



LOWRY

PRESTON



ROBERTS



3000 (closed arch)







Unlimited design options.



RUNION

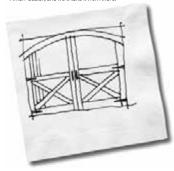


FASTON





Custom designs available. Simply draw your own unique door, give it to your Amarr dealer, and we'll take it from there.



Designs

Design your own look or pick from one of our many designs. Available with closed top section or with windows. Glass choices include Double Strength or Insulated.

Materials

Design your own door. Choose from the finest milled woods. Paintable or stainable wood exterior.

See page 40 for complete specifications.

Decorative Options

Design your own finishing touches with decorative hardware. Popular choices include door knockers, handles, latches, braces, and strap hinges.

Visit www.amarr.com for all hardware options.

CLEAR VERTICAL GRAIN CEDAR



AMARR VISTA VI1000

It's the perfect reflection of your style. The modern industrial look goes residential with the introduction of the Amarr Vista collection. From the outside, these sleek doors perfectly mirror the clean lines and glass expanses of your home's contemporary design. Inside, they transform your garage into a bright and inviting room.

CONSTRUCTION

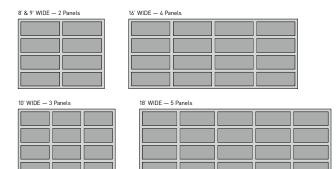



ALUMINUM

An Amarr Vista full view door offers strength and beauty to match the stylish design of your home.

- · 2" thick extruded commercial-grade aluminum frame provides durability, low maintenance and corrosion resistance
- · Tongue and groove section joints and bottom weather seal provide additional protection against the elements
- · Aluminum Strut System does not restrict viewing area and adds strength and durability to doors; available for up to 24' wide doors, when required
- · Available in 21" and 24" section heights; and 18" for odd height doors
- · Wind load options available to meet local building codes
- · Attractive, modern exterior handles (2) included

PANEL CONFIGURATION





WARRANTY

- · 5-year limited warranty on materials and workmanship
- 5-year limited warranty on hardware
- · 5-year limited warranty on finish

See page 41 for complete specifications.

Actual color may vary from samples shown. COLORS

ANODIZE FINISHES



CHAMPAGNE*









SIERRA TAN

BOYSENBERRY

*Special order; longer lead time and price upcharge apply.

PAINT FINISHES (PVDF AND POWDER COAT)















IVORY



SANDSTONE



COLONIAL RED

BURNT SUN



















PEWTER[†]

SAGE BROWN

BEIGE



QUAKER BRONZE

RAL and custom powder coat colors available.

GLASS





OBSCURE

THERMAPRO LOW-E

Glass is tempered and available as single pane or insulated.



FROST







GRAY





BRONZE



‡Laminated, not tempered. Insulated glass not available.

LOUVERED ALUMINUM

OPTIONAL PANELS

ALUMINUM & INSULATED ALUMINUM PERFORATED ALUMINUM



Shown in Clear Anodized.



on ½" centers



Also available in Mill finish.

6 columns of (12) 3"x 3/4" vents on a 4'x 24" panel Shown in White Powder Coat

16' x 7' Amarr Vista with Medium Bronze frame with Whiteout glass



[†]PVDF only; longer lead time and price upcharge apply.



AMARR COASTAL CO3000

Timeless beauty in its element. No matter where you live, the Amarr Coastal CO3000, made with resilient vinyl, seals out the elements and resists dents and rust. No warping, rotting, splitting or cracking. Classic carriage house and traditional designs deliver years of maintenance-free performance. It's a beautiful thing.

CONSTRUCTION



VINYL

Vinyl + Insulation + ABS

- · Solid Vinyl Face for Rust- and Dent-Resistance
- · Solid Vinyl Edges to Seal Out Weather
- · Machine-Carved V-Grooves for Precise Design Detail
- · Environmentally Safe Polystyrene Insulation with laminated ABS thermoplastic backing
- Energy Efficient R-value of 8.16

COLORS

Actual color may vary from sample shown.

STANDARD



LIV RESISTANT WHITE

WARRANTY

- . 1-year limited warranty on materials and workmanship
- · 3-year limited warranty on hardware
- · Lifetime limited warranty on finish

See page 41 for complete specifications.

DESIGNS

TRADITIONAL

HAMPTON





CARRIAGE HOUSE Available with windows

CATALINA













Not available with windows

MONTEREY

TOP SECTIONS

TRADITIONAL Available for HAMPTON, GULFPORT















CARRIAGE HOUSE

Available for CATALINA, HATTERAS, NEWPORT, CLEARWATER, FREEPORT, PORTSMOUTH













^{*} For carriage house doors greater than 10' wide, double arch is standard. Price upcharge applies for a single arch on doors greater than 10' wide.

WOOD SPECIFICATIONS



	AMARR® BY DESIGN AD4000
PANEL DESIGNS	
Carriage House	Unlimited Designs
CONSTRUCTION*	
Wood + Insulation + Wood	•
DOOR THICKNESS	3" (7.6cm)
WOOD BASEPLY OPTIONS	
5/8" MDO Plywood (paint grade only)	•
1/2" Marine Grade Plywood	•
5/8" Incense Cedar	•
5/8" Clear Vertical Grain Cedar	•
5/8" Red Grandis	•
5/8" Mahogany	•
Other materials available upon request	•
TRIM OVERLAY OPTIONS	
5/8" Moisture-and Rot-resistant	•
Extira Exterior Panel (paint grade only)	•
5/8" Incense Cedar	•
5/8" Clear Vertical Grain Cedar	•
5/8" Red Grandis	•
5/8" Mahogany	•
Other materials available upon request	•
OPTIONAL WOOD DISTRESSING	•
SECTION HEIGHT OPTIONS	18", 21", 28" or 32"
POLYSTYRENE INSULATION (1-3/8" thick)	•
R-VALUE	9.0
BOTTOM WEATHER SEAL	•
DECORATIVE WINDOW OPTIONS	
1/8" (0.32cm) Double Strength	•
Insulated	•
OPTIONAL DECORATIVE HARDWARE	•
WIND LOAD¹ AVAILABLE*	•
FIRE RATED DOORS AVAILABLE ²	•
SECTION WARRANTY ³	1 Year

¹ It is your responsibility to make sure your garage door meets local building codes.

Doors are shipped natural. Priming is available for paint grade doors. All doors require finishing on all six (6) sides of each section within two days of receipt of door(s) and prior to installation. Visit amarr.com for finishing recommendations.

HARDWARE SPECIFICATIONS

TRACK: 2" industrial grade galvanized .083 horizontal and vertical track. Standard lift 2SC-15" radius or 2LC-6" low headroom clearance. For doors over 650 lbs, 3" track.

HINGES: Up to 12': Single-end 11ga graduated galvanized. 12' and over:
Double-end 11ga graduated galvanized.

ROLLERS: 2" nylon 10-ball bearing commercial rollers (short stem for up to 12'; long stem for 12' and over).

STRUTS: 3" galvanized struts

COUNTER BALANCE: 10,000 cycle torsion springs,cast aluminum cable drums, 1" diameter 11ga torsion tube. For doors over 650 lbs, solid core steel shaft and coupler if exceeding 151" in length.

FASTENERS: Cadmium plated fasteners (standard) for on-door hardware and securing tracks to jambs. All hinge fasteners are factory installed with concealed bolt heads (under the trim overlay).

OPERATION: Manual push-up. No lock assembly is supplied. Electric openers with 3/4 hp recommended for best possible operation.

Doors available in various heights and widths. Hardware specifications are consistent with doors not exceeding 18' wide and 10' high. Requirements escalate with door size and weight and have limitations. Contact your local Amarr dealer for specific details.

SPECIALTY SPECIFICATIONS



ALUMINUM	AMARR VISTA VI1000
FRAME CONSTRUCTION	2" thick aluminum
SECTION HEIGHTS	21" and 24"; 18" for odd height doors
COLORS	
Anodize	Clear, Champagne, Copper, Medium Bronze, Dark Bronze, Black
Paint	26 standard PVDF colors, 21 standard Powder Coat colors, RAL and custom colors in both PVDF and Powder Coat
Mill	Perforated panel only
GLASS	
Transparent	Clear, Obscure, ThermaPro Low-E
Opaque	Frost, Snow, Whiteout
Tint	Gray, Bronze, Green
OPTIONAL PANELS	Full View, Aluminum, Insulated Aluminum, Louvered, Perforated
WIND LOAD¹ AVAILABLE	•
FINISH WARRANTY ²	5 Years
WORKMANSHIP WARRANTY ²	5 Years
HARDWARE WARRANTY ²	5 Years

VINYL	AMARR COASTAL CO3000				
CONSTRUCTION	Vinyl + Insulation + ABS				
DOOR THICKNESS	1-7/16"				
R-VALUE	8.16				
WINDOW OPTIONS	•				
GLASS OPTIONS	1/8" Clear DSB (Standard), Clear Tempered, Insulated Tempered, Obscure, Insulated Obscure, Insulated				
WIND LOAD ¹ AVAILABLE	•				
WIDTHS AVAILABLE ³	8', 9', 10', 16', 18'				
HEIGHTS AVAILABLE ³	6'6", 7', 7'6", 8'				
SECTION WARRANTY ²	1 Year				
FINISH WARRANTY ²	Lifetime				
HARDWARE WARRANTY ²	3 Years				

¹ It is your responsibility to make sure your garage door meets local building codes.

Amarr by Design Lowry design painted by homeowner



² Optional: Special-designed doors meet guidelines for CA Building Codes for use in Wildlife Urban Interface (WUI). Fire-rated doors with insulated and tempered glass windows available.

³ For complete warranty details, visit amarr.com or contact your local Amarr dealer.

^{*} Optional: Wood-on-steel section construction is available. Some wind load pressures may require wood-on-steel section construction.

² For complete warranty details contact your local Amarr dealer.

Custom widths and heights available.
Upcharge applies.
 For complete color availability visit amarr.com



Our Philosophy. Since 1951, we have successfully raised the standards of quality, value, and dependability in the garage door industry. Today, with the same promise of individual attention and great value for all our customers, we remain committed to offering Amarr products and services that raise those standards even higher.

Entrematic

165 Carriage Court Winston-Salem, NC 27105 800.503.DOOR

www.amarr.com

Entrematic, Amarr, Classica, Stratford and Oak Summit as words and logos are registered trademarks owned by Entrematic Group AB or companies within the Entrematic Group.



Sectional door products from Entrematic may be the subject of one or more U.S. and/or foreign, issued and/or pending, design and/or utility patents.







Visit amarr.com for additional products distributed by Entrematic, including garage accessories and a full line of commercial sectional, rolling slat, and rolling steel doors.

Your Local Amarr Dealer:



