


Power Sector Vision 2050

100% Renewable 100% Sustainable 100% Possible



Gregg Yan / WWF

WWF

WWF is one of the world's largest and most experienced independent conservation organisations, with over 5 million supporters and a global Network active in more than 100 countries.

WWF's mission is to stop the degradation of the planet's natural environment and to build a future in which humans live in harmony with nature, by conserving the world's biological diversity, ensuring that the use of renewable natural resources is sustainable, and promoting the reduction of pollution and wasteful consumption.

IES

Intelligent Energy Systems (IES) is an Australian consulting firm established in 1983 to provide advisory services and software solutions to organisations working in the energy industry. IES specialise in taking systematic approaches to solving problems in energy markets that require consideration of energy policy, legislation, economics, finance and engineering. IES has a proven track record in advising government departments, regulators, system and market operators, transmission companies, generators and retailers in the Asia Pacific region, including Australia, the Greater Mekong Sub-region, Philippines, Singapore and elsewhere.

MKE

Mekong Economics Ltd. (MKE) is a leading economic and socio-economic development and commercial consulting firm active in the Greater Mekong sub-region and Asia-Pacific region. MKE has over 20 years of experience in providing specialist services to international development agencies, non-government organizations and corporate clients.

This project was made possible with the generous support of the MAVA Foundation and the Danish International Development Agency (DANIDA).

Contributors

Editor in Chief & Technical Editor: Jean-Philippe Denruyter

Editorial team for regional and country reports part 1: Thu Trang Nguyen, Thanh Binh Hoang, Lee Poston, Kelsey Hartman, Shoon So Oo, Aung Myint, David Allan, Pierre-Marc Blanchet, Richard de Ferranti, John McGinley, Cam Nhung Pham, Dr. Decharut Sukkumnoed, Khanh Nguy Thi, Trine Glue Doan.

With special thanks for review and contributions from:

Marc Goichot, Kimheak Chhay, Seangly Kheang, Chakrey Un, Khamseng Homdouangxay, François Guegan, Nadim Boughanmi, Ian Lacey, Gordon Congdon, Sasipa Mongolnavin, Susan Roxas, Nakorn Amornwatpong, Tien Dung Huynh, Thuy Quynh Nguyen, Huu Huy Ho, Thanh Nga Nguyen, Marie-Adèle Guicharnaud, Aquapatindra Vanijvarmindra, Ye Min Thwin, Gaurav Gupta, Chris Greacen, Aviva Imhof, David Fullbrook, Kyi Phyo, Chariya Senpong, Suphakit Nuntavorakarn, Tanya Lee, Dr. Sopitsuda Tongsopit, Juhani Klemetti, Thomas Chrometzka, Naing Htoo, Ali Borochoff-Porte, Kate Lazarus, Carl Middleton, Xuan Thang Nguyen, Amornwatpong Khemratch, Rafael Senga, Mattias De Woul, Aurelie Shapiro and Marte Ness.

Partner organisations:

IES Project Team: Stuart Thorncraft, Patrick Wang, Ho Dinh Tham, and PhilipTravill.

MKE Project Team.



Foreword

Lao PDR (Laos) has an opportunity to become a leader in clean, renewable electricity. Renewable energy sources such as sun, wind, water and biomass energy abound on its territory.

Choices made in the coming months and years could lead to seizing opportunities to leapfrog and embrace the best technologies now or to continued overreliance on heavily polluting high carbon fossil fuel power generation, non-sustainable large scale hydropower projects or even to a dependence on risky and costly nuclear power.

Today, about 1 million people do not yet have access to reliable electricity in Laos (IEA, 2015). Laos is currently dependent on hydropower and coal mainly and its Renewable Energy Development Strategy to 2025 follows that trend with the share of non-hydro renewable energies reaching only 10% of the national electricity mix capacity by 2025 (MEM, 2011).

This report shows that another future is possible, where a more diverse mix of renewable sources can meet Lao's electricity demand and export strategy by 2050, with 44.5% of the installed capacity met by sustainable renewable energies by 2025.

By using this amount of renewable energy reasonably and tapping the large energy efficiency potential, it will be possible to reduce very significantly Laos' dependence on fossil fuel or future uranium imports, accelerate access to electricity for all, ensure stable and competitive electricity prices for both domestic use and export for decades to come, increase job creation, especially in rural areas where they are needed in order to prevent massive rural exodus, increase positive cooperation in the region to optimise electricity consumption and production, and reduce environmental and social impacts at all levels. A sustainable high renewable energy uptake approach can ensure electricity cost stability and maintain system security – that is, provide enough electricity at all times to make sure there's never a risk of the 'lights going out'.

In this context, with this report we aim to answer some key questions:

Can Laos achieve a secure, sustainable power sector for all by 2050? Can there be a shift away from plans based mainly on polluting fossil fuels, nuclear power and large hydropower? Can Laos develop an energy efficient power sector built around clean and inexhaustible renewable energy?

We hope that this report will contribute to the debate about our future electricity mix. We strongly believe that renewable energy and energy efficiency will play a major role in our region in the coming years.

Stuart Chapman

Representative, WWF Greater Mekong

Jean-Philippe Denruyter

Energy Specialist, WWF Greater Mekong

Pierre-Marc Blanchet,

Consultant Engineer (Energy and Environment) WWF Greater Mekong

CONTENTS

Foreword	4
A move toward more sustainable energy is desirable	8
The sustainable scenario in a nutshell	22
The advanced sustainable scenario in a nutshell	24
The energy mix and the technologies	25
Challenges and recommendations	31
Where does this take us?	60
References	62

One regional report and five country reports

The Power Sector Vision has been sub-divided in different separate documents. There is a report for each of the countries and one regional report. The regional report presents a summary of the national reports, and discusses regional power sector topics such as grid interconnection.

Defining renewable energy, energy efficiency and sustainable energy

"Renewable energy" is derived from natural processes that are replenished constantly. In its various forms, it derives directly or indirectly from the sun, or from heat generated deep within the earth. Included in the definition is energy generated from solar, wind, biomass, geothermal, hydropower and ocean resources, and biofuels and hydrogen derived from renewable resources" (IEA, n.d.).

"Energy efficiency is a way of managing and restraining the growth in energy consumption. Something is more energy efficient if it delivers more services for the same energy input, or the same services for less energy input." For instance, when a LED uses less energy than an incandescent bulb to produce the same amount of light, the LED is more energy efficient" (IEA, 2016).

"Renewable" does not necessarily mean "sustainable". The location, design, planning, development, construction and operation of power plants and their energy sources (e.g. biomass) will have a strong impact on the sustainability of the project. Special additional caution is recommended for hydropower and biomass projects, which can have severe social and environmental impacts.

Initiatives exist to improve the sustainability of these energy sources. Among those, the World Commission on Dams (WCD) gave enormous learning on hydropower which remains relevant; building on the WCD principles the Hydropower Sustainability Assessment Protocol is a tool that promotes and guides more sustainable hydropower projects¹; the Roundtable on Sustainable Biomaterials² is an independent and global multi-stakeholder coalition which works to promote the sustainability of biomaterials. Their certification system is based on sustainability standards encompassing environmental, social and economic principles and criteria.

It is, however, important to remember that such sustainability schemes will not prevent all negative impacts. Seeking to maximise the use of lower impact renewables, such as wind, solar, or geothermal energy, and reducing usage through energy efficiency, remains a priority.

¹ http://www.hydrosustainability.org/

² http://rsb.org/

A MOVE TOWARD MORE The Greater Mekong countries are DESIRABLE

going through a period of rapid SUSTAINABLE ENERGY IS socioeconomic development, and this is reflected in their power sector's composition.

> The current power mix in Laos, is largely based on hydropower and fossil fuels, with more hydropower and coal plants being planned in the future. Governments understandably seek to meet growing energy needs with low-cost investments, notwithstanding potential long term risks or environmental impacts. However, the answer to their concerns may actually reside in investing in fully renewable and more sustainable energy, moving away from unsustainable production.

Hydro power can have severe social and environmental impacts

Whereas sustainable hydropower can boost economies and help provide energy security, concerns have intensified over the potential cumulative impacts of large dams on the environment, fisheries, and people's livelihoods. For instance, building dams on rivers:

- Impacts the river's natural hydrological flows affecting all users of water resources and ecosystems.
- Blocks fish migration with negative consequences not only on biodiversity but on wild capture fisheries and the immense income they provide to local people and economies at large.
- Blocks sediment and nutrient transfer which causes river bed incision and associated lowering of water tables, erosion of river banks, subsidence of deltas, increasing coastal erosion and salt intrusion, leading to reduction of agriculture and aquaculture vields.
- Often requires people relocation, with negative social consequences as people lose their homes and land.
- Impacts the livelihoods of all river users through changes in water quality.

Each year, a large and diverse fish migration takes place in the Lower Mekong River, when hundreds of species of fish move



For the Lower Mekong alone the fisheries (both wild capture and aquaculture) have been valued at USD 17 bln/year (Mekong River Commission, 2015).

from deep pools to their spawning ground up the river. Up to 70% of commercial fish are long distance migratory species; if this migration is blocked, fish will not be able to reach their spawning grounds and fish yields can be expected to reduce as a consequence (Dugan, 2008).

Fish populations will eventually fall and some species will become extinct. The region's fisheries industry, integral to the livelihoods of 60 million people, may even collapse. "The combined effects of dams already built on tributaries and the loss of floodplains to agriculture is expected to reduce fish catch by 150,000 to 480,000 tonnes between 2000 and 2015" (ICEM, 2010)). For the Lower Mekong alone fisheries (both wild capture and aquaculture) have been valued at USD 17 billion/year (Mekong River Commission, 2015).

In other parts of the world, fish ladders and other engineering techniques have been employed to aid the migration of fish. These rarely work in temperate climate river systems, let alone tropical river systems. No technology has yet been proven to be suitable for the Lower Mekong River because of the sheer amount and diversity of migratory fish. Likewise, while yields from aquaculture are increasing, they cannot replace the region's wild fish stocks. Around 49% of the total animal protein intake of Lao households comes from freshwater fish (29kg/capita/year, on average) (MRC,2013). There are no realistic alternatives to the river as a source of food security and livelihoods -to replace fish protein with domestic livestock protein would require up to 63% more pasture lands and up to 17% more water, exerting even more strain on

forests and water resources. "Tributary dams alone are expected to reduce total fish stocks by 10%–26% by 2030 and dams proposed for the mainstream of the lower Mekong basin could cause a further 60%–70% loss of fish catch." (Orr et al., 2012).


Climate change is already a reality

Even if fossil fuel supplies were infinite, we would have another compelling reason to switch to renewable energy: climate change. For the Greater Mekong, climate change compounds existing and projected threats, affecting the region's people, biodiversity and natural resources. This is likely to have cascading effects: for example, water scarcity leading to reduced agricultural productivity, leading to food scarcity, unemployment and poverty. Among lower Mekong Basin countries, Laos and Cambodia have been identified as the most vulnerable in part because of their limited capacity to cope with climate related risks (Yusuf and Francisco, 2009).

According to the USAID Mekong Adaptation and Resilience to Climate Change Project, by 2050, the average temperature in Laos will increase by up to 3°C, exceeding 44°C in southern Laos' provinces during extreme years and resulting in severe draught episodes by the end of the dry season (March, April). This will seriously jeopardise electricity production from hydropower dams as little water will remain in their reservoirs at the end of a prolonged and harsher dry season (USAID MARCC, 2014).

Already the revenues from the Nam Theun 2 hydropower dam for 2015 have not met the expectations as the water level in the reservoir dropped more than one meter due to lack of rainfall during the year 2015. This resulted in a loss of about USD 2 million in revenue for the government, as it reached only USD 12.7 million in 2015 compared to a USD 14.6 million during the previous year and a USD 14.9 million in 2012 (Vientiane Times, 2016a).

At the same time and contradictorily, global yearly rainfalls will increase in Laos (up to +335 mm/year (+18%) for the province of Khammouan), but concentrated during the rainy season months (May to October). This will result in potential risks of overload for hydropower installations, flash floods from precipitations of more than 100 mm/day during extreme rainfalls) and loss of potential energy storage as this excess of water cannot be stored in reservoirs



By 2050, the average temperature in Laos will increase by up to 3°C, exceeding 44°C in southern Laos' provinces during extreme years and resulting in severe draught episodes by the end of the dry season (USAID)

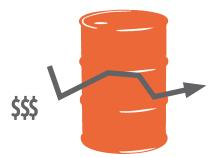
sized for rainfalls more evenly distributed along the year (USAID MARCC, 2014) Reservoirs' size can be increased, but this will result in inflated costs of hydropower projects, more social and environmental impacts and finally higher costs for the electricity produced by those hydropower plants.

In all countries, climate change complicates existing problems. The city of Bangkok is sinking by 5-10 mm each year. Land subsidence and groundwater extraction combined with sea level rise could leave Bangkok under 50-100 cm of water by 2025 (UNEP 2009). Across the region, temperatures are rising and have risen by 0.5 to 1.5°C in the past 50 years. While rainy seasons may contract over parts of the region, overall rainfall is expected to rise. This means more intense rain events when they occur (WWF, 2009). To avoid even more devastating consequences, scientists and over 100 vulnerable countries agree that we must keep eventual global warming below 1.5°C compared to pre-Industrial temperatures (Tschakert, 2015). To have a chance of doing that, global greenhouse gas emissions need to start falling within the next five years, and we need to cut them by at least 80 per cent globally by 2050 (from 1990 levels) – and even further beyond that date.

The global energy sector holds the key. It is responsible for around two-thirds of global greenhouse gas emissions, an amount that is increasing at a faster rate than for any other sector. Coal is the most carbon-intensive fuel and the single largest source of global greenhouse gas emissions. Embracing renewable energy, along with ambitious energy-saving measures, is the best way to achieve the rapid emissions reductions we need.

Oil, gas and coal are unevenly spread in the region and their variable prices are difficult to predict

Supplies of oil and gas are set to decline while our energy demands continue to increase. It is clear that our reliance on fossil fuels cannot continue indefinitely. Some countries in the Mekong are already net fossil fuel importers (Laos, Cambodia, Thailand) while Vietnam is expected to become a net energy importer by 2020 (APERC, 2012). Unpredictable and volatile prices make it difficult to foresee the financial viability of fossil fuel power plants over their lifetime, since they face competition of renewable energy plants with predictable and decreasing prices. Laos has some 910 million tons of coal reserves (lignite and anthracite)



Unpredictable and volatile prices make it difficult to foresee the financial viability of fossil fuel power plants over their lifetime, since they face competition of renewable energy plants with predictable and decreasing prices.





Existing coal plants in Vietnam cause an estimated 4,300 premature deaths every year. If new projects under development are realised, this number could rise to 25,000 premature deaths per year. that are already partly exploited for electricity production at the Hongsa coal power plant, in Xayaboury province. However, there are no natural gas or proven oil reserves to date although some exploration is presently conducted by Salamander Energy and Petro Vietnam in central and southern Laos (MEM, 2013).

Fossil fuels also have impacts on the local communities and the broader environment

Take coal power plants: lifetime impacts of a typical 550-MW³ supercritical coal plant with pollution controls are not negligible. 150 million tonnes of CO2; 470,000 tonnes of methane; 7800 kg of lead; 760 kg of mercury; 54,000 tonnes NOx; 64,000 tonnes SOx ; 12,000 tonnes particulates ; 4,000 tonnes of CO; 15,000 kg of N2O; 440,000 kg NH3; 24,000 kg of SF6; withdraws 420 million m3 of water from mostly freshwater sources; consumes 220 million m3 of water; discharges 206 million m3 of wastewater back into rivers⁴ (US Department of Energy, 2010; EndCoal.org, no date). The costs of externalities associated with coal-fired generation in the US have been estimated at around 18c per kilowatt hour (Epstein et al., 2011). A recent report (Koplitz et al., 2015) indicates that existing coal plants in Vietnam cause an estimated 4,300 premature deaths every year. If new projects under development are realised, this number could rise to 25,000 premature deaths per year.

One should also keep in mind that pollution control mechanisms on coal power plants increase the electricity costs: they can raise the cost of generation to 0.09 USD/kWh (Endcoal.org, no date), thereby making coal based electricity more expensive than many solar and wind parks.

50 million people have no access to reliable electricity in the Mekong region, 1 million of them residing in Laos

This drastically reduces their chances of getting an education and earning a livelihood. Renewable energy sources offer the potential to quickly transform the quality of life and improve the economic prospects of millions. Typically, wind projects and especially solar photovoltaic require less time to build than fossil, large scale hydro or nuclear power plants. Building time can range from less than one month for a solar PV project of 1MW (Tritec Group, 2014) to 3-4 years for fossil fuel plants and much longer (minimum 6 years) for nuclear power plants (EIA, 2015). Solar and wind projects

³ The Hongsa lignite power plant is more than three times larger with its 1,878 MW capacity

⁴ A 0.70 plant capacity factor and a 50-year life span are assumed

enable a fast ramp up of generation capacity; solar PV, wind and pico hydro are also more modular, enabling a large proportion of these people living in very remote areas to benefit from distributed electricity production. Nowadays, distributed solar PV can beat diesel generators economically (Bloomberg New Energy Finance, 2011) and is a viable technology, together with pico hydropower and biomass gasifiers. With 88.7% of households electrified in 2014, Laos has been making rapid progress in bringing electricity to its population, gaining ten points in only four years as only 78.53% of households were connected in 2011 (EdL, 2014). However, Laos is sparsely populated and mountainous, and many remote villages might not get access to electricity before years. Extending the central grid there will probably not make economic sense, as too little population resides in those villages. Off-grid electrification makes perfect economic sense, especially with the price of renewable energies lowering as years pass by (Susanto, 2012).



Nuclear fission produces dangerous waste that remains highly toxic forthousands of years – and there is nowhere in the world where it can be safely stored.

Nuclear is risky and nuclear waste will be dangerous for 10,000 years or longer

For some, nuclear power is seen to be a part of the solution to the energy crisis. It produces large-scale electricity with low carbon emissions – although mining and enriching uranium is very energy intensive and highly polluting as radio-active contamination of villages around uranium mines has been observed in the past as in Areva's uranium mine in Arlit, Niger for instance (EJOLT, 2015).

But we cannot escape the reality that nuclear fission produces dangerous waste that remains highly toxic for thousands of years – and there is nowhere in the world where it can be safely stored. The United States alone has accumulated more than 50,000 tonnes of radioactive waste which it has not yet disposed of securely. According to the US Environmental Protection Agency (no date), it will be 10,000 years or even longer before it no longer poses a threat to public health.

Equally troubling, the materials and technology needed for nuclear energy can also be used to produce nuclear weapons. In a politically unstable world, spreading nuclear capability is a dangerous course to take, not least because every nuclear power station is a potential terrorist target.



Before pouring billions into creating a new generation of nuclear power stations, we need to ask whether that money would be better invested in other, sustainable energy technologies.

The cost overruns and accidents in countries with extensive experience in nuclear power should highlight the risk exposure of countries with little nuclear energy experience and low existing capacity to such risks.

History has shown that nuclear accidents do happen. The most famous are Three Mile Island (Unit 2 reactor, near Middletown, Pa., partially melted down in 1979), due to a combination of personnel error, design deficiencies, and component failures (United States Nuclear Regulatory Commission, 2014a); Chernobyl, Ukraine in 1986 (a surge of power during a reactor systems test destroyed Unit 4 of the nuclear power station) (United States Nuclear Regulatory Commission, 2014b); and Fukushima in 2011 where a tsunami hit the site's reactors (United States Nuclear Regulatory Commission, 2014c); these accidents, with the exception of Three Mile Island, resulted in very significant health and environmental impacts.

Such disasters also cause huge economic impacts that have to be met by government, i.e. the tax payers, since the responsible utilities, whether government owned or not, are unable to cover the expenses.

When all costs are taken into account, including decommissioning, nuclear power becomes an extremely expensive option, as is being illustrated by the current British project at Hinkley Point⁵. Nuclear power plants under construction (European Pressurised Reactors) in France and Finland have seen their projected costs soaring and deadlines long since overrun. Construction began at Olkiluoto 3 in 2005, in Finland, and is not expected to be completed before 2018, nine years late. The estimated cost has risen from 3.6 billion USD to 9.5 billion USD. The company in charge of the project. Areva has already made provision for a 3.0 billion USD writedown on the project, with further losses expected; FTVO and Areva/Siemens are locked in a 10 billion USD legal battle over the cost overruns (Ecologist, 2015; New York Times, 2015); in Flamanville, France, the reactor was ordered in 2006 for a price of ~3.7 billion USD and was expected to start generating electricity in 2012; completion is now scheduled for 2018 and costs are assessed at 11.85 billion USD (Ecologist, 2015; Reuters, 2015a).


Before pouring billions into creating a new generation of nuclear power stations, we need to ask whether that money would be better invested in other, sustainable energy technologies. The cost overruns and accidents in countries with extensive experience in nuclear power should highlight the risk exposure of countries with little nuclear energy experience and low existing capacity to such risks.

⁵ The Government agreed to pay EDF a guaranteed a price of £92.50 per MWh over a 35-year period. The strike price is fully indexed to inflation through the Consumer Price Index. This is more expensive than several solar and wind projects already today.

As Laos just signed a memorandum of cooperation with the Russian company Rosatom for plans to cooperate in the design, construction and operation of nuclear power plants in Laos (World Nuclear News, April 2016), the government should weigh up extremely carefully the pros and cons of this technology and its consequences for their country and their people. It might on one hand bring important quantities of electricity needed for the development of the country, but the risks and consequences shall not be overlooked, as they can be dramatic in case of major incident or accident.

Industrial growth, job creation and economic sense

Energy derived from the sun, the wind, the Earth's heat, biomass, water and the sea has the potential to meet our electricity needs many times over (WWF, 2011), even allowing for fluctuations in supply and demand. We can also greatly reduce the amount of energy we need through simple measures like insulating buildings



against heat or reusing and recycling materials. In this region, where energy demand is still expected to grow rapidly, energy efficiency has great potential to mitigate a significant share of this growth.

Around the world, people are taking steps in the right direction. In 2015, the world invested 329 billion USD in renewable energy, up by 4% compared to 2014 and this was higher than investment in conventional generation (Bloomberg, 2016b). In 2015, solar PV marked another record year for growth, with

an estimated 57 GW installed for a total global capacity of about 234 GW (Bloomberg, 2016a). That is the equivalent of over one billion installed solar modules of 200W each. The installed wind capacity has increased by 64 GW to a total of 434 GW by the end of 2015 (Bloomberg, 2016a). Last year, renewables were responsible for about 7.7 million jobs globally (IRENA, 2015a). Laos would definitely benefit from this job creation, especially in a distributed model where production would be spread over the country and in rural areas in particular. This would curb the massive rural exodus that is happening in Laos (Phouxay, 2010) by generating revenue for villagers working in the sustainable renewable energy sector.

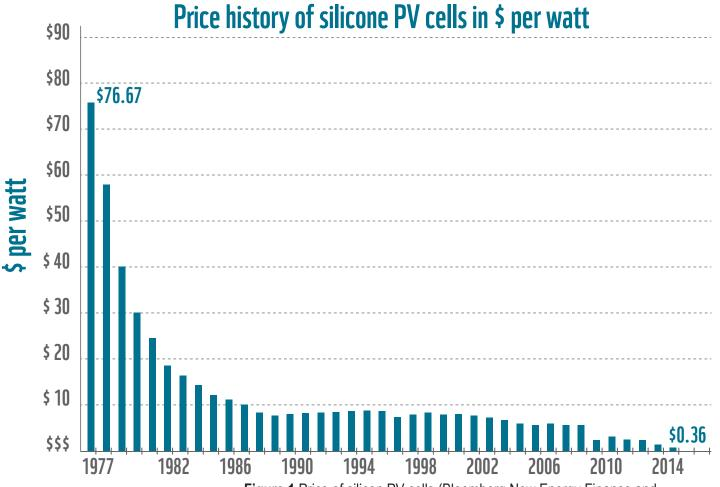


Figure 1 Price of silicon PV cells (Bloomberg New Energy Finance and pv.energytrend.com, no date)

Solar photovoltaic (PV)
power has seen its cost
plunge, making the
technology extremely
competitive. The latest
examples come from
Dubai, where a 260
MW plant will sell solar
electricity at 0.058 US
dollar per kilowatt-hour
(USD/kWh). This is due
to learning curves and
cost reductions across the
supply chain, including PV
cell costs (Figure 1).

More recently in Austin, Texas, project proposals were offering solar electricity at less than 0.04 USD/kWh with support from a federal income tax credit. These cost reductions have led Austin Energy to believe that large scale solar PV prices may come down to below 0.02 USD/kWh in 2020 provided the income tax credit continues. Without the income tax credit, costs could still be lower than 0.04 USD/kWh (Figure 2).

In the New Energy Outlook 2015 report, Bloomberg New Energy Finance said wind is already the cheapest new form of energy capacity in Europe, Australia and Brazil. By 2026, it will be the "least-cost option almost universally". In many countries, individual wind projects are consistently delivering electricity for 0.05 USD/kWh without financial support. These solar and wind costs compare to a range of USD 0.045 to 0.14/kWh or even higher for fossil-fuel power plants (IRENA, 2015b). In fact, this year in India, solar PV could be on par with coal, with major ramifications for coal projects such as those in the Galilee Basin6; Deutsche Bank researchers even expect

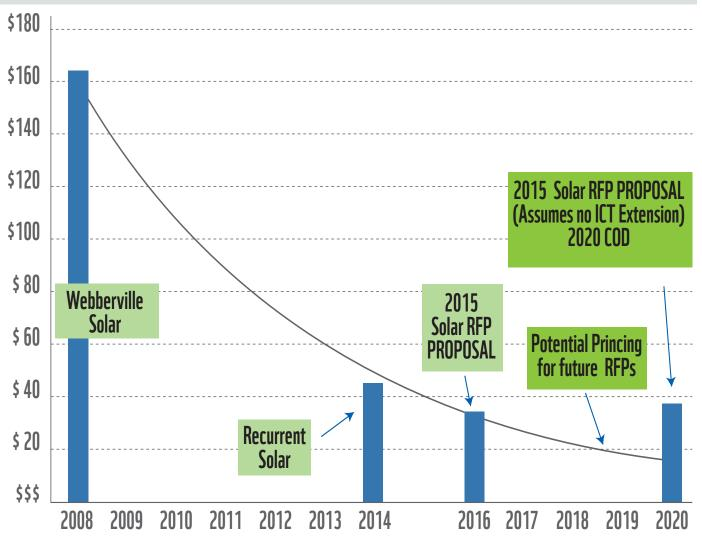
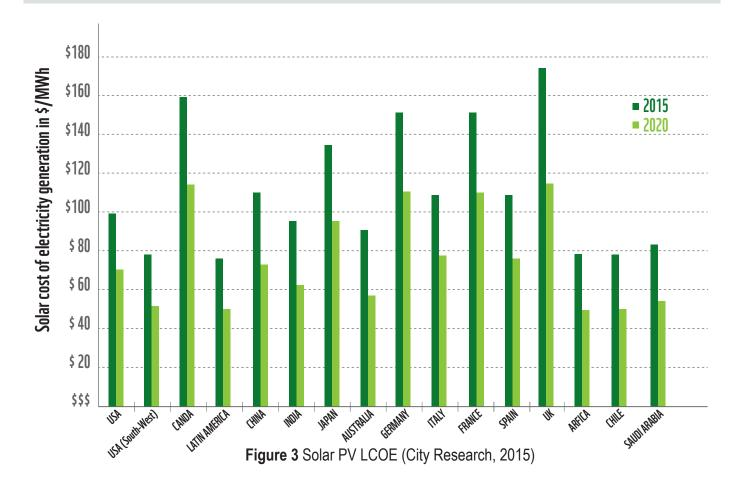


Figure 2 Projected solar PV cost in Austin, Texas (Clean Technica, 2015)

that solar PV could represent 25% of total electric capacity in India by 2022 (Reneweconomy, 2015).

Distributed electricity from renewables has also become more affordable: with decreasing solar PV prices and decreasing battery prices (Figure 4). Deutsche Bank recently called solar and batteries transformational (Reneweconomy, 2015), and a UBS study recently showed that solar and batteries are already cost effective in Australia (Reneweconomy, 2014).

Moreover, current research on batteries is focusing on lowering the cost per stored kWh by using materials more abundant and less environmentally harmful than the conventional lead/acid or lithium-ion technologies. Some technologies using the cheaper, more abundant and harmless carbon, sodium and manganese oxide are already commercialised at costs comparable to conventional lead/acid batteries, but with much higher performances (MIT, 2015). While currently very low fossil fuel





prices may moderate some of these trends the direction is clear: increasingly, new investment will be in sustainable renewable generation rather than in fossil fuel generation. The Brazilian wind sector provides interesting insights on technology costs in countries starting recently with renewables: capacity auctions in 2009 resulted in projects selling wind energy at about 0.1 USD/kWh, but the price progressively decreased at each subsequent auction, to result in a price in 2011 of 0.07 USD/kWh and 0.052 USD/kWh in 2014 (ABEEólica, 2015).

Projections show conclusively that within a few years, wind and solar electricity will be competing with fossil fuel power plants in the countries of the Mekong region (including coal) while providing price certainty for the next 20-25 years without causing pollution. These countries could join the group of countries that have chosen to modernise their power sector and use modern technologies rather than old fashioned polluting power plants. These quickly decreasing renewable energy prices also mean that any new long term power project based on coal, gas, large hydro or nuclear may be a stranded economic asset in the next 10 or 15 years. Several companies are realising this now and divesting from coal, gas, oil and nuclear. This is very true for the case of Laos that continues to invest massively into large scale hydropower mainly for export

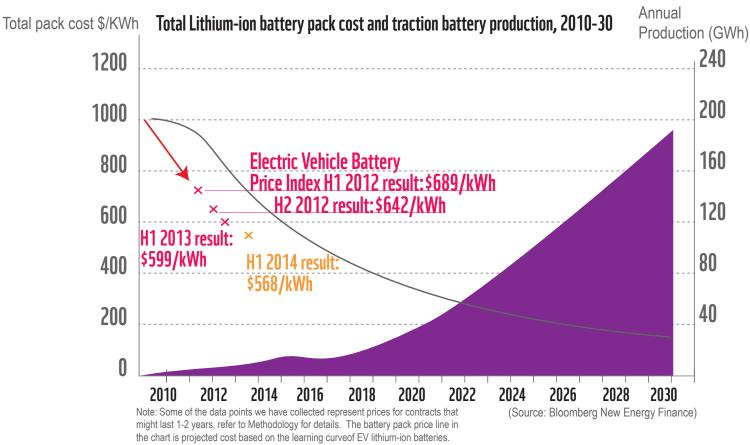


Figure 4 Battery costs (Bloomberg New Energy Finance, no date)

with more than 60 projects under construction or approval stage (Vientiane Times, 2016b). Unfortunately, Laos might not be able to sell the electricity produced by these projects to foreign customers as those will be able to purchase electricity from other more sustainable renewable energies and at a cheaper price, whether on their own territory or from other suppliers than Laos that would have invested in those technologies instead of large scale hydropower.

Some countries are leading in renewable energy development (Table 1): Denmark is now producing 40% of its electricity needs with wind energy. Wind power also met more than 30% of electricity demand in Scotland and 20% in Nicaragua, Portugal, and Spain. Solar PV reaches nearly 8% of the electricity supply in some European countries: 7.9% in Italy; 7.6% in Greece; 7% in Germany. It is not uncommon to see solar PV projects of over 200MW in countries like China or India. 100% renewable energy and electricity goals are being explored and deployed at the national level in countries such as Cabo Verde, Costa Rica, and Denmark (REN21, 2015). Germany is an interesting case, with serious electricity production from solar PV, wind, biomass and hydropower. The following table summarises how the different technologies together contributed to 31% of the electricity production in the country during the first half of 2015 (Fraunhofer ISE, 2015).

19

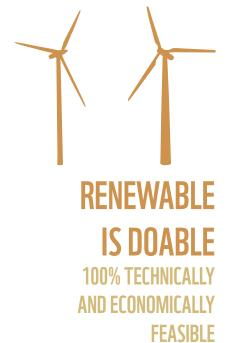
Country/Region	Share of wind in electricity production
Denmark	42%
Scotland	>30%
Nicaragua	>20%
Portugal	>20%
Spain	>20%

Table 1	share o	f wind in	electricity	production
---------	---------	-----------	-------------	------------

Renewable electricity					
production in Germany					
(TWh) during the first half					
`of 2015					
18.5	TWh	PV			
40.5	TWh	wind			
23.4	TWh	biomass			
11.9	TWh	hydro			

In parts of Asia, the renewable electricity sector is moving fast as well: China and Japan were the top two solarPV markets in 2014 in the world; the Philippines and Indonesia are the second and third largest geothermal power generators in the world, respectively; and South Korea leads in tidal barrage energy. China has installed over 80% the world's solar water heater (SWH) capacity in recent years and currently hosts around two thirds of the global total (REN21, 2015).

But in the countries of the Mekong the pace of change is slow. Despite the fact that the government of Laos is not subsidising fossil fuels (IISD, 2015), government subsidies and private investments in fossil fuels in other countries in the Mekong region still vastly outweigh those in renewable energy and energy efficiency, even though the latter would give a far greater long-term return. Many building and factory designs follow old-fashioned, energy-inefficient designs locking in energy inefficiency such as air conditioning for decades to come. Lack of awareness, training, regulation, incentives, financial mechanisms for energy efficiency and renewables is stifling the much needed development of these industries.



100% possible

The Sustainable Energy Scenario (SES), which forms the second part of this report, is the most ambitious and detailed analysis of its kind to date in the region. It demonstrates that it is technically feasible to supply everyone in 2050 with the electricity they need, with nearly 100 per cent of this coming from renewable sources. Large hydropower would not produce more than 21 per cent of the electricity we need, thereby keeping future hydro impacts in check. Such scenario would reduce carbon emissions by about 93 per cent⁷.

⁷ Carbon emission reduction calculations have not taken into account dam emissions or biomass emissions, which can be significant depending on project design and management practices.



The task ahead is, of course, raising major challenges. However, the scenario IES has mapped out is practically possible. It is based only on the technologies the world already has at its disposal, and is realistic about the rate at which these can be brought up to scale. Although significant investment will be required, the economic outlay is reasonable. Cumulative investments in power plants and energy efficiency are about 20 per cent lower in the Sustainable Energy Scenario (SES) compared to the Business as Usual Scenario (BAU) if exports are not taken into account. If exports are included, cumulative investments are about 57% higher in the SES. However, cumulative operating costs (including fuel costs) are much lower in the SES than in the BAU and in fact, the difference between total net costs in the BAU and SES scenario is close to zero. Both scenarios (with electricity exports included) would require yearly net investments equivalent to about 4 per cent of GDP, with a peak at 5.5% around 2030.



The SES and ASES scenarios have long term Levelised Costs of Electricity (LCOE) which are not substantially greater (in the order of 1c per kWh) than those under BAU. Moreover, the LCOE has been calculated based on generation CAPEX and OPEX solely and BAU involves additional grid transmission and distribution costs. Also, externalities such as health impacts or social or environmental impacts have not been taken into account: research in six different locations in the US by Buonocore et al. (2015) shows health impacts alone can cost between 0.014 and 0.17 USD/kWh. Additional grid and external health costs under BAU would, at a minimum, offset the minor difference in electricity costs under the SES/ASES and BAU scenarios.



The SES accounts for projected increases in population and increased economic wealth – it does not demand radical changes to the way we live.

The scenarios detailed by IES for this report are not the only solution, nor are they intended to be a prescriptive plan. But in presenting the scenarios, we aim to show that a fully renewable energy future is not an unattainable utopia. It is technically and economically possible, and there are concrete steps we can take – starting right now – toward achieving it.

THE SUSTAINABLE ENERGY SCENARIO (SES): SCENARIO IN A NUTSHELL

In 2050, electricity demand will be 8 to 9 times higher than today in Laos. It is, however, about 21 per cent lower than what would happen in BAU. Although population and economy continue to rise as predicted, ambitious energy-saving measures allow us to do more with less. Industry uses more recycled and energy-

efficient materials, buildings are constructed or upgraded to need minimal energy for heating and cooling, and there is a shift to more efficient forms of transport. If exports are included, in 2050 electricity production will be about 16 times larger than today in the SES. This is actually 28% higher than in the BAU. Laos can be an important electricity export country based on sustainable sources, like wind and solar power.

All people have access to electricity by 2030, through grid connected or off-grid solutions. Wind, solar photovoltaic (PV), concentrating solar power (CSP), biomass, and hydropower are the main sources of electricity, with some geothermal electricity being produced as well. Some coal remains in the system (2%). These coal plants are, by then, old plants that will be replaced a bit later than 2050, unless economics dictate them to be mothballed before, due to their high electricity prices compared to other, renewable technologies.

Because supplies of wind and solar photovoltaic power vary, "smart" electricity grids have been developed to store and deliver energy more efficiently, with pump and battery storage. 48 per cent of the electricity comes from variable sources (solar PV, wind, run of the river hydro) while the rest comes from less variable sources, such as biomass, CSP with storage, geothermal and hydropower dams. Seasonality still affects hydro and biomass, though.

Due to its environmental and social impacts, the contribution of hydropower is limited. This means that minimal large hydro is added to the mix beyond what is already being built or in final development plans today. Micro-hydro is included in the run of the river plants, representing in total about 6 per cent of the generation mix.



Solid biomass and biogas electricity are used carefully and provide about 21 per cent of the total electricity mix. According to ADB (2015) and our own calculations there are 130 million tonnes of agriculture residues and 24 million tonnes of dry matter from livestock available yearly, for biomass and biogas production purposes.

This potential is assumed to grow in line with agriculture growth projections. The SES scenario uses maximum 75 per cent of this potential year on year until 2050. Around 2035, during the peak of biomass consumption in SES, an additional 12 million tonnes of biomass has to be found. This excess need goes down to nearly zero in 2050. In order to fulfil this additional need, it is expected that forestry residues become available, and that biomass that is used today for cooking is being freed up (within sustainable limits) for electricity production.

Human waste has not been included in these calculations. In fact, human waste can be collected through sewage systems and can be used to produce biogas. In the Greater Mekong, we calculated human waste biogas could satisfy nearly half of all the scenario's bioenergy needs, although estimates vary widely. It should be a priority to exploit this potential⁸.

If any additional bioenergy plantations are required, careful landuse planning and better international cooperation and governance are essential to ensure we do this without threatening food and water supplies or biodiversity, or increasing atmospheric carbon.

By 2050, we save nearly 200 million USD per year through energy efficiency and reduced fuel costs compared to a 'business-as-usual' scenario. But increases in capital expenditure are needed first — to install renewable energy-generating capacity, modernize electricity grids, transform goods and public transport and improve the energy efficiency of our existing buildings. Our investments begin to pay off around 2025, when the savings start to outweigh the costs.



8 Calculations based on a method provided by UNU-INWEH (2015)

THE ADVANCED SUSTAINABLE ENERGY SCENARIO (ASES): SCENARIO IN A NUTSHELL

The ASES would take more visionary leadership and a more aggressive energy approach, including decommissioning fossil fuel plants early The ASES is based on bolder assumptions regarding technology cost decreases, energy efficiency, demand response, electrification of transport etc. As a result, the power sector becomes entirely fossil free by 2043, reducing carbon emissions to virtually zero. Solar PV and wind play a bigger role than in SES, as well as battery storage, and biomass is reduced in the technology mix. Investments are about 17% lower than in SES due to lower solar and wind technology costs. While it is relatively obvious that solar and wind capital costs will decrease, it is more difficult to assess precisely how quickly. Predicting the cost of fossil fuels is also difficult.

Advanced Sustainable Energy Scenario

Having two scenarios, SES and ASES, to compare with BAU, enables us to better understand the implications of societal and technological choices. Both the SES and ASES scenarios are described in part B of this report, however, only the SES scenario will be discussed further below.



AND THE TECHNOLOGIES

THE ENERGY MIX For the last decades, Laos has seen its power generation sector as a way to generate income for the country, as nearly 90% of the production is exported, mainly to Thailand and Vietnam. Hydropower has been chosen as the main means to achieve


this, resulting in 80% of the electricity generated in Laos coming from hydropower dams and 20% from coal, since the opening of the Hongsa coal power plant in early 2015. Other renewable energies are only at beginning stage. The 2025 Renewable Energy Development Strategy (Ministry of Energy and Mines, 2011) suggests only 10% of installed capacity, distributed between solar, wind and biomass sources. Large-scale hydropower would continue to be developed (more than 70 projects are currently under construction or approval phase). Under the SES, large scale hydropower is much more restrained, to the benefit of more sustainable and less impactful other renewable energies that will represent all together about 77% of the electricity generation in 2050, with fossil fuels almost entirely phased out by then.

Not all renewable energy sources are sustainable. Without strict sustainability safeguards, hydropower and biomass power can have significant environmental and social impacts. Even solar, wind or geothermal plants need to be properly planned to avoid impacts, but in general impacts are low. For these reasons, this scenario favours solar, wind and geothermal power whenever possible.

The SES takes into account each resource's potential although it limits the use of dams and biomass due to the potential negative impacts of those technologies, and due to the need to keep biomass for other purposes; the scenario takes into account GDP growth rates, and other constraints and opportunities such as availability of grids, variability of wind and solar sources, economic aspects. Technological breakthroughs, market forces and geographic location will all influence the way renewable energies develop and are deployed, so the final energy breakdown could well look very different.

Solar energy

The sun provides an effectively unlimited supply of energy that we can use to generate electricity and heat. At the moment, solar energy technology contributes very little of the total electricity



Solar power can provide at least 30 % of electricity needs in Laos by 2050.

supply in Laos, but this proportion can grow fast. In the SES, solar energy supplies around 30 per cent of our total electricity by 2050.

Solar energy provides light, heat and electricity. Photovoltaic (PV) cells, which convert sunlight directly into electricity, can be integrated into devices (solar-powered calculators have been around since the 1970s) or buildings, or installed on exposed areas such as roofs. Solar PV can be grid-connected, but can also generate power in rural areas, islands and other remote places "off-grid". In the SES, solar PV would contribute about 22% of all electricity needs in Laos, with potential reaching up to 8 kWh/m²/day in the south in the months of December and January. We estimate that this would require less than 0.1 per cent of the country's total land mass. Since many of these solar modules will be installed on existing buildings, the additional land need for solar PV is even lower.

Concentrating solar power (CSP) uses mirrors or lenses to focus the sun's rays onto a small area – for example to heat water, which can be used to generate electricity via a steam turbine or for direct heat. The same principle can be used on a small scale to cook food or boil water. Solar thermal collectors, which absorb heat from the sun, already provide hot water to thousands of households in the region and enable households to reduce their electricity or gas bill. Unfortunately, this option is totally under-used at the moment in Laos and needs to be developed quickly in order to save electricity used today for that purpose. One obvious challenge in adopting high levels of solar power in the generation mix is that supply varies. Photovoltaic cells don't function after dark – although most electricity is consumed in daylight hours – and are less effective on cloudy days. Solar electricity can be combined with other renewable electricity sources, however, to reduce the impacts of this variability. Moreover, energy storage is improving: CSP systems that can store energy in the form of heat (which can then be used to generate electricity) for up to 15 hours exist (CSP Today, no date)9. In the SES, CSP would contribute about 8% of all (CSP Today, no date)9. In the SES, CSP would contribute about 8% of all electricity needs in Laos.

⁹ The 20 megawatt GemaSolar power tower in Spain designed by SENER has 15 hours of full-load storage.



Wind power can provide at least 19 % of the country electricity needs in Laos by 2050.

Wind energy

Wind power currently supplies a tiny share of the electricity in the region, while high shares of wind power are possible. In Denmark, wind already accounts for 42 percent of the country's electricity production. In Jutland and on Funen, 2 Danish regions, wind power supplied more electricity than the total region's consumption during 1,460 hours of the year (ENERGINET.DK, 2016). In the SES, wind could meet 19 per cent of Laos' needs by 2050.

Although wind farms take up large areas and have a visible effect on the landscape, their environmental impact is minimal if they are planned sensitively. When turbines are sited on farmland, almost all of the land can still be used for grazing or crops. Unlike fossil fuel and nuclear power plants, wind farms don't need any water for cooling.

Geothermal energy

The ancient Romans used the heat from beneath the Earth's crust to heat buildings and water, but only relatively recently have we begun to rediscover its potential. When temperatures are high enough, geothermal energy can be used to generate electricity and local heating, including high-temperature heat for industrial processes. Unlike wind or solar power, which vary



with the weather, geothermal energy provides a constant supply of electricity. Iceland already gets a quarter of its electricity and almost all of its heating from its molten "basement". In the Philippines, geothermal plants generate 14 per cent of total electricity (Bertani, 2015). In Laos, the SES suggests less than 1 per cent of electricity production by 2050.

Exploiting geothermal resources will undoubtedly affect the land and the people who

live in the surrounding area. Geothermal steam or hot water used for generating electricity contains toxic compounds, but "closed loop" systems can prevent these from escaping. If sites are well chosen and systems are in place to control emissions, they have little negative environmental impact. In fact, because geothermal plants need healthy water catchment areas, they may actually strengthen efforts to conserve surrounding ecosystems¹⁰.

The energy mix and the technologies



WWF's "Ring of Fire" programme is supporting Indonesia, the Philippines, Malaysia and Papua New Guinea to develop their geothermal potential in a sustainable way. The programme's vision is to increase the countries' geothermal capacity threefold by 2020, through green geothermal investment in the range of €18−40 billion. It will create 450,000 extra jobs compared to coal by 2015 and 900,000 by 2020.



Hydropower is currently the country's largest power source, providing 80 per cent of all electricity production.

Hydropower

Hydropower is currently the country's largest power source, providing 80 per cent of all electricity production. Large-scale hydropower dams store water in a reservoir behind a dam, then regulate the flow according to electricity demand. Hydropower can provide a relatively reliable source of power on demand, helping to balance intermittent sources like wind and solar PV. In fact, solar PV and wind can also help balance the variability of hydro, since its output is reduced during the dry season, while solar output increases during the dry season.

However, with the exception of pico or micro-hydropower, hydropower can have severe environmental and social impacts. By changing water flow downstream, dams threaten freshwater ecosystems and the livelihoods of millions of people who depend on fisheries, wetlands, and regular deposits of sediment for agriculture. They fragment habitats and cut fish off from their spawning grounds. Creating reservoirs means flooding large areas of land: 40–80 million people worldwide have been displaced as a result of hydroelectric schemes (International Rivers, 2008). In fact, the fact that current hydropower projects are included in the SES does not mean that WWF or its partners condone any specific existing dam. But since they have been built, they are part of the suggested power mix in the SES and include the projects already committed that can't be overlooked. It may well be that some of those dams will be decommissioned early to make way for more sustainable solutions.

The SES reflects these concerns by reducing the increase in hydropower compared to current business as usual plans. Hydropower with dams would provide 21 per cent of our electricity in Laos in 2050, representing an increase in capacity of about 2.5 GW compared to today. 1.3 GW of hydro run-of-the-river¹¹ schemes are included as well. New hydropower schemes would need to

respect stringent environmental sustainability and human rights criteria, and minimize any negative impacts on river flows and freshwater habitats. A separate report (Grill and Lehner, 2016) presents an analysis of the indicators 'degree of hydrological flow regulation' and 'degree of river fragmentation' caused by hydro dam scenarios.



Bioenergy

Energy from biomass – materials derived from living or recently living organisms, such as plant materials or animal waste – comes from a large range of sources and is used in many different ways. Wood and charcoal have traditionally provided the main source of fuel for cooking and heating for millions of people in the Mekong region. Agricultural waste such as rice husk has been used for energy purposes, for instance in briquettes or pellets to replace charcoal, or in biogasifiers to produce electricity. More recently, biofuels have begun to replace some fossil fuels in vehicles.

In Laos, biomass is not currently a major source of power generation but is the primary source for general energy use (68% of total energy supply in 2014) as wood (56%) and charcoal (12%) are traditionally used for cooking and heating (Ministry of Energy and Mines, 2014). Power generation sourced from biomass includes two small utility-scale generation facilities (totalling 23 MW) in Savannakhet (Mitlao Sugar) and Attapeu provinces respectively, which use sugar cane waste (bagasse).

In principle, biomass is a renewable resource – it's possible to grow new plants to replace the ones we use. Greenhouse gas emissions are lower than from fossil fuels, provided there is enough regrowth to absorb the carbon dioxide released and good management practices are applied. Bioenergy also has potential to provide sustainable livelihoods for millions of people. However, if produced unsustainably, its environmental and social impacts can be devastating. We need comprehensive policies to ensure bioenergy is produced to the highest standards. The SES tries to favour alternative non-biomass renewable electricity resources wherever possible, as bioenergy competes with several other energy and non-energy uses: examples include liquid biofuels for aviation, shipping and long-haul trucking; charcoal for cooking; some industrial processes, such as steel manufacturing. In Laos, the SES suggests that 21 per cent of electricity would come from biomass in 2050.

A significant proportion of the biomass electricity needs in the SES is derived from products that sometimes go to waste. These include some plant residues from agriculture and food processing; sawdust and residues from forestry and wood processing; manure; and municipal waste. Using these resources up to a sustainable level has other environmental benefits – cutting methane emissions and water pollution from animal slurry or reducing the need for landfill. But part of these residues need to be left in the field for nutrient recycling.

In fact, the biomass needed to fulfil the electricity needs outlined in the SES would amount to 154 million tonnes, agriculture residues and livestock waste combined. This represents maximum 75% per cent of the total amount of agriculture residues and livestock waste currently available each year. An additional 12 million tonnes would come from forestry residues, dedicated biomass plantations or biomass that is freed up through reduction of wood needs for cooking in the region.

A possible long-term alternative source of high-density fuel is algae. Algae can be grown in vats of saltwater or wastewater on land not suitable for agriculture. Large-scale cultivation of algae for biofuel is currently in development. Algae have not been included in this study due to lack of data. However, they may well contribute to the future energy mix. In WWF's global energy study, "The Energy Report" (WWF, 2011), algae were contributing a bit less than 20 per cent of the total biomass used in the energy sector.



CHALLENGES AND The IES analysis shows that the region can technically meet its electricity needs from technically meet its electricity needs from RECOMMENDATIONS renewable sources by 2050. But it throws up some challenges – and not just tochnic up some challenges – and not just technical ones. The social, environmental, economic and political issues this report raises are

> equally important. On the technical side, key factors will enable the region to meet its energy needs from renewable sources. We need to rationalise demand by improving energy efficiency, and by reducing wasteful use of energy. Because electricity and heat are the forms of energy most readily generated by renewables, we need to maximize the use of electricity and direct heat and minimise the use of liquid and solid fuels, with improvements to electricity grids¹² to support this. We need to optimise the use of resources at regional level and exchange electricity. And with current technological developments, we should seriously consider distributed electricity

systems at a significant level.

A sustainable energy future must be an equitable one. Its impact on people and nature will greatly depend on the way we use our land, seas and water resources.

Moving to a renewable future will mean rethinking our current finance systems. It will also require innovation.

Local, national and regional governance will need to be greatly strengthened to secure an equitable energy future. We need regional cooperation and collaboration.

These challenges are outlined on the following pages that provide both high level recommendations applicable at regional level and more specific recommendations applicable at country level, Laos for our case.

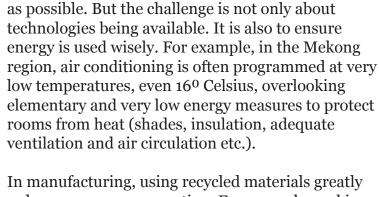
¹² Whether at the large scale, small scale (micro-grids) or meso-grid level (DNV-GL, 2014

Energy
Conservation
How can we do more
while using less
energy?

Under the SES, Laos electricity demand in 2050 is 21 per cent lower than the "business as usual" scenario. It still represents 8 to 9 times current consumption. These improvements come from using energy as efficiently as possible. We do assume that, over the next 20 to 35 years, Laos will reach an energy efficiency level similar to South Korea, Hong Kong, Japan, or Singapore, depending on the economic sector. In fact, it may well be that we still overestimate future electricity demand in our scenarios, since both new more energy efficient technologies will become available and awareness on energy conservation will grow over time.

Energy conservation is one of the prerequisites of a future powered by renewables – we will not be able to meet the needs of our people if we continue to use it as wastefully as we do today. It's the single most important element in the SES.

In every sector, solutions already exist that can deliver the massive energy savings we need. The challenge is to roll them out as soon

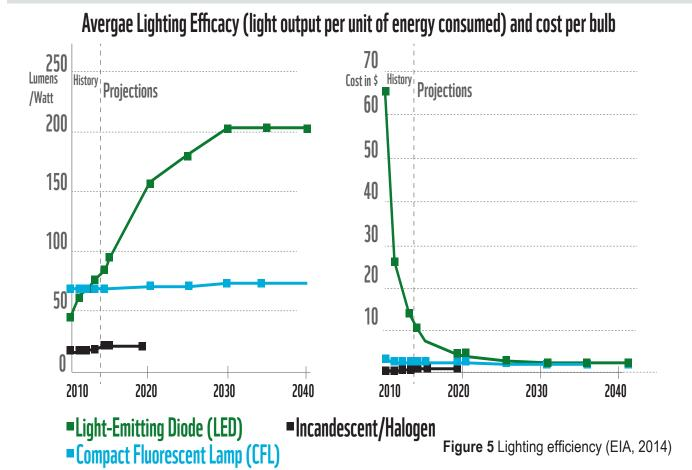




In manufacturing, using recycled materials greatly reduces energy consumption. For example, making new products from recovered aluminium instead of primary aluminium cuts total energy use by more than two-thirds. Stocks of materials that take a lot of

energy to produce, such as glass, steel and aluminium, have grown over the past decades, making recycling and reusing materials increasingly viable. Finding alternatives to materials that take the most energy to produce, such as cement and steel, will mean further energy savings.

Product design also has considerable implications for energy use. Making cars with lighter (although not weaker) frames, for example, reduces both the need for energy-intensive steel in manufacturing and their fuel consumption. Electric vehicles



are inherently more energy efficient than vehicles with internal combustion engines, even if the electricity comes from combustion-based power plants. The efficiency of energy-hungry appliances like fridges, washing machines and ovens is improving all the time. Considering life cycle costs, and avoiding "disposable manufacturing strategies" for goods is critical. Policy rulings on energy efficiency standards for goods, will have enormous impact given appliance technology improvements.

The world already has the architectural and construction expertise to create buildings that require almost no conventional energy for day-lighting, heating or cooling, through airtight construction, heat pumps and sunlight. With built-in energy generation systems, such as solar PV, they can even produce more energy than they use.

At the same time, we need to radically improve the energy efficiency of our existing buildings. We could reduce heating and cooling needs by insulating walls, roofs and ground floors, replacing old windows and installing ventilation systems. Local solar thermal systems and heat pumps would fulfil the remaining heating, cooling and hot water needs. Lighting efficiency is an obvious example of quick efficiency gains (Figure 5).

The transport sector could transition quickly towards reliance on electricity, with significant supply and storage implications for the electricity sector. While the further development of trains, preferably electric, is a necessity, car transport is about to be transformed through technology and social change. Several manufacturers are selling or actively developing electric models, including less conventional companies such as Google and

allegedly Apple.



Toyota has recently announced that their fleet would emit nearly zero carbon by 2050 (BBC, 2015) and Volkswagen has made similar announcements after the emission scandal that hit the car manufacturer. This can not only change the way we use and energise our cars, but it also represents a huge opportunity to store electricity and affect grids and home

electricity systems. At the same time, new car sharing and personal mobility initiatives like Uber combine the use of smart phones, electronic payment and cars in order to provide mobility services. If this is combined with driverless cars such as the ones developed currently by various companies, it means that owning a car in the city may be a thing of the past very soon. The more energy we save, the easier the task of moving to a renewable energy future will become. It's one area where everyone can play a part.

What now?

- » The Lao government, through the Institute of Renewable Energy Promotion (IREP), under the Ministry of Energy and Mines (MEM) has yet to develop a comprehensive and ambitious national policy, strategy and action plan on energy efficiency and conservation (EEC) that will promote energy savings in all economic sectors (industry, commercial, construction, residential, agriculture/rural electrification).
- » At present, the country does not have any manufacturing facility to produce RE/EEC technology equipment/applications. Laos has not yet established the testing laboratories for quality control of the goods imported from neighbouring countries in terms of energy efficiency and relies on regulations (IEC in particular) applied in the countries producing those imported goods. Testing facilities

must be developed in order to test imported equipment and future RE/EEC equipment/applications to be produced in Laos.

- » The building construction code needs to be upgraded in order to include compulsory measures to save energy, such as thermal insulation, better use of daylight, shadings, water heating using solar sources, production of electricity on site, etc.
- » We must introduce legally binding minimum efficiency standards for all products that consume energy, including buildings, along the lines of the Japanese "Top Runner" scheme and the European EcoDesign requirements. Governments, companies and experts will need to agree on the standards, which should be monitored and strengthened over time.
- » Energy conservation should be built into every stage of product design. Wherever possible we should use energy-efficient, highlydurable and recyclable materials. Alternatives to materials like cement, steel and plastic that take a lot of energy to produce should be a focus for research and development.

For the rural cooking energy sector, which in Laos still relies heavily on solid fuels, management of wood dryness and fuel stove efficiency will remain important for perhaps

> » We should adopt a "cradle to cradle" design philosophy, where all of a product's components can be

reused or recycled once it reaches the end of its life.

» For the rural cooking energy sector, which in Laos still relies heavily on solid fuels, management of wood dryness and fuel stove efficiency will remain important for perhaps 20-25 years. Solid fuel storage, management and stove efficiency remain only partially addressed. Scenarios using electric cooking as a replacement of wood as a renewable, sustainable cooking fuel need further evaluation and review in light of the overall planning decisions.

» We need strict energy-efficiency criteria for all new buildings, aiming toward near-zero energy use, equivalent to "Passive House" standards. Retrofitting rates must increase fast to improve the energy efficiency of existing buildings. Governments must provide legislation

BIOGAS PLANT

- » Substantial investment is needed in public transport to provide convenient and affordable energy-efficient alternatives to private cars. We particularly need to improve rail infrastructure: high-speed electric trains, powered by electricity from renewable sources, should replace air travel over distances of 1000 km or less, and a greater proportion of freight should be delivered by rail. In cities, car sharing systems should become the norm. Smart applications enable to do this comfortably and efficiently today.
- » In the industry sector, mandatory periodical energy audits for establishments consuming over 300 toe per year; technical assistance in examining energy efficiency measures at the level of industrial processes and installations (boilers, compressed air engines, cold production, etc.); prior consultation obligation (evaluation of the project's energy efficiency by an approved certification) for new industrial projects consuming more than 600 toe a year are measures that can help improve energy efficiency.
- » Individuals, businesses, communities and nations all need to be more aware of the energy they use, and try to save energy wherever possible. Driving more slowly and smoothly, buying energy-efficient appliances and switching them off when not in use, turning down heating and air conditioning, and increased reusing and recycling are just some ways to make a contribution. Education should start at the school level and through media. The negawatt approach provides a good example of how to systematically approach energy efficiency.
- » Consumers and retailers can put pressure on manufacturers to be more energy efficient through their buying choices. WWF has helped to develop www.topten.info, an online search tool that identifies the most energy-efficient appliances on the market in several countries. Discerning buyers can compare energy-efficiency ratings for a growing number of items, including cars and vans, household appliances, office equipment, lighting, water heaters and air conditioning.



Efficiency could help reduce electricity needs by over 20% in Laos by 2050.

Definition: consumed energy energy.

The Negawatt This common sense approach facilitates the discovery of a new, **Approach** hidden but huge resource. The "production" potential of negawatts is higher than half of the current world production of energy with currently available and reliable solutions offering *negawatts* numerous related benefits: absence of pollution, decentralisation, represent non- creation of jobs, responsibility, solidarity, peace, etc.

thanks to a more The "NegaWatt approach" can be broken down into 3 phases:

- efficient and waste 1. cutting energy waste at all levels of organisation in our -conscious use of society and in our individual behaviour to eliminate careless and expensive waste;
 - 2. improving the energy efficiency of our buildings, means of transport and all the equipment that we use in order *Concept:* to reduce losses, make better use of energy and increase consuming possibilities;
 - better instead of 3. finally, production using renewable energy sources, which producing more. have low impact on our environment.

Benefits: Breaking with the practice of risks and inequality means a fourfold or fivefold reduction ("Factor 4 or 5") in our greenhouse gas emissions, eliminating our waste and accelerating our transition to energy efficiency and renewable energy.

Negawatts therefore characterise non-consumed energy thanks to a more efficient and waste-conscious approach to energy use. This new approach gives priority to reducing our energy needs, without affecting the quality of life: better consuming instead of producing more. (Association Negawatt, no date)

Renewables, electrification, grids and storage


Renewable sources could provide unlimited power. but how do we switch onto them?

The SES depends heavily on increasingly using electrical power, instead of solid, gaseous and liquid fuels.

Using more renewable electricity presents several challenges. Firstly, of course, we need to generate it. That will mean massively increasing our capacity for producing power from the renewable resources with the least environmental impact – through wind, solar, biomass and geothermal power technologies in particular. We will need to combine large-scale renewable power plants with distributed power systems, using for instance solar PV connected to the grid, or off-grid or as part of small and meso-grids.

We are going to need investment to extend and modernize electricity grids to cope with increased loads and different energy sources. We need to transmit power efficiently from wind turbines, solar parks, biomass plants or remote geothermal plants to factories and urban centres – while minimizing the impact of new power lines or subterranean cables. Efficient regional networks will also help to balance variable renewable sources from different regions. In fact, electricity exchange of this kind is already happening: Norway stores excess Danish wind power production in its dams during windy periods, and exports electricity to Denmark during less windy days.

Capacity markets and demand response also help to improve the efficiency of the power sector (see private sector section).



While solar and wind have the potential to supply an effectively unlimited amount of power, this is constrained by the capacity of electricity grids to deliver it. Our existing grid infrastructure can only manage a limited amount of these variable, supply-driven sources. Grids, whether at large, regional or local scale, need to keep electrical voltage and frequency steady to avoid dangerous power surges, and they need the capacity to meet peaks in demand. Today, we keep some power stations, notably coal and hydropower, working around the clock to provide a permanent supply of electricity (or "base load"). These power stations cannot simply be switched off when renewable energy supplies are high, meaning energy can go to waste.

SES estimates that networks could accommodate at least 48 per cent of total electricity from variable sources over the coming decades through improvements in technology and grid management. The other 52 per cent would come from less variable sources: biomass, CSP with storage, hydropower and a little bit of geothermal electricity. Some of the most important solutions to manage the grid include demand-response measures; pumped storage in hydropower dams; battery storage; hydrogen; heating storage (e.g. CSP with molten salt) and cooling storage (e.g. ice storage for cooling processes). The combination of large ("super") and "smart" grids holds the key. Power companies and consumers will get information on energy supply, and price, to help manage demand. Put simply, it will be


cheaper to run your washing machine when the wind's blowing or the sun's shining. Households, offices or factories would program smart meters to operate certain appliances or processes automatically when power supplies are plentiful. We could also take advantage of times when supply outstrips demand to charge car batteries and to generate hydrogen fuel.

Distributed or centralised electricity production?

In Laos, a large portion of the population is not yet connected to the main grid. Discussions are taking place globally and in the region around the optimal way to supply electricity to consumers, whether large or small. With rapidly decreasing solar and battery costs, it is no longer clear-cut that extending a centralised grid will be more cost-effective than investing in a mixture of renewable generation sources offgrid, with storage, either standalone or as part of micro, mini and meso-grids. Lithium-ion storage median price is forecast to decline by 47% in the next 5 years, based on a survey of industry experts (Rocky Mountain Institute, 2016). What's more, batteries will not be dedicated to a single use. One can easily imagine that electric car batteries can also be connected to a household's grid, and in that way contribute to distributed storage and grid management.

It is also no longer clear-cut that substantial electricity offtake and higher levels of utility (higher power needs) will only be possible through a centralised grid. Solar home systems will become more sophisticated and capable in combination with deep efficiency, and allow for more comfort (e.g. with DC televisions, small efficient fridges etc). Micro and mini-grids will also improve, enabling large, industrial and small consumers to connect to distributed power solutions. These new types of grids can also be planned in a way that will allow formation of larger grids over time, should this become desirable. Micro and mini-grids could be connected up over the years, creating meso-grids which would complement existing national grid infrastructure but at lower cost than significant new investment in high voltage transmission infrastructure. Such an approach enables a more rapid satisfaction of local electricity needs, while avoiding the development of a full electricity grid at the national level from the outset. With increasing capabilities for distributed renewable generation, and the possibility that battery based solar becomes cheaper than the grid in coming years to decades, it would be prudent to consider all options and not focus solely on centralised grid, which is

investment heavy, shows little flexibility over time and locks in



With rapidly decreasing solar and battery costs, it is no longer clearcut that extending a centralised grid will be more cost-effective than investing in a mixture of renewable generation sources off-grid, with storage, either stand-alone or as part of micro, mini and meso-grids.

investment for the next half century, regardless of its use over time. It is useful to keep in mind that, in some countries like Australia, there is already an economic case in some locations to disconnect from the grid and use solar plus storage.

The electricity networks that power our world are one of the great engineering feats of the 20th century. The work we need to do to modernize them or to replace them over the coming decades will be one of the great feats of the 21st. In Laos, the following models have been developed in order to accelerate off-grid rural electrification (UNESCAP, 2014):

- » ESCO / Fee for Service Mechanism: Between 1999 and 2009, the Off-Grid Promotion Support Office (OGS) in the Department of Electricity of MEM was established to support the delivery and installation of Solar Home Systems (SHS) in villages that wouldn't be electrified before the next 10 years.
- » Provincial Energy Service Companies: (PESCOs) were designated to implement this program, for installation and maintenance. Villagers would acquire the SHS's under a leasing mechanism over a period of 5 to 10 years, with some part of the SHS paid by some government subsidies. 14,000 SHS were installed during this period.
- » Public-Private Sector Mechanism (Sunlabob Renewable Energy Ltd): The Solar Lantern Rental System (SLRS) is an innovative public private-partnership, wherein Sunlabob has partnered with the local village entrepreneurs and village energy committees to deliver lighting services to the community. A village entrepreneur operates a large solar charging station rented from Sunlabob that is used to charge portable lamps which are financed from a public fund and circulates them within the households of the villages. The households only pay a refundable deposit and a charging-fee, which makes it affordable to them.
- » MEM Micro-hydro Public Private Partnership:

The Ministry of Energy and Mines has considered this model on pilot basis for implementing four micro-hydropower plants in the province of Huaphan. This will act as a pilot project to test the financing mechanisms and the possibility of scale-up. The project is based on a lease purchase agreement, where:



- The investor/project developer makes the upfront investment for the overall system (generation, distribution and supply).
- The investor/project developer operates the system for a period between five to ten years.
- The Government of Lao PDR (GoL) pays a fixed lease term to the investor/project developer.


Unfortunately, those programs had to come to an end due to lack of government subsidies required to expand them on a much larger scale.

What now?

- » Laos needs to implement a feed-in tariff for all electricity produced through sustainable renewable resources, in order to ensure equality and transparency for all suppliers. Presently, all new RE project with electricity injection on the grid are negotiated case-by-case at government level with the suppliers. The regulations on 'net metering' should be introduced to encourage individuals to install solar roof-top systems on of commercial / residential buildings.
- » The Renewable Energy Development Strategy (REDS) developed in 2011 needs to be reviewed to increase the percentage of electricity being produced with RE for the horizon 2025 and beyond. At the moment, there is only a 10% target in capacity (17% target in generation) that is aimed at what is insufficient if a sustainable future wants to be attained. Periodic targets for grid-connected and off-grid RE projects need to be defined, as well as strategies for financing renewable energy development, promoting local RE manufacturing, and strategies for R &D. Roles and responsibilities of the various implementation agencies involved need to be clearly spelt out in policy documents.
- » The government of Laos so far has not integrated renewable energy into the national agenda such as the Socio-Economic Development Plan, Rural Electrification Plan, Poverty Eradication Plan, etc., or at insufficient levels. It should be made a priority for the years to come.

» The National University of Laos (NUoL) offers subjects related to renewable energy at the Faculty of Engineering and Faculty of Science as part of bachelor degree courses. Besides, the NUoL, with cooperation from international organizations has developed a technical handbook on solar technology, and conducts solar radiation assessments. However, apart from NUoL, no other institution offers specialized courses on renewable energy either at the degree, diploma, or lower level. Training programs as well as laboratory infrastructure have to be developed at all levels in order to have professionals soon for proper renewable energies and

energy efficiency/ conservation projects.



» Ample solar resource availability and convenient rooftop structures in the urban areas make solar water heating systems (SWHS) a low cost water heating application. The solar thermal applications have huge potential for substitution of electricity in the urban areas and biomass and furnace oil substitution in rural areas. Similarly, the process heat requirement in the food processing and agro industries can be met by

concentrated solar technologies. Solar thermal applications are definitely underused in Laos and must be developed in order to save the electricity used today for those applications.

» There is need for more detailed scientific potential assessment of renewable energy sources in Laos as the data in this field is often lacking, incomplete or contradictory among the previous assessments already conducted. The scientific resource assessment studies with resource assessment data and maps compiled at regional or country level can provide broad technology options and help the developer in making informed decisions

about investing in renewable energy projects. Such resource assessment studies shall be endorsed by the Lao Government to increase investor trust in the data.

- » Community participation should be encouraged in promoting offgrid technologies. The government should build awareness about community-based projects, facilitate private participation through information dissemination, provide finance through banks, and provide subsidy to reduce upfront costs. Community participation may be promoted through a joint venture between the community cooperative and private entity with clear distribution of labour among the cooperative, private entity and a local NGO responsible for community capacity building.
- » For effective implementation of the sustainable energy program, the role of the Institute of Renewable Energy Promotion (IREP) and Renewable Energy and New Materials Institute (REMI) are important. Both these institutes should be strengthened. Enough budgetary and staff provision should be made from year-to-year to facilitate such capacity building.
- » There is need for knowledge dissemination and institutional capacity building at provincial/district level with regard to sustainable energy options and sustainable energy services.
- » Large-scale and distributed renewable power generation need to be built urgently, to forestall overinvestment in a new generation of costly and ultimately unsustainable fossil fuel and nuclear power plants, mega dams and grid infrastructure that could lock in a polluting high emissions intensity economy over decades.
- » Planning of renewable energy zones helps the private sector access land for projects. The governments can also announce plans for future grid connections for RE projects, and let companies apply for grid capacity. The new grid connections can then be planned based on firm grid capacity demand, thereby ensuring sufficient grid capacity and optimal grid connection use.
- » An institutional framework should provide an arbitral mechanism between the national operator and private operators in case of a dispute, especially in the case of disagreements regarding the interpretation and application of regulations.



- » Electrification plans should not automatically consider central grid expansion as the best solution. Distributed solutions, which can be built rapidly and respond in a modular way to growing demand, can be more cost effective.
- » Countries need to work together to extend electricity networks to bring power from centres of production to centres of consumption as efficiently as possible. International networks will help meet demand by balancing variable power sources (such as solar PV and wind), supported by constant sources (geothermal, stored CSP, hydro, biomass).
- » We need urgent investment into smart grids to help manage energy demand and allow for a significantly higher proportion of electricity to come from variable and decentralized sources. This will help energy companies to balance supply and demand more efficiently, and enable consumers to make more informed choices about their electricity use.
- » By 2050, all cars, vans and trains globally should run on electricity. We need legislation, investment and incentives to encourage manufacturers and consumers to switch to electric cars. Improvements in battery technology could even allow us to run electric trucks, and possibly even ships. This is a long-term aim, but research and development is needed now.

Electricity exchanged between countries and power sector strategies

Various countries
in the Mekong
region consider electricity
an export product. Laos
exports a large part of
its hydropower production to
Thailand. Myanmar is
considered as having
an important potential
for exports as well.

Electricity exchanges between countries should therefore be encouraged as long as they do not have negative social, economic and environmental impacts. They allow integration of more variable power in the grids.

Solar, wind and hydropower can be combined. Hydro can offer pumped storage during sunny or windy days in parts of the Mekong, and this reserve hydro capacity can then be used during rainy and windless days. This can happen on various time frames, from an hourly basis, to a seasonal basis.

By 2025, large solar and wind farms will compete at prices which are likely to be lower than the production cost of large hydro or coal power plants. This means that countries that were importing hydro or coal power might look to renegotiate or even not renew their PPAs, since they would produce more solar or wind electricity at home or would be able to sign PPAs with wind or solar parks that would be cheaper than the hydro or coal PPAs. It will therefore

be important to consider very carefully the construction of large coal or hydropower plants with payback periods of over 10 years. The same applies for nuclear electricity that will definitely be more expensive (besides all the risks borne by this technology) than any sustainable renewable energy in the decades to come, hence impossible to sell to foreign customers that will find cheaper and more sustainable electricity at home or through sustainable energy suppliers.

This would lead to risk of stranded assets in the region: diesel, hydro, gas, coal or nuclear power plants where the breakeven has not yet happened but the assets are priced out of the market. This is already happening to some extent with a series of gas and coal power plants in Europe. Countries that are planning their power sector on the basis of coal, nuclear and/or large scale hydro might see their electricity markets becoming more expensive than other countries, losing out in terms of competitiveness and environmental reputation. This should be kept in mind when developing the grid, preparing master plans and power sector strategies.

What now?

- » The Power Development Plan (PDP) of Laos needs to be detailed and the options backed up with solid scientific and technical data. Those are not sufficiently developed presently.
- » There are gaps in creating a comprehensive national energy policy defining the national goal, implementation plan and strategies for sectorial development.
- » Government academic institutions, international institutes working on RE, and private entrepreneurs providing energy services are present in rural areas; however proper coordination and sharing of knowledge seems to be missing in order to design proper strategies for the country making social, economic and environmental sense.
- » A careful assessment of the financial viability of electricity export strategies based on various power sector scenarios of the exporting and importing countries would help mitigate a part of the stranded asset risk.

- » A diversification of power plant technologies, integrating more wind and solar technologies in the mix, would reduce the technology risk by providing more complementarity between the technologies (it does not help to offer only hydropower production to the regional mix during the dry season).
- » A regional discussion between grid operators based on credible projections regarding different renewable energy technologies would help identify where grid improvements are necessary to optimise electricity exchange between countries.

Land use

We need large areas of land to meet our energy needs. What can we do to limit the impact on people and nature?

Sustainability means living within the capacity of humanity's one and only planet and the limited amount of land and sea available, without jeopardising the ability of future generations to do the same. We need space for buildings and infrastructure, land to grow food and fibres and raise livestock, forests for timber and paper, seas for food and leisure. More importantly, we need to leave space for nature – and not just because the millions of other species that inhabit our planet are important in themselves. We need healthy ecosystems to supply our natural resources, provide clean air and water, regulate our climate, pollinate our crops, keep our soils and seas productive, prevent flooding, and much more. The way we use our land and sea and planning for this is key to securing a renewable energy future, and perhaps some of the hardest challenges we face.

Over the coming decades, we will need to develop an extensive renewable energy infrastructure, and it will be essential that we put the right technologies in the right places. Solar farms, for example, can make use of unproductive areas and roofs of existing buildings or parking areas in urban areas. Geothermal fields are often found in unspoilt areas, so we need to choose sites carefully to minimize the environmental and social impact, and make sure surrounding areas are well protected. We need to assess all new hydropower plants especially rigorously. We also need to carefully plan the routes of the long-distance, high-voltage power lines and undersea cables we will need to transmit electricity from new production centres. Regarding bioenergy production we need to consider the rights of local communities, including indigenous people, the movements of migratory species, the effect on water supplies, the type of infrastructure and governance systems in place, and a host of other constraints. All energy projects need to reflect community Free Prior and Informed Consent (FPIC).

Energy production, even renewable, requires large areas for installation of power plant and resource extraction when needed (biomass, hydropower). For instance, about 4 ha of land are needed on average per MW of PV solar plant capacity installed (US NREL, 2013). A 1,000 MW solar plant would thus need 4,000 ha of land, which is 40 km². However and comparatively, hydropower dams can require much larger areas for comparable capacity, especially for their reservoir. For instance, the Nam Theun 2 dam's reservoir covers 450 km², for a capacity of 1,080 MW, hence ten fold the area needed for a comparable capacity in solar PV.

Windmills need buffer zones around them, as they generate noise and shadow as well as for safety reasons as they could harm people or destroy buildings in case they collapse during a storm. Thus 0.7 ha of land for direct impacts (infrastructure, access roads, vegetation clearing) is required on average per MW of wind power installed and 21 ha of total area (overall area of the power plant as a whole) on average per MW installed (US NREL, 2009).

Biomass, if cultivated, requires very large areas as well, in forest if we are talking about wood products, or in fields if we are talking about cultivated crops. For the case of the 25 MW Kozani biomass power plant in Greece that uses cultivated crops to fuel a boiler running a steam turbine, 400 ha of cultivated field is necessary per MW installed in order to generate the needed biomass to run the power plant all year around (PPC Co., 2012).

What now?

- » The Lao government needs to prepare the land management plan and agro-zoning plan before implementing the biofuel program (10% of the fuel used for the transportation sector) on a large scale in Lao PDR, as well as for the other RE uses. Strategies must be directed to ensure food security for Lao, without diverting the fertile agricultural land for biofuel crop production or RE installations.
- » All large-scale energy infrastructure developments must satisfy independent, in-depth social and environmental

impact assessments. They should also meet – or exceed – the best social and environmental management practices and performance standards. The Gold Standard for best practice in projects delivering carbon credits provides a good example. For hydropower, WWF has participated in the development of the International Hydropower Association Sustainability Guidelines.

- » We need to carefully analyze, country by country, what land and water is available for bioenergy, taking social, environmental and economic issues into account. An important future source of biomass could come from the biomass currently used for fuel wood and charcoal. If we accept that everybody should have access to electricity by 2030, in accordance to the UN Sustainable Energy for All target, then it is not impossible to imagine that, by 2050, a much smaller percentage of people in the Greater Mekong region will depend on biomass for cooking. A sustainable part of this biomass could be used for other purposes, such as electricity production.
- » Forestry companies, governments and conservationists need to identify areas of idle land (forests that have been cleared already but are no longer in use) where it may be possible to increase yields of biomass with the least impact on biodiversity. South East Asia is one of the regions with most potential. WWF is supporting the Responsible Cultivation Area concept, which aims to identify land where production could expand without unacceptable biodiversity, carbon or social impacts. We are also helping to identify areas that should be maintained as natural ecosytems and primarily managed for conservation purposes through schemes such as the High Conservation Value Framework.
- » Large scale bioenergy production has to be based on binding sustainability criteria, with strong legal controls binding legislation and strict enforcement at national and international levels. Voluntary standards and certification schemes, along the lines of the Forest Stewardship Council, the Roundtable on Sustainable Biomaterials and Bonsucro, also have a role to play.
- » As individuals, we need to make more considered choices about the food we eat, the transport we use and other lifestyle factors that influence global land use. Plant based diets require much less land than meat based diets. Public policy should help to guide these choices.

Finance

Renewable energy makes long-term economic sense, but how do we raise the capital needed? Energy efficiency and renewable energy share a similar financial barrier. Upfront investments in capital are most often higher than less efficient or non renewable technologies. This higher capital cost is compensated by energy savings in the case of energy efficiency and by lower operating costs in the case of renewable energy that do not require raw energy sources¹³. This is confirmed by the SES, although for Lao PDR, the difference between operating costs in SES and BAU scenarios is rather small, since hydropower is replaced by solar and wind, with no difference to fuel costs. Still, by 2050, we will be saving about 200 million USD every year, according to the SES compared to a business-as-usual scenario. And that's purely the financial savings that come from reduced operating costs. It doesn't take account of the costs we could incur from climate change—up to one-fifth of global GDP, according to the Stern Review (Stern, 2007) – if we don't radically reduce our greenhouse gas emissions by moving to a renewable energy supply. Nor does it include the added value of the millions of jobs created or the health and social benefits, such as better air quality and more leisure time.

But we will need to invest significant capital before we start seeing these returns. Large sums will be needed to install renewable energy-generating capacity on a massive scale, to modernize electricity grids, transform public transport infrastructure and improve the energy efficiency of our existing buildings. Upfront costs are likely to be higher than for a conventional power sector, but there will be international sources of support for opting for a greener development pathway. Climate finance can leverage private sector investment to achieve significant (sustainable) renewable energy investment if there are quality projects which meet IFIs' governance requirements. In particular, the Green Climate Fund "is a global initiative to respond to climate change by investing into low-emission and climate-resilient development. It was established by 194 governments to limit or reduce greenhouse gas emissions in developing countries, and to help adapt vulnerable societies to the unavoidable impacts of climate change. Given the urgency and seriousness of the challenge, the Fund is mandated to make an ambitious contribution to the united global response to climate change" (United Nations, 2016). The fund will offer a wide variety

¹³ Biomass is an exception

of financial products to support, amongst others, renewable energy and energy efficiency projects.

Net expenditure will need to continue to grow until 2050 to around 3.5 billion USD a year but will not rise above five percent of Laos' GDP. This remains lower than the net cost of the BAU scenario, which peaks at nearly 6% of GDP. At the same time, energy savings and reduced fuel costs mean operating expenditure will soon start to fall. The savings outweigh the costs around the year 2025.

Unfortunately, our current financial system is not suited to taking the long view. Investors expect a return within a couple of years. New power developments cannot be left entirely to the free market as long as it's sometimes cheaper to build a coal or gas power station than a wind farm or solar array, especially in terms of CAPEX. We need new financing models, such as public-private partnerships with shared risks, to encourage long-term investment in renewables and energy efficiency. Legislation and stable political frameworks will also help to stimulate investment.



This need for upfront capital is not only a problem for governments and utilities but also for households wanting to invest in solar technologies. Attracting local and foreign investors and lenders to the renewable energy and energy efficiency markets requires stable and ambitious policies creating an enabling framework. It has been demonstrated in several countries, for instance Tunisia, Bangladesh, Germany or the US, that this enabling environment can start a very rapid development of renewables and efficiency. At household level, very often, solar is already economically interesting, but some financial barriers are making it difficult to act.

Some creative programmes have been very successful in other countries and could be adapted to the country needs. In Tunisia, PROSOL is a savvy mix of government subsidies and bank loans that enable middle-class citizens to invest in solar thermal or PV (Climate Policy Initiative, 2012); Mosaic is crowdsourcing investors who invest in solar PV on other people's roofs in the US (Mosaic, 2015); Solease is leasing solar PV on people's roofs in Europe (Climate-KIC, 2015). Grameen Shakti provides soft loans for solar home systems in Bangladesh (Grameen Shakti, 2009).

But this sort of support for renewable energy needs to be compared with direct and indirect subsidies for electricity and fossil fuels.

These subsidies provide affordable fuel and electricity for people and industry but are weighing heavily on countries' budgets. Reducing these subsidies for electricity while maintaining some social tariffs would reduce the burden on public budgets and higher electricity prices would make energy efficiency and renewable energy financially more attractive. Subsidies to the fossil fuel sector could be redirected to renewable energy and energy efficiency programme, providing long term benefits for the countries' people and industries.

While many governments are cutting public spending, investing in renewable energy could help stimulate economic growth, creating many "green collar" jobs. Today, 7.7 million jobs have been created in the renewable energy industry (IRENA, 2015a). Energy efficiency savings, especially in industry, can also help spur economic competitiveness and innovation.



The economic arguments in favour of moving toward a fully renewable energy supply are persuasive. When we also take into account the environmental and social costs and benefits, the case is unbeatable. Subsidies for fossil fuel options should be revised and positive investment for long term sustainable options should receive more incentive for establishment. The challenge now is to overcome the clamour for short-term profits and recognize the long-term opportunities.

What now?

» At present, no special financial / fiscal incentives are being offered by the Lao government for encouraging development of sustainable energy options in the country. However, as per the Investment Promotion Law of Lao PDR, investors, including sustainable energy investors, are eligible for obtaining some fiscal / non-financial incentives like tax holidays,

exemption of fee on concession agreement, etc. This has to be pushed a step further to give way to a real take-off of

sustainable renewable energies in the country. Procedures for getting various clearances for setting up RE power projects need to be simplified as well as norms for availing the duty/tax related incentives offered by the Ministry of Planning and Investment.

- » Review of RE lending policies and practices is required. RE finance should be included under 'priority sector lending.' Banking institutions in Laos, particularly the Agricultural Promotion Bank, should be involved in providing soft loans for encouraging sustainable energy technologies in rural areas.
- » We urgently need to create a level playing field for sustainable renewable energy and energy efficiency or, better, one tilted in its favour to reflect the potential long-term benefits. Feed-in tariffs, net metering, renewable electricity auctions and reverse auctions should be extended. We need to end direct and hidden subsidies to the fossil fuel sector, but without increasing energy prices for the poorest. Laos is not presently subsidizing directly fossil fuels and if it were to support the energy sector financially, subsidies should be directed towards sustainable renewable energies.
- » Increasing taxes on products and cars that use more energy will help to steer demand toward more efficient alternatives. VAT and import taxes should be waived for sustainable energy technologies.
- » We need ambitious cap-and-trade or carbon tax regimes, nationally and internationally, that cover all large polluters, such as coal-fired power stations and energy-intensive industries. Setting a high price on carbon will help to encourage investment in renewable energy and energy efficiency, as well as reducing emissions.
- » Global climate negotiations have provided finance and technology opportunities to help developing countries build their capacity for generating renewable energy and improve energy efficiency. It is now up to the governments, the private sector and other organisations in the Greater Mekong region to prepare plans and claim a substantial part of this financial support.

» People should install any effective micro-generation and energy-efficiency measures they can afford in their own home, business or community, assuming these make environmental and economic sense.

Governments, energy companies and entrepreneurs can encourage this. Banks can offer low interest rates for energy efficiency and renewable energy projects, backed by international support mechanisms for instance.

- » Investors should divest from fossil fuel and nuclear firms, and buy shares in renewable energy and efficiency-related companies. Anyone with savings can help to tip the balance by choosing banks, pension providers or trust funds that favour renewables.
- » Politicians need to clearly support renewable energy and energy efficiency, and create supportive legislation to build investor confidence. Political parties need to reassure investors that broad energy policies will survive a change of government. National legislation needs to overcome the bias towards the energy status quo, through measures such as legally binding energy-efficiency standards.
- » Energy service companies could have access to lines of credit to make energy efficiency investments (so-called third-party financing) in the industrial, buildings and service sectors. They are remunerated on the basis of the savings achieved. The ESCOs can also offer energy performance contracts (EPCs).

Laos could have at least 97% of renewables in the electricity mix by 2050.

Innovation

What advances will make our renewable energy vision a reality?

The power sector scenarios mapped out in the second part of this report are ambitious – but they are grounded firmly in what exists today. Only technologies and processes which are already proven are included.

These are sure to be refined and improved in the years ahead, but the report is cautious in estimating their growth potential. This means we have an opportunity to improve on the SES – to increase from about 98 percent to 100 percent renewable electricity, and to reduce the need for hydropower and biomass as this puts pressure on food and water supplies, communities and the natural world.

After 2030 smart energy grids that are capable of managing demand and accommodating a much larger proportion of variable electricity have a vital role to play, and will be an important area for R&D. Already mobile technology offers more immediate feedback possibilities for transmission efficiency monitoring. Smart appliances that respond to varying electricity supplies will complement this.

Improving ways of storing electricity generated by wind and solar is another important focus. Several solutions are already in use. Solar power can be stored as heat or cold. Lower cost storage options, at a home, business or basin basis are rapidly becoming available. This presents another challenge to the "spinning reserve" models which underpinned previous generation planning. Technology has provided us many more options – we need to think hard how to use them best.

Hydrogen could also have a major role to play in industry and transport. Hydrogen is the ultimate renewable fuel: the raw material is water, and water vapour is the only emission. It produces energy either through direct combustion or in fuel cells, and is easily produced through electrolysis, which can be powered by renewable electricity at times of high supply or low demand. However, major challenges remain in storing and transporting it. Intensive R&D into hydrogen could have a major impact on the future energy balance.

According to the SES scenario, Laos will still need to burn a small amount of coal in 2050 (about 2 per cent of total energy supply).

This share of fossil fuels might disappear before 2050, due to lack of economic competitiveness, or shortly after 2050, due to aging equipment.

Technology moves fast. Just 50 years after the Wright Brothers made their first flight, jet planes were carrying passengers from London to Johannesburg. Tim Berners-Lee wrote the first World Wide Web page in 1991: there are now over 3 billion web users and an immeasurable number of web pages. Tablets have already overtaken the sales of laptop computers in the incredibly short space of 6 years. Given the right political and economic support, human ingenuity will allow us to realize our vision of a 100 percent renewable electricity supply by 2050. This is also why we developed a third scenario: the Advanced Sustainable Energy Sector scenario (ASES). With this scenario we try to understand what would happen if these technology improvements happen more rapidly than expected.

What now?

- » As far as R&D is concerned, the role of Renewable Energy and New Materials Institute (REMI) working under the aegis of the Ministry of Science and Technology is vital and programs have to be put in place in conducting R&D on renewable energy technology suitable for local conditions and requirements, as well as in energy efficiency and conservation.
- » The role of facilitating infrastructure like Science and Technology Park, Science and Technology Information Centers, Technology Incubators, etc. are equally important in facilitating technology innovation. The Lao government has not yet created such facilitating infrastructure to encourage innovations in sustainable energy technology and services.
- » The Government of Laos needs to make budgetary provisions for funding the R&D institutions. The Renewable Energy and New Materials Institution (REMI) needs to be strengthened, diversified and expanded, considering the diversity of renewable energy technologies. It should be made autonomous with adequate funding and time bound targets. Under the ambit of REMI, specialized research centres for diverse renewable energy



technologies need to be established. REMI needs to network with various institutions working in renewable energy related R&D in the country and abroad in order to exchange the latest knowledge.

- » We need to radically increase investments in researching, developing and commercializing technologies that will enable the world to move toward a 100 percent renewable energy supply. These include energy-efficient materials, design and production processes, electric transport, renewable energy generation, smart grids and alternative fuels.
- » At the same time, we should stop pursuing ideas that will lock the world into an unsustainable energy supply, particularly techniques for extracting unconventional fossil fuels.
- » National policies for renewable energy innovations are often fragmented or simply non-existent. Governments need to introduce supportive policies, in close collaboration with representatives from industry and finance.
- » We need to educate, train and support the scientists, engineers and other skilled workers who will invent, design, build and maintain our new energy infrastructure. We also need to support entrepreneurs and innovative companies with ideas to help us move toward a renewable energy future.

The Role of the Private Sector

Companies are concerned about their reputation. Most famous companies want to operate in a clean way. This includes the sourcing of electricity.

Companies are interested in electricity supply security. A power cut represents an economic loss. Analyses from blackouts in the United States show that a 30-minute power cut results in an average loss of 15,709 USD for medium and large industrial companies, and nearly 94,000 USD for an 8 hour interruption. Even short blackouts – which occur several times a year in the US – add up to an annual estimated economic loss of between 104 and 164 billion USD (Allianz, no date). Renewable energy systems and energy efficiency or demand side management can provide energy security to companies, by helping them to satisfy their power needs in a hybrid way – combining on-grid and distributed solutions.

Companies are interested in stable electricity prices. Power purchase agreements (PPAs) with wind power plants or solar parks guarantee stable prices for the next 20 to 25 years, since these electricity plants do not depend on raw material prices, unlike diesel, coal, gas or nuclear power plants. Several companies, including IKEA, Google, Apple and Coca Cola are heavily investing in renewable energy, be it through PPAs or their own renewable energy infrastructure.

Companies are also concerned about their reputation. Most famous companies want to operate in a clean way. This includes the sourcing of electricity. Several companies have made commitments to source 100% of their energy from renewables. These include Adobe, Alstria, Autodesk, Aviva, Biogen, BMW Group, BROAD Group, BT Group, Coca-Cola Enterprises, Commerzbank, DSM, Elion Resources Group, Elopak, Formula E, Givaudan, Goldman Sachs, Google, H&M, IKEA Group, Infosys, ING, International Flavors & Fragrances Inc.(IFF), J. Safra Sarasin, Johnson & Johnson, Kingspan, KPN, La Poste, Land Securities, Marks & Spencer, Mars Incorporated, Microsoft, Nestlé, Nike, Inc., Nordea Bank AB, Novo Nordisk, Pearson PLC, Philips, Procter & Gamble, Proximus, RELX Group, Salesforce, SAP, SGS, Starbucks, Steelcase, Swiss Post, Swiss Re, UBS, Unilever, Vaisala, Voya Financial, Walmart and YOOX Group (The Climate Group, 2016).

Some companies have already started relocating in order to have access to clean, renewable electricity sources. Countries that

offer clean electricity available on the grid, or that provide the right enabling framework for companies to invest in renewable energy and energy efficiency, will attract companies.

Companies may also be interested in providing flexibility to the grid operators. Every electricity consumer can agree to give up some of its power access at specified times in order to provide flexibility to power companies and grid operators. A surge in demand can then be mitigated by curtailing some consumers rather than calling upon additional power plants, usually called "spinning reserve". Aggregators can form the interim party between consumers and the grid operators or power companies. In other words, the capacity market will provide an insurance policy against the possibility of blackouts by providing financial incentives to ensure we have enough reliable electricity capacity to meet demand.

In the United States, in 2012, businesses and homeowners earned over 2 billion USD in direct revenues from demand response measures; 29.5GW of capacity was made available by these players to the electricity market to provide more flexibility to the grid, lowering the number of peaking plants and increasing efficiency (Smart Energy Demand Coalition, no date).

What now?

- » The Government of Laos should encourage participation of Small and Medium Industries (SMEs) in Renewable energy equipment/applications manufacturing by providing special incentive structures and financing mechanisms.
- » Public-private partnerships should be encouraged to promote solar home applications in rural areas. In doing so, the government should clearly specify its grid expansion plans, and identify regions that are suitable for off-grid solar applications. Furthermore, the government should prepare step-wise targets for system deployment, establish a cost sharing mechanism, ensure product quality and provide partial subsidy to reduce upfront costs of solar systems. The public-private partnership may be implemented through Energy Service Company (ESCO) mechanism involving government, ESCOs empanelled by the local authorities and banks. A solar power deployment program shall be implemented by introducing solar photovoltaic systems for rural home lighting, solar thermal applications for cooking and industrial heating/drying, and solar thermal systems for water heating.

» Operation of Mini-grid project under Public Private Partnership mode shall be encouraged to generate and supply electricity in the unelectrified remote areas away from the centralized grid. Private entrepreneurs may be encouraged to operate and maintain such projects for which necessary viability gap funding may be provided by the government. In case of grid extension in the future, such mini grid project may be allowed to connect to the grid and the mini grid plant operator may allow to work as distribution franchises of the distribution company.



- » Provide the right enabling framework for companies to invest in renewable energy and energy efficiency: in the Greater Mekong, most of the time policies are lacking and several barriers prevent companies from investing in renewable energy and energy efficiency.
- » Provide the right framework for the organisation of capacity markets. Here are some recommendations taken from the Department of Energy and Climate Change,

United Kingdom (2012). Forecast of future peak demand will be made; the total amount of capacity needed to ensure security of supply will be contracted through a competitive central auction a number of years ahead; providers of capacity successful in the auction will enter into capacity agreements, committing to provide electricity when needed in the delivery year (in return for a steady capacity payment) or face penalties; providers of capacity able to enter the auction will include existing providers and new providers, to incentivise extra investment now and in the future and to incentivise good repair and maintenance practices; and the costs of the capacity payments will be shared between electricity suppliers in the delivery year.

» Ensure a sustainable electricity grid mix to attract companies that are serious about their environmental performance and worried about unstable electricity prices.

WHERE DOES THIS TAKE US?

COP21, in December 2015, in Paris confirmed the global appetite for avoiding addressing catastrophic climate change. That the world faces an energy crisis is beyond doubt. A lack of access to energy is one of the main causes of poverty. There's a pressing need to secure a sustainable energy supply as demand for fossil fuels andhydropower outstrips environmentally and economically sustainable supply.

We – individuals, communities, businesses, investors, politicians – must act immediately, and boldly. Half-hearted solutions are not enough. We must aim for a fully renewable and sustainable energy supply as a matter of urgency.

It is possible. The second part of this report lays out, in unprecedented detail, one way that we can do this. It isn't the definitive solution, and it isn't perfect: as we've seen, it raises many challenges and difficult questions. The modelling shows that solutions are at hand. The scenarios are presented to catalyze debate and to spur the region to action.

We now need to respond to the issues it raises. We need to take it further. But most of all, we need to act on it – each and every one of us. Starting today.



© WWF INTERNATIONAL

References

ADB (2015) Renewable Energy Developments and Potential in the Greater Mekong Subregion [Online]. Available at: http://www.adb.org/publications/renewable-energy-developments-and-potential-gms (Accessed: 01 February 2016).

Allianz (no date) *Power Trip*. Available at: http://www.agcs.allianz.com/insights/expert-risk-articles/energy-risks (Accessed: 01 February 2016).

Association Negawatt (no date) La démarche négawatt. Available at: http://www.negawatt.org/english-presentation-p149.html (Accessed: 22 January 2016).

ABEEólica (2015) Comunicacao. Available at: http://www.portalabeeolica.org.br/ (Accessed: 22 January 2016).

APERC (2012) Energy Demand and Supply Outlook [Online]. Available at: http://aperc.ieej.or.jp/publications/reports/outlook/5th/volume2/EDSO5_V2_Viet_Nam.pdf (Accessed: 22 January 2016).

BBC (2015) Toyota plans to all but stop making carbon emitting cars by 2050. Available at: http://www.bbc.com/news/business-34527431 (Accessed: 01 February 2016).

Bertani, R. (2015) Geothermal Power Generation in the World 2010-2014 Update Report [Online]. Available at: https://pangea.stanford.edu/ERE/db/WGC/papers/WGC/2015/01001.pdf (Accessed: 01 February 2016).

Bloomberg New Energy Finance (no date) *Total lithium-ion battery pack cost and traction battery production*, 2010-30.

Bloomberg New Energy Finance (2011) *Power to the people? PV and batteries for the 150 GW diesel market*. New York City: Bloomberg L.P.

Bloomberg New Energy Finance (2015) *New Energy Outlook* [Online]. Available at: www.bloomberg.com (Accessed: 22 January 2016).

Bloomberg New Energy Finance (2016a), *Clean energy defies fossil fuel price crash to attract record \$329 global investment in 2015* [Online]. Available at: www.bloomberg.com (Accessed: 22 January 2016).

Bloomberg New Energy Finance (2016b), Clean Energy Investment: Q4 2015 Factpack [Online]. Available at: www.bloomberg.com (Accessed: 22 January 2016).

Buonocore, J., Luckow, P., Norris, G., Spengler, J., Biewald, B., Fisher, J., and Levy, J. (2016) 'Health and climate benefits of different energy-efficiency and renewable energy choices', Nature Climate Change, 6, pp. 100–105 [Online]. Available at: doi: 10.1038/nclimate2771 (Accessed: 17 March 2016).

CSP Today (no date) *Storage in Power Towers*. Available at: http://www.csptoday.com/pdf/storage.pdf (Accessed: 01 February 2016).

City Research (2015) *Energy Darwinism II: Why a Low Carbon Future Doesn't Have to Cost the Earth* [Online]. Available at: http://www.citi.com/citigps (Accessed: 22 January 2016).

Clean Technica (2015) World's Cheapest Solar Power Lands In Austin, Texas — Under 4¢/kWh! (Sort Of). Available at: http://cleantechnica.com/2015/07/02/worlds-cheapest-solar-power-lands-in-austin-texas-under-4%C2%A2kwh-sort-of/ (Accessed: 01 February 2016).

Climate-KIC (2015) Climate-KIC Start-Ups. Available at: http://www.climate-kic.org/start-ups/solease-b-v-2/ (Accessed: 01 February 2016).

Climate Policy Initiative (2012) San Giorgio Group Case Study: Prosol Tunisia [Online]. Available at: http://climatepolicyinitiative.org/wp-content/uploads/2012/08/Prosol-Tunisia-SGG-Case-Study.pdf (Accessed: 01 February 2016).

DNV-GL (2014) Modular electrification of mesogrids in Myanmar. Available at: https://www.dnvgl.com/news/modular-electrification-of-mesogrids-in-myanmar-8159 (Accessed: 01 February 2016).

Dolor, F. (2006) Geothermal Projects in National Parks in the Philippines: The Case of the Mt. Apo Geothermal Project [Online]. Available at: http://www.os.is/gogn/unu-gtp-sc/UNU-GTP-SC-02-11.pdf (Accessed: 01 February 2016).

Ecologist (2015) Finland cancels Olkiluoto 4 nuclear reactor - is the EPR finished? Available at: http://www.theecologist.org/News/news_analysis/2859924/finland_cancels_olkiluoto_4_nuclear reactor is the epr finished.html (Accessed: 22 January 2016).

EIA (2014) LED bulb efficiency expected to continue improving as cost declines. Available at: https://www.eia.gov/todayinenergy/detail.cfm?id=15471 (Accessed: 01 February 2016).

EIA (2015) Annual Energy Outlook [Online]. Available at http://www.eia.gov/forecasts/aeo/assumptions/pdf/table_8.2.pdf (Accessed: 15 December 2015).

Electricité du Laos (2014) Electricity statistics 2014 [Online]. Available at: http://www.edl.com.la/uploads/images/Featured_Images/2015/EDL_SR_2014.pdf (Accessed: 16 February 2016).

EndCoal.org (no date) Coal Fact Sheet 4 [Online]. Available at: www.EndCoal.org (Accessed: 22 January 2016).

ENERGINET.DK (2016) New record-breaking year for Danish wind power. Available at: http://energinet.dk/EN/El/Nyheder/Sider/Dansk-vindstroem-slaar-igen-rekord-42-procent.aspx

Energy Transition (2014) Citizens form cooperatives to drive the energy transition [Online]. Available at: energytransition.de/2014/12/infographs (Accessed: 22 January 2016).

Epstein, P.R. et al. (2011) 'Full cost accounting for the life cycle of coal', New York Academy of Sciences [Online]. Available at: http://www.chgeharvard.org/sites/default/files/epstein_full%20 cost%20of%20coal.pdf (Accessed: 10 February 2016).

References

Environmental Justice Organisation, Liabilities and Trade (JOLT) (2015), Areva's uranium mines, Niger (July 2015). Available at: http://www.ejolt.org/2015/07/arevas-uranium-mines-niger/ (Accessed: 19 February 2016).

Fraunhofer ISE (2015) Power generation from renewable energy in Germany – assessment of first half of 2015 [Online]. Available at: https://www.ise.fraunhofer.de/en/downloads-englisch/pdf-files-englisch/data-nivc-/power-generation-from-renewable-energy-in-germany-assessment-of-first-half-of-2015.pdf (Accessed: 22 January 2016).

Grameen Shakti (2009) Solar Home System. Available at: http://www.gshakti.org/index.php?option=com_content&view=article&id=58&Itemid=62 (Accessed: 01 February 2016).

Grill and Lehner (2016) Hydropower development options and their environmental impact in the Greater Mekong Region for different energy development scenarios [Online]. Available at: http://wwf.panda.org/what we do/where we work/greatermekong/ (Accessed: 24 February 2016).

International Energy Agency (2015). World Energy Outlook 2015, Electricity Access Database. Available at: http://www.worldenergyoutlook.org/resources/energydevelopment/energyaccessdatabase/ (Accessed: 15 February 2016)

International Energy Agency (2016) Energy efficiency. Available at: http://www.iea.org/topics/energyefficiency/ (Accessed: 22 January 2016).

International Energy Agency (no date) The Global Renewable Energy Policies and Measures database. Available at: http://www.iea.org/dbtw-wpd/Textbase/pm/explanationre.htm (Accessed: 22 January 2015).

International Energy Agency (2014) World energy outlook 2014. Paris: OECD/IEA [Online]. Available at: http://www.worldenergyoutlook.org/ (Accessed: 22 January 2016).

International Centre for Environmental Management (2010). Strategic Environmental Assessment of hydropower on the Mekong Mainstream: Summary of the Final report. Ha Noi, Vietnam [Online]. Available at: http://www.mrcmekong.org/assets/ Publications/Consultations/SEA-Hydropower/SEA-FRsummary-13oct.pdf (Accessed: 22 January 2016).

International Institute for Sustainable Development (IISD) (2015), Financing the Sustainable Development Goals through Fossil-fuel Subsidy Reform: Opportunities in Southeast Asia, India and China. Available at: http://www.iisd.org/gsi/sites/default/files/financing-sdgs-fossil-fuel-subsidy-reform-southeast-asian-india-china(6).pdf (Accessed: 17 February 2016)

International Rivers (2008) The World Commission on Dams Framework - A Brief Introduction. Available at: http://www.internationalrivers.org/en/way-forward/world-commission-dams/world-commission-dams-framework-brief-introduction (Accessed: 01 February 2016).

IRENA (2015a) Renewable energy and jobs – Annual review 2015 [Online]. Available at: www.irena.org (Accessed: 22 January 2016).

IRENA (2015b) Renewable Power Costs Plummet: Many Sources Now Cheaper than Fossil Fuels Worldwide Available at: http://www.irena.org/News/Description.aspx?NType=A&mnu=cat&PriMenuID=16&CatID=84&News_ID=386#sthash.zAivVzAG.dpuf (Accessed: 01 February 2016).

Koplitz, S., Jacob, D., Myllyvirta, L., and Sulprizio, M. (2015) Burden of disease from rising coal emissions in Asia [International Symposium on Climate Change and Coal], 29 May [Online]. Available at: http://acmg.seas.harvard.edu/presentations/2015/koplitz_japan_symposium_20150529.pdf (Accessed: 22 January 2016).

Lao PDR Ministry of Energy and Mines (2011) Renewable Energy Development Strategy [Online]. Available at: http://www.eepmekong.org/index.php/resources/country-reports/laos/57-laos-06/file (Accessed 17 February 2016)

Lao PDR Ministry of Energy and Mines (2013). Akhomdeth Vongsay. Energy sector development in Lao PDR [Online]. Available at: http://eneken.ieej.or.jp/data/5021.pdf (Accessed on 19 February 2016)

Mekong River Commission (2015) 'Lower Mekong fisheries estimated to be worth around \$17 billion a year', Catch & Culture [Online]. Available at: http://www.mrcmekong.org/assets/Publications/Catch-and-Culture/CatchCultureVol-21.3.pdf (Accessed: 18 February 2016).

Massachusetts Institute of Technology News (MIT News) (2015) Jay Whitacre wins \$500,000 Lemelson-MIT Prize for invention of a revolutionary battery. Available at: http://news.mit.edu/2015/jay-whitacre-wins-lemelson-mit-prize-for-revolutionary-battery-0915 (Accessed 20 February 2016).

Mekong River Commission (MRC) (May 2013), An introduction of fisheries of Lao PDR [Online]. Available at: http://www.mrcmekong.org/assets/Publications/report-management-develop/Mek-Dev-No6-An-Intro-Fisheries-of-LaoPDR.pdf (Accessed 17 February 2016).

Mosaic (2015) Turn sunshine into savings. Available at: https://joinmosaic.com (Accessed: 01 February 2016).

Myanmar Ministry of Transport (2013) Port of Yangon. Available at: http://www.mot.gov.mm/mpa/ygn_ports.html (Accessed: 01 February 2016).

New York Times (2015) French Nuclear Model Falters. Available at: http://www.nytimes.com/2015/05/08/business/energy-environment/france-nuclear-energy-areva.html (Accessed: 22 January 2016).

Orr S., Pittock, J., Chapagain, A., Dumaresq, D. (2012) 'Dams on the Mekong River: Global environmental change. Lost fish protein and the implications for land and water resources', Global Environmental Change [Online]. Available at: http://www.wwf.de/fileadmin/fm-wwf/Publikationen-PDF/Orr_et_al._2012_Mekong_GEC.pdf (Accessed: 22 January 2016).

Pham L. (2014) 'Current status of Vietnam Ocean renewable energy', Renewable and Sustainable Energy Reviews, 43, pp. 440-448 [Online]. Available at: doi: 10.1016/j.rser.2014.11.060 (Accessed: 01 February 2016).

References

Phouxay, K. (2010) 'Patterns of Migration and Socio-Economic Change in Lao PDR', Department of Social and Economic Geography, University of Umea. Available at: http://www.diva-portal.org/smash/get/diva2:359288/FULLTEXTO2 (Accessed: 10 April 2016).

PPC Renewables Co.(2012) Biomass Power Plant in Kozani Area, Greece [Online]. Available at: http://www.bioenarea.eu/sites/www.bioenarea.eu/files/9_PPC_Renewables.pdf: Presentation of 25MW, 2012 (Accessed: 12 February 2016).

Reguero, B. (2011) 'Evaluation of global wave energy resource' IEEE [Online]. Available at: doi: 10.1109/Oceans-Spain.2011.6003523.

REN21 (2015) Renewables 2014 Global Status Report [Online]. Available at: http://www.ren21.net/(Accessed: 01 February 2016).

Reneweconomy (2014) UBS: Solar + storage is cost effective already in Australia. Available at: http://reneweconomy.com.au/2014/ubs-solar-storage-is-cost-effective-already-in-australia-20949 (Accessed: 01 February 2016).

Reneweconomy (2015) Carbon crash, solar dawn: Deutsche Bank on why solar has already won. Available at: http://reneweconomy.com.au/2015/carbon-crash-solar-dawn-deutsche-bank-on-why-solar-has-already-won-51105 (Accessed: 01 February 2016).

Reneweconomy (2016) Adani puts Galilee coal mine on hold pending recovery in coal price. Available at: http://reneweconomy.com.au/2016/adani-puts-galilee-coal-mine-on-hold-pending-recovery-in-coal-price-67892 (Accessed: 10 February 2016).

Reuters (2015a) EDF says Flamanville reactor delayed to 2018, cost 10.5 bln. Available at: http://af.reuters.com/article/energyOilNews/idAFL5N1182YB20150903 (Accessed: 01 February 2016).

Rocky Mountain Institute (2016) How Much Does Storage Really Cost? Lazard Weighs In. Available at: http://blog.rmi.org/blog_2016_01_21_how_much_does_storage_really_cost_lazard_weighs_in (Accessed: 01 February 2016).

SI OCEAN (2013) Ocean Energy: Cost of Energy and Cost Reduction Opportunities [Online]. Available at: http://www.si-ocean.eu/en/upload/docs/WP3/CoE%20report%203_2%20final.pdf (Accessed: 01 February 2016).

Smart Energy Demand Coalition (no date) A Demand Response Action Plan For Europe – Regulatory requirements and market models [Online]. Available at: http://smartenergydemand.eu/wp-content/uploads/2013/06/SEDC-DR-FINAL-.pdf (Accessed: 01 February 2016).

Susanto, J. (2012) 'Limits of grid extension in the Lao PDR: a financial perspective', Journal of Humanitarian Engineering (Vol 1 No 1), pp. 27-38 [Online] Available at: www.ewb.org.au/jhe/index.php/jhe/article/download/5/4 (Accessed: 19 February 2016).

Stern, N. (2007) The Economics of Climate Change – The Stern Review [Online]. Available at: http://www.cambridge.org/us/academic/subjects/earth-and-environmental-science/climatology-

and-climate-change/economics-climate-change-stern-review?format=PB (Accessed: 01 February 2016).

The Climate Group (2016) The world's most influential companies are committing to 100% renewable power. Available at: http://www.theclimategroup.org/what-we-do/programs/re100/(Accessed: 01 February 2016).

Tritec Group (2014) Shortest Possible Time of Construction of a Solar Power Plant on Basel Trade Fair. Available at: http://www.tritec-energy.com/es/tritec/novedades-info-14.04.2014-01 (Accessed: 22 January 2016).

Tschakert, P. (2015) '1.5°C or 2°C: a conduit's view from the science-policy interface at COP20 in Lima, Peru', BioMed Central [Online]. Available at: http://climatechangeresponses.biomedcentral.com/articles/10.1186/s40665-015-0010-z (Accessed: 22 January 2016).

UNEP (2009) Ecofacts: Climate Change in Bangkok [Online]. Available at:http://www.unep.org/climatechange/adaptation/ScienceandAssessments/BangkokAssessmentReport/tabid/29574/Default.aspx (Accessed: 22 January 2016).

United Kingdom Hydrographic Office (2011) Admiralty Total Tide, United Kingdom.

United Nations Economic and Social Commission for Asia and the Pacific (UNESCAP), Asian and Pacific Centre for Transfer of Technology (APCTT) (2014), G.M. Pillai, Lao PDR National Sustainable Energy Strategy Report on Enabling Environment and Technology Innovation Ecosystem for Affordable Sustainable Energy Options. Available at: http://www.unescap.org/sites/default/files/Lao%20PDR%20National%20Sustainable%20Energy%20Strategy%20Report.PDF (Accessed: 17 February 2016).

United Nations (2016) Green Climate Fund. Available at: http://www.greenclimate.fund (Accessed: 01 February 2016).

United States Nuclear Regulatory Commission (2014a) Backgrounder on the Three Mile Island Accident. Available at: http://www.nrc.gov/reading-rm/doc-collections/fact-sheets/3mile-isle.html (Accessed: 22 January 2016).

United States Nuclear Regulatory Commission (2014b) Backgrounder on Chernobyl Nuclear Power Plant Accident. Available at: http://www.nrc.gov/reading-rm/doc-collections/fact-sheets/chernobyl-bg.html (Accessed: 22 January 2016).

United States Nuclear Regulatory Commission (2014c) Backgrounder on NRC Response to Lessons Learned from Fukushima. Available at: http://www.nrc.gov/reading-rm/doc-collections/fact-sheets/japan-events.html (Accessed: 22 January 2016).

UNU-INWEH (2015) Valuing Human Waste as an Energy Resource - A Research Brief Assessing the Global Wealth in Waste [Online]. Available at: http://inweh.unu.edu/wp-content/uploads/2016/01/Valuing-Human-Waste-an-as-Energy-Resource-Web.pdf (Accessed: 22 January 2016).

US Aid Mekong Adaptation and Resilience to Climate Change (2014) Lao PDR climate change

References

vulnerability profile [Online]. Available at: http://mekongarcc.net/sites/default/files/lao_pdr_eng_may2014-press-small.pdf (Accessed 18 February 2016).

US Department of Energy, National Energy Technology Laboratory (2010) Life Cycle Analysis: Supercritical Pulverized Coal (SCPC) Power Plant [Online]. Available at: https://www.netl.doe.gov/File%20Library/Research/Energy%20Analysis/Life%20Cycle%20Analysis/SCPC-LCA-Final-Report---9-30-10---Final---Rev-1.pdf (Accessed: 22 January 2016).

US Environmental Protection Agency (no date) [Online]. Available at: http://www.epa.gov/laws-regulations

US National Renewable Energy Laboratory (NREL, 2013). Sean Ong, Clinton Campbell, Paul Denholm, Robert Margolis, and Garvin Heath. Land Use Requirement for Solar Power Plants in the United-States. Available at: http://www.nrel.gov/docs/fy13osti/56290.pdf (Accessed: 12 February 2016).

US National Renewable Energy Laboratory (NREL, 2009). Paul Denholm, Maureen Hand, Maddalena Jackson, and Sean Ong. Land-Use Requirements of Modern Wind Power Plants in the United States. Available at: http://www.nrel.gov/docs/fy09osti/45834.pdf (Accessed: 12 February 2016).

Vientiane Times (2016a), Nam Theun 2 royalties fall with water levels. Available at: www. vientianetimes.org.la (Accessed: 19 February 2016).

Vientiane Times (2016b), Three provinces to become major power generator. Available at: www. vientianetimes.org.la (Accessed: 19 February 2016).

Yusuf, A.A. and Francisco, H.A. (2009) Climate Change Vulnerability Mapping for Southeast Asia. Economy and Environment Program for Southeast Asia (EEPSEA) [Online]. Available at: http://climatechange-asiapac.com/resource/greater-mekong-and-climate-change (Accessed: 22 January 2016).

World Nuclear News (2016), Russia and Laos plan nuclear cooperation. Available at: http://www.world-nuclear-news.org/NP-Russia-and-Laos-plan-nuclear-cooperation-1504164.html (Accessed: 16 April 2016).

WWF (2009) The Greater Mekong and Climate Change: Biodiversity, Ecosystem Services and Development at Risk [Online]. Available at: assets.panda.org/downloads/final_cc_reportlowres_2.pdf (Accessed: 22 January 2016).

WWF (2011) The Energy Report [Online]. Available at: wwf.panda.org/energyreport (Accessed: 22 January 2016).

Power Sector Vision 2050

100% Renewable 100% Sustainable 100% Possible



The world is making a transition from its current unsustainable power sector paradigm to a future powered by renewable energy. By making such a transition, we will be able to avoid the very worst impacts of badly planned power plants, polluting fossil fuel power plants and climate change



The Renewable Energy Solution:

Renewable energy prices have decreased dramatically, in particular for solar photovoltaic (PV) and wind. Biomass and geothermal power are already competitive today in many places. Battery technology is evolving quickly due to mobile phone and electric car technology. The aim of this study isto invigorate outdated power sector development plans that are often based on technologies from the 1950's or before. WWF has commissioned consultants Intelligent Energy Systems (IES) to develop a Power Sector Scenario until 2050 for Cambodia, Vietnam, Thailand, Lao PDR and Myanmar.



Why we are here

To stop the degradation of the planet's natural environment and to build a future in which humans live in harmony with nature.